

# AGENDA CITY OF CEDAR FALLS, IOWA COMMITTEE OF THE WHOLE MEETING MONDAY, JUNE 17, 2019 5:15 PM AT CITY HALL

- 1. Sustainability. (60 Minutes)
- Cash Management Report. (10 Minutes)
- 3. Bills & Payroll. (5 Minutes)

## **City of Cedar Falls**

2016 Inventory of Community and Government Operations Greenhouse Gas Emissions





Produced by the University of
Northern Iowa Conservation Corps
With Assistance from ICLEI –
Local Governments for Sustainability USA



# Credits and Acknowledgements

#### The City of Cedar Falls Staff

Tyler Griffin, Supervisor and Pretreatment Coordinator Brian Heath, Public Works/Parks Division Manager Mike Nyman, Water Reclamation Division Manager Jennifer Rodenbeck, Director of Finance & Business Operations Doyle Smith, Public Works Supervisor

#### **Community Partners**

Mark Hansen, Transportation Planner 3, Iowa Department of Transportation Brent Maitland, Power Plant Manager, University of Northern Iowa Ed Olthoff, Environmental Coordinator, Cedar Falls Utilities Peggy Trost, Administrative Assistant, Metropolitan Transit Authority United States Census Bureau

#### Funded by Roy J. Carver Charitable Trust Grant

#### **ICLEI-Local Governments for Sustainability USA**

This report was prepared by Nolan Sagan, Student Fellow with the University of Northern Iowa Conservation Corps, under the supervision of Eric Giddens, UNI Conservation Corps Coordinator. UNI Conservation Corps is a program of the Center for Energy and Environmental Education at the University of Northern Iowa.

The author would like to thank The City of Cedar Falls staff for providing much of the insight and local information necessary for the completion of this report.

## **Table of Contents**

Table of Contents	3
List of Tables and Figures	
Executive Summary	5
Climate Change Background	
Regional and Local Impacts	
Evidence of Human Caused Climate Change	
ICLEI Climate Mitigation Program	8
Sustainability and Climate Mitigation Activities in the City of Cedar Falls	9
Inventory Methodology	10
Understanding a Greenhouse Gas Emissions Inventory	
Quantifying Greenhouse Gas Emissions	14
Community Emissions Inventory Results	13
Community Profile	
Community-Wide Activities Frame	
Household Consumption Frame	
Community Emissions Forecast	18
Local Government Operations Emissions Inventory Results	19
Emissions by Sector	
Government Operations Emissions Forecast.	23
Conclusion	24

## **Tables and Figures**

#### **List of Figures**

ES 1	Community-wide Activity Greenhouse Gas Emissions
ES 2	City of Cedar Falls Government Operations Emission by Sector (MT CO2e)
1	Observed changes in global temperature, sea level and snow cover
2	ICLEI Climate Mitigation Milestones
3	Relationship of Community and Government Operations Inventories
4	Community-wide Source and Activity Emissions by Sector (MT CO2e)
5	<b>Detailed Community-wide Activity Emissions (%)</b>
6	<b>Detailed Community-wide Activity Emissions (MT CO2e)</b>
7	Household Consumption Emissions for an Average Household in the City of
	Cedar Falls
8	<b>Government Operations Emissions by Sector (MT CO2e)</b>

#### **List of Tables**

1	2016 Cedar Falls Community Indicators
2	Community-wide Activity GHG Emissions
3	<b>Total Household Consumption Emissions for The City of Cedar Falls</b>
4	Community Emissions Forecast Results
5	<b>Government Operations Emissions by Sector</b>
6	<b>Building and Facility Emissions by Scope and Emission Type</b>
7	<b>Local Government Vehicle Fleet Emissions by Fuel Type</b>
8	Public Lighting Emissions by Scope and Emissions Type
9	Wastewater Emissions by Scope and Emission Type
10	Employee Commute Emissions
11	Employee Commute Trips by Mode
12	Government Generated Solid Waste Emissions
13	<b>Local Government Emissions Forecast Results</b>

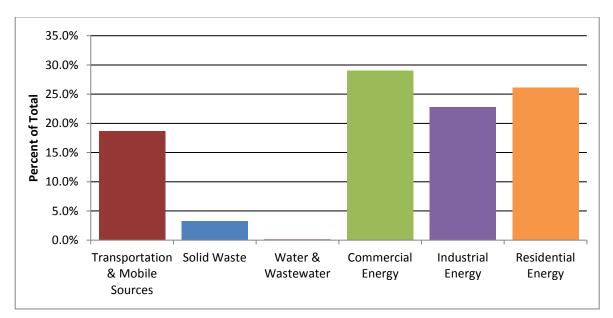
## **Executive Summary**

Greenhouse gas (GHG) emissions from human activity are catalyzing profound climate change, the consequences of which pose substantial risks to the future health, wellbeing, and prosperity of our community. The City of Cedar Falls has multiple opportunities to benefit by acting quickly to reduce community GHG emissions. These benefits include but are not limited to: reducing energy and transportation costs for residents and businesses, creating green jobs, improving health of residents, making your community a more attractive place to live and locate a business.

Completing a greenhouse gas emissions inventory is the first step in the process of climate action planning. This report provides estimates of greenhouse gas emissions resulting from activities in the community as a whole in 2016, as well as emissions specifically from The City of Cedar Falls government operations in 2016.

#### **Key Findings**

Figure ES 1: Community-wide Activity Greenhouse Gas Emissions



There are a variety of emissions sources and activities included in the community-wide inventory. Figure ES 1 shows Cedar Falls' community-wide emissions for the baseline calendar year of 2016. The largest contributor in this set is commercial energy with 29% of emissions. The next largest contributor is residential energy with 26% of emissions. Actions to reduce emissions in both of these sectors will be a key part of a climate action plan. Industrial energy, transportation & mobile sources, solid waste, and water & wastewater were responsible for the remainder of the community's emissions.

#### **Local Government Operations Emissions**

10%

0%

**Buildings &** 

**Facilities** 

**Public** 

Lighting

Vehicle Fleet Transit Fleet Employee

Figure ES 2: The City of Cedar Falls Government Operations Emission by Sector (MT CO2e)

Figure ES 2 shows local government operations emissions. The largest contributor in this set is the buildings and facilities sector with 65% of emissions. The next largest contributor is the vehicle fleet sector with 9% of emissions followed by employee commute and water & wastewater at 7%. Actions to reduce emissions in buildings and facilities will be a key part of a climate action plan. Solid waste, transit fleet, and public lighting were responsible for the remainder of local government operations emissions.

Commute

Solid Waste

Water &

Wastewater

The Inventory Results section of this report provides a detailed profile of emissions sources within Cedar Falls; information that is key to guiding local reduction efforts. These data will also provide a baseline against which the City will be able to compare future performance and demonstrate progress in reducing emissions.

## Climate Change Background

Naturally occurring gases dispersed in the atmosphere determine the Earth's climate by trapping solar radiation. This phenomenon is known as the greenhouse effect. Overwhelming evidence shows that human activities are increasing the concentration of greenhouse gases and changing the global climate. The most significant contributor is the burning of fossil fuels for transportation, electricity generation and other purposes, which introduces large amounts of carbon dioxide and other greenhouse gases into the atmosphere. Collectively, these gases intensify the natural greenhouse effect, causing global average surface and lower atmospheric temperatures to rise.

Many communities in the United States have taken responsibility for addressing climate change at the local level. Reducing fossil fuel use in the community can have many benefits in addition to reducing greenhouse gas emissions. More efficient use of energy decreases utility and transportation costs for residents and businesses. Retrofitting homes and businesses to be more efficient creates local jobs. In addition, money not spent on energy is more likely to be spent at a local businesses and contribute to the local economy. Reducing fossil fuel use improves air quality, and increasing opportunities for walking and bicycling improves residents' health.

#### **Regional and Local Impacts**

Regional impacts of climate change on the Midwest are expected to increase dramatically in the near future. These impacts include increases in extreme heat, heavy downpours, and extensive flooding that will have long-lasting impacts on the overall health of the population, infrastructure, agriculture, transportation, air and water quality throughout the Midwest. Although the growing season is expected to expand due to increased temperatures, extreme weather and heat have the potential to lead toward reduced yield or crop failure.

#### **Evidence of Human-Caused Climate Change**

There is overwhelming scientific consensus that the global climate is changing, and that human actions, primarily the burning of fossil fuels, are the main cause of those changes. The Intergovernmental Panel on Climate Change (IPCC) is the scientific body charged with bringing together the work of thousands of climate scientists. The IPCC's Fourth

Assessment Report states that "warming of the climate system is unequivocal." Furthermore, the report finds that "most of the observed increase in global average temperatures since the mid-20th century is very likely due the observed increase in anthropogenic GHG concentrations."

2014, 2015, and 2016 were the 3 hottest years on record globally, each warmer than the last. 11 of the 12 hottest years on record occur after 2003, with 1998 being the only year in the 20<sup>th</sup> century to make the list.<sup>2</sup> 1976 was the last year with a below average global temperature. The steady uptick in average temperatures is significant and expected to continue if action is not taken to greatly reduce greenhouse gas emissions.

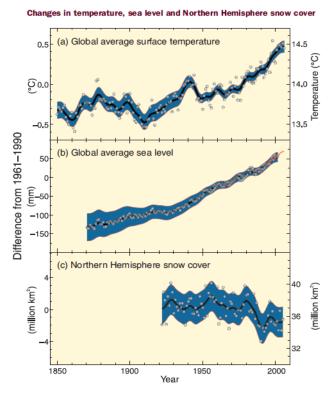


Figure 1: Observed changes in global temperature, sea level and snow cover

#### **ICLEI Climate Mitigation Program**

In response to the problem of climate change, many communities in the United States are taking responsibility for addressing emissions at the local level. Since many of the major sources of greenhouse gas emissions are directly or indirectly controlled through local policies, local governments have a strong role to play in reducing greenhouse gas emissions within their boundaries. Through proactive measures around land use patterns, transportation demand management, energy efficiency, green building, waste diversion, and more, local governments can dramatically reduce emissions in their communities. In addition, local governments are primarily responsible for the provision of emergency services and the mitigation of natural disaster impacts.

<sup>&</sup>lt;sup>1</sup> IPCC, 2007: Climate Change 2007: Synthesis Report. Contribution of Working Groups I, II and III to the Fourth Assessment Report of the Intergovernmental Panel on Climate Change [Core Writing Team, Pachauri, R.K and Reisinger, A. (eds.)]. IPCC, Geneva, Switzerland, 104 pp.

<sup>&</sup>lt;sup>2</sup> NOAA: State of the Climate 2012 Summary. http://www.ncdc.noaa.gov/sotc/

ICLEI provides a framework and methodology for local governments to identify and reduce greenhouse gas emissions, organized along Five Milestones, also shown in Figure 2:

- Conduct an inventory and forecast of local greenhouse gas emissions;
- **2.** Establish a greenhouse gas emissions reduction target;
- Develop a climate action plan for achieving the emissions reduction target;
- 4. Implement the climate action plan; and,
- **5.** Monitor and report on progress.

This report represents the completion of ICLEI's Climate Mitigation Milestone One and provides a foundation for future work to reduce greenhouse gas emissions in Cedar Falls.



**Figure 2: ICLEI Climate Mitigation Milestones** 

#### Sustainability & Climate Mitigation Activities in the City of Cedar Falls

Cedar Falls has already implemented programs that have or will lead to ancillary benefits in the form of energy conservation and greenhouse gas mitigation. The City's strategic plan states that by 2025, proven and emerging approaches to sustainability and environmental conservation are in practice throughout all sectors of Cedar Falls. Some specific goals are listed below:

- Implement state of the art recycling programs and recycling related education throughout Cedar Falls
  including the recycling of hazardous waste.
- Implement progressive water quality, conservation and energy planning strategies.
- Plant and maintain 300 trees annually in Cedar Falls neighborhoods and public spaces.
- Remain a national model of community Blue Zones sustainability, via long-term financial support and resident/business commitment and engagement.

## **Inventory Methodology**

#### **Understanding a Greenhouse Gas Emissions Inventory**

The first step toward achieving tangible greenhouse gas emission reductions requires identifying baseline emissions levels and sources and activities generating emissions in the community. This report presents emissions from both the Cedar Falls community as a whole, and from operations of the City of Cedar Falls government. The government

operations inventory is mostly a subset of the community inventory, as shown in Figure 3. For example, data on commercial energy use by the community includes energy consumed by municipal buildings, and community vehicle-miles-traveled estimates include miles driven by municipal fleet vehicles.

As local governments have continued to join the climate protection movement, the need for a standardized approach to quantify GHG emissions has proven essential. This inventory uses the approach and methods provided by the Community Greenhouse Gas Emissions Protocol (Community Protocol) and the Local Government Operations Protocol (LGO Protocol), both of which are described below.

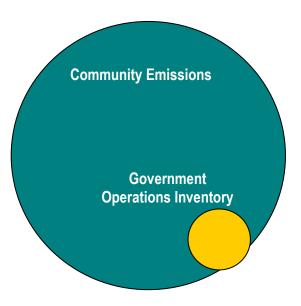


Figure 3: Relationship of Community and Government Operations Inventories

#### **Community Emissions Protocol**

The Community Protocol<sup>3</sup> was released by ICLEI in October 2012, and represents a national standard in guidance to help U.S. local governments develop effective community GHG emissions inventories. It establishes reporting requirements for all community GHG emissions inventories, provides detailed accounting guidance for quantifying GHG emissions associated with a range of emission sources and community activities, and provides a number of optional reporting frameworks to help local governments customize their community GHG emissions inventory reports based on their local goals and capacities.

<sup>&</sup>lt;sup>3</sup> http://www.icleiusa.org/tools/ghg-protocol/community-protocol

#### **Local Government Operations (LGO) Protocol**

In 2008, ICLEI, the California Air Resources Board (CARB), and the California Climate Action Registry (CCAR) released the LGO Protocol.<sup>4</sup> The LGO Protocol serves as the national standard for quantifying and reporting greenhouse emissions from local government operations. The purpose of the LGO Protocol is to provide the principles, approach, methodology, and procedures needed to develop a local government operations greenhouse gas emissions inventory.

#### **Quantifying Greenhouse Gas Emissions**

#### **Sources and Activities**

Communities contribute to greenhouse gas emissions in many ways. Two central categorizations of emissions are used in the community inventory: 1) GHG emissions that are produced by "sources" located within the community boundary, and 2) GHG emissions produced as a consequence of community "activities".

Source	Activity
Any physical process inside the jurisdictional boundary that releases GHG emissions into the atmosphere	The use of energy, materials, and/or services by members of the community that result in the creation of GHG emissions.

By reporting on both GHG emissions sources and activities, local governments can develop and promote a deeper understanding of GHG emissions associated with their communities. A purely source-based emissions inventory could be summed to estimate total emissions released within the community's jurisdictional boundary. In contrast, a purely activity-based emissions inventory could provide perspective on the efficiency of the community, even when the associated emissions occur outside the jurisdictional boundary. The division of emissions into sources and activities replaces the scopes framework that is used in government operations inventories, but that does not have a clear definition for application to community inventories.

#### **Emissions Scopes**

For the government operations inventory, emissions are categorized by scope, rather than into sources and activities. Using the scopes framework helps prevent double counting.

<sup>&</sup>lt;sup>4</sup> Local Government Operations Protocol. <a href="http://www.icleiusa.org/programs/climate/ghg-protocol/ghg-

There are three emissions scopes for government operations emissions:

- **Scope 1:** All direct emissions from a facility or piece of equipment operated by the local government. Examples include tailpipe emissions from a local government's vehicle fleet, and emissions from a furnace in a local government building.
- **Scope 2:** Indirect emissions associated with the consumption of purchased or acquired electricity, steam, heating, and cooling.
- Scope 3: All other indirect or embodied emissions not covered in Scope 2. Examples include contracted services, embodied emissions in good purchased by the local government, and emissions associated with disposal of government generated waste.

Scope 1 and Scope 2 emissions are the most essential components of a government operations greenhouse gas analysis as they are the most easily affected by local policy making.

#### **Base Year**

The inventory process requires the selection of a base year with which to compare current emissions. The City of Cedar Falls' community and government operations greenhouse gas emissions inventories utilize 2016 as the base year.

#### **Quantification Methods**

Greenhouse gas emissions can be quantified in two ways:

- Measurement-based methodologies refer to the direct measurement of greenhouse gas emissions (from a monitoring system) emitted from a flue of a power plant, wastewater treatment plant, landfill, or industrial facility.
- Calculation-based methodologies calculate emissions using activity data and emission factors. To calculate emissions accordingly, the basic equation below is used: *Activity Data x Emission Factor = Emissions*

Most emissions sources in this inventory are quantified using calculation based methodologies. Activity data refer to the relevant measurement of energy use or other greenhouse gas-generating processes such as fuel consumption by fuel type, metered annual electricity consumption, and annual vehicle miles traveled. Please contact the UNI Center for Energy and Environmental Education for a detailed listing of the activity data used in composing this inventory.

Known emission factors are used to convert energy usage or other activity data into associated quantities of emissions. Emissions factors are usually expressed in terms of emissions per unit of activity data (e.g. lbs CO<sub>2</sub>/kWh of electricity). For this inventory, calculations were made using the ICLEI ClearPath tool, the leading online software platform for completing GHG inventories.

# **Community Emissions Inventory Results**

Following the U.S. Community Protocol for Accounting and Reporting of Greenhouse Gas Emissions, this report looks at Cedar Falls' emissions through the Community-Wide Activities frame.

#### **Community Profile**

To put emissions inventory data in context, basic information about the community such as population, number of households, number of business establishments, and commercial workforce size is needed. This information is provided in Table 1.

**Table 1: 2016 Cedar Falls Community Indicators** 

Population	41,390
Households	14,566
Number of Business Establishments	2,935
Commercial Workforce Size	22,309

#### **Community-Wide Activities Frame**

The community-wide activities frame includes emissions that result from use of energy, materials, and services by all members of the community. The City of Cedar Falls may have significant influence over some of these emissions but little influence over others. Note that these emissions may be occurring within or outside of the community boundary. This frame includes the following five Basic Emissions Generating Activities:

- Use of electricity by the community
- Use of fuel in residential, commercial, and industrial stationary combustion equipment
- On-road passenger and freight motor vehicle travel
- Use of energy in potable water and wastewater treatment and distribution
- Generation of solid waste by the community

When used for comparison across communities, this framework is helpful in illustrating relative urban efficiencies. Table 2 summarizes emissions from community-wide sources and activities. Figure 4 shows emissions in each sector that come from sources, activities, or both.

**Table 2: Community-Wide GHG Emissions** 

Source or Activity	Activity Data Quantity and Unit Emissions Factor		Emissions (MT CO2e)
Residential Use of Electricity	170,409,834 kWh	0.701 kg CO2e / kWh	119,431.82
Commercial Use of Electricity	241,722,645 kWh	0.701 kg CO2e / kWh	135,968.25
Industrial Use of Electricity	76,974,440 kWh	0.701 kg CO2e / kWh	53,947.57
Residential Stationary Fuel Combustion*	828,109 MMBtu	53.156 kg CO2e / MMBtu	44,018.98
Commercial Stationary Fuel Combustion*	859,116 MMBtu	53.156 kg CO2e / MMBtu	45,667.17
Industrial Stationary Fuel Combustion*, **	198,194 MMBtu	53.156 kg CO2e / MMBtu	18,354.51
On-road Vehicle Travel	240,815,000 Vehicle Miles	0.484 kg CO2e / mile	116,579.85
Wastewater Treatment	2,453 Million Gallons	0.537 g CO2e / gal	1,317.71
Generation, Collection, and Transportation of Solid Waste	12,935.34 tons	1581.59 kg CO2e / ton	20,458.40
University of Northern Iowa Cogeneration Plant***	719,558 MMBtu 97.32 kg CO2e / MMBtu		70,028.34
Total Con	625,772.60		

<sup>\*</sup>Combustion of natural gas only

The City of Cedar Falls will focus on these emissions sources and activities in developing a climate action plan. Total emissions of 625,772.60 metric tons CO2e will be the baseline for setting an emissions reduction target and measuring future emissions reductions against. Figure 4 shows emissions by sector and it also includes a distinction between sources and activities. As previously defined, source emissions are any physical process that occurs in-boundary that releases GHG emissions into the atmosphere. Activity emissions are the use of energy, materials, and/or services by members of the community that result in the creation of GHG emissions. The fundamental difference between the two is the actual location in which the GHG's are released. Some emissions, like transportation, are considered both an activity and a source because travel by members of the community often involves crossing the community boundary with a portion of travel occurring outside the community. Source emissions for electricity are only present in the industrial energy sector because of the fuel consumed at UNI's cogeneration plant and CFU's Streeter Station, both of which are located within Cedar Falls.

<sup>\*\*</sup>Includes natural gas combusted in UNI Cogeneration Plant and CFU's Streeter Station Power Plant

<sup>\*\*\*</sup>Fuels include bituminous coal, petroleum coke, and distillate fuel oil no. 2

Figure 4: Community-wide Source and Activity Emissions by Sector (MT CO2e)

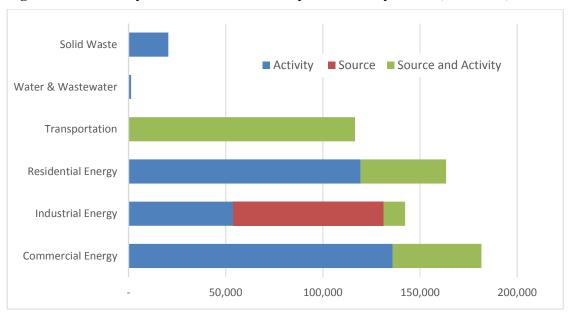
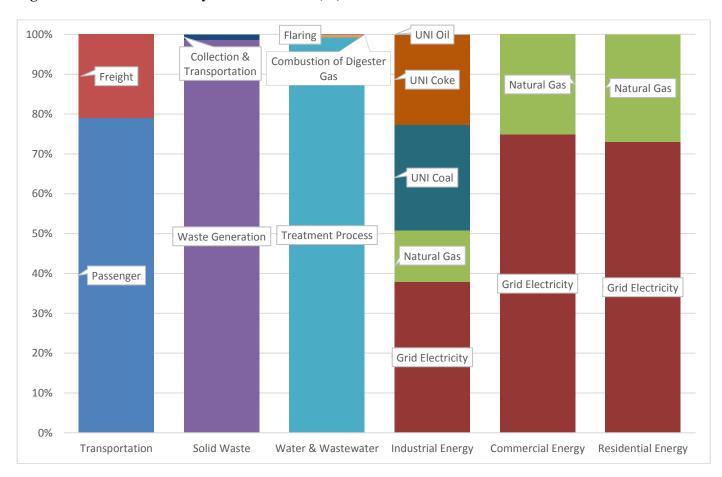


Figure 5 shows a more detailed breakdown of emissions, with the relative contributions within each sector identified. Figure 6 shows total emissions from each sector of the Cedar Falls Community GHG Emissions Inventory.

Figure 5: Detailed Community-Wide Emissions (%)



200,000 180,000 160,000 Natural Gas UNI Oil Natural Gas 140,000 **UNI Coke** 120,000 Freight 100,000 **UNI** Coal 80.000 **Grid Electricity** Natural Gas 60,000 **Grid Electricity Treatment Process** Passenger Collection & 40,000 Transportation Flaring **Grid Electricity** 20.000 Combustion of Digester Gas Waste Generatio 0 Transportation Water & Industrial Energy Commercial Energy Residential Energy Solid Waste Wastewater

Figure 6: Detailed Community-Wide Emissions (MT CO2e)

Commercial Energy is the largest contributor to emissions in this community-wide inventory. This will be an important activity to focus efforts on in developing a climate action plan. Residential Energy, Industrial Energy, and Transportation also account for a large part of total emissions, and will also be important to address.

#### **Household Consumption Frame**

The other frame through which The City of Cedar Falls has chosen to look at emissions is that of household consumption. The household consumption frame helps to illustrate the full, life cycle impacts of residents' activities. Household consumption includes lifecycle emissions associated with household electricity use, household natural gas use, household personal vehicle transportation, household use of water and wastewater services, household production of garbage, and household use of materials and services. Many of these emissions overlap with those looked at through the community-wide activities frame. But the household consumption frame also includes emissions that are not included in the other frame, in particular emissions from goods and services that are produced outside the community.

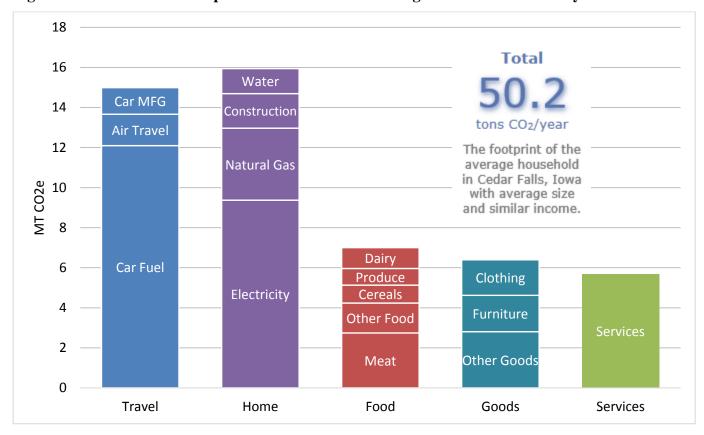
Consumption-based emissions for communities in the U.S. are often – but not always – higher than in-boundary emissions. For example, San Francisco's consumption-based emissions are roughly four times larger than the

emissions in its "conventional" inventory. Consumption based emissions are also larger than geographic emissions for the nation as a whole, although communities with small residential populations, limited government presence, and large industrial or tourism activities (businesses serving non-resident customers) would find their consumption-based emissions to be relatively small. But regardless of whether consumption based emissions are larger or smaller, some of the emissions are *different*, and they represent additional ways in which the community contributes to climate change and by extension, additional opportunities for the community to reduce its contribution to climate change. Table 3 shows total household consumption emissions for all of Cedar Falls, while Figure 7 shows household consumption emissions for an average household in Cedar Falls.

Table 3: Total Household Consumption Emissions for the City of Cedar Falls

	Average Emissions Per Household (MT CO2e)	Number of Households	Total Household Consumption Emissions (MT CO2e)
Grid Electricity	8.20	14,566	119,431.82
Natural Gas	3.02	14,566	44,018.98
Total Household Emissions			163,450.80

Figure 7: Household Consumption Emissions for an Average Household in the City of Cedar Falls



Looking at the household emissions frame shows that household energy use and travel are the largest contributors to emissions, accounting for over 60% of total household emissions. A range of actions can help to reduce the

18

emissions, including materials management, reduction of wasted food, and sustainable purchasing practices by governments, businesses, and households. The City of Cedar Falls may want to look at educational efforts in some of these areas as part of its climate action plan.

Consumption emissions for an average household were obtained from the calculator at <a href="http://coolclimate.berkeley.edu">http://coolclimate.berkeley.edu</a>. Residents who want to learn more about consumption-based emissions from their own household can use the calculator to obtain emissions based on their personal energy use, transportation and purchasing.

#### **Community Emissions Forecast**

To illustrate the potential emissions growth based on projected trends in population growth and carbon intensity in the electricity grid from the baseline year of 2016 going forward, the City of Cedar Falls conducted an emissions forecast for the year 2030. The forecast is applied to community-wide activity emissions.

Under a business-as-usual scenario, the City of Cedar Falls' emissions will grow by approximately 2.4% by the year 2030, from 625,743 to 640,837 metric tons CO2e. Table 4 below shows the results of the forecast. The decrease in emissions from residential, commercial, and industrial energy use and use of energy in water and wastewater treatment can be attributed to the decarbonizing trend in grid electricity emissions. These emissions are projected to decrease because the amount of electricity generated by renewable resources is increasing and the amount generated by fossil fuels is decreasing. Rate of change of carbon intensity factors (lb CO2e/MWh) was estimated from recent historical rates of change in carbon intensity factors for the Midwest Reliability Organization (West) territory that were obtained from the EPA's Emissions and Generating Resource Integrated Database (eGRID).

**Table 4: Community Emissions Forecast Results** 

Sector	2016 Emissions	2030 Emissions	Percent Change from 2016 to 2030
Residential Energy	163,451	155,893	-4.6%
Commercial Energy	181,635	171,848	-5.4%
Industrial Energy	142,330	138,473	-2.7%
Transportation & Mobile	·		
Sources	116,580	147,610	+26.6%
Use of Energy in Water and			
Wastewater Treatment	1,318	1,109	-15.9%
Solid Waste	20,458	25,904	+26.6%
TOTAL	625,773	640,837	+2.4%

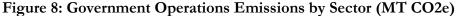
# **Local Government Operations Emissions Inventory Results**

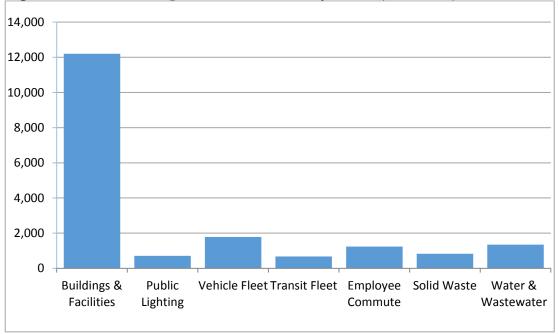
#### **Emissions by Sector**

For developing emissions reduction policies it is often most useful to look at emissions broken down by sector, as each sector will have a particular set of strategies to reduce emissions. Table 5 and Figure 8 show the City of Cedar Falls' government operations emissions broken down by sector, while the remainder of this section breaks down these emissions in further detail within each sectors.

**Table 5: Government Operations Emissions by Sector** 

Sector	metric tons CO2e	Percent of Total
Buildings and Facilities	12,200	64.9%
Vehicle Fleet	1,781	9.5%
Water and Wastewater	1,351	7.2%
Employee Commute	1,240	6.6%
Government-Generated Solid Waste	826	4.4%
Public Lighting	712	3.8%
Public Transit	674	3.6%
Total	18,784	





#### **Buildings & Facilities**

Buildings and facilities were the largest sector of government operations emissions. Table 6 shows building emissions by scope and emissions type.

Table 6: Building and Facility Emissions by Scope and Emission Type

BUILDINGS & OTHER FACILITIES					
Scope	<b>Emission Type</b>	Greenhouse Gas	s Emissions (metri	ic tons)	
SCOPE 1		CO2e	CO2e per Square Foot	CO2e per Occupant	
	Stationary Combustion	2,768.68	0.0092	9.0480	
SCOPE 2		CO2e	CO2e per Square Foot	CO2e per Occupant	
	Purchased Electricity	9178.59	0.0306	29.9954	
	Grid T&D Losses*	253.33	-	-	
SCOPE 3	No scope 3 emiss	sions associated wi	th Buildings and F	acilities	
INDICATORS	Square Footage	300,000 square feet			
	Number of Employees	306 employees			

<sup>\*</sup>Grid transmission and distribution losses are associated with lost electricity from transportation and account for a grid loss factor of 2.76%

#### **Vehicle Fleet**

After buildings, vehicles were the next largest source of government operations emissions. Table 7 shows vehicle emissions and fuel consumption by fuel type. The City of Cedar Falls consumed 185,091 gallons of vehicle fuel in 2016.

Table 7: Local Government Vehicle Fleet Emissions by Fuel Type

Fuel Type	Boundary	Consumption (gal)	Emissions (CO2e)	
Gasoline	On-Road	78,799	691.85	
Diesel	On-Road	57,234	584.36	
	Off-Road	49,058	505.43	
Totals		185,091	1,781.64	

#### **Public Lighting**

Like most local governments, The City of Cedar Falls operates a range of public lighting including traffic signals, street lighting, holiday lighting, and park lights. Table 8 shows public lighting emissions by scope and emission type. New technologies, in particular Light Emitting Diodes or LEDs, create an opportunity to significantly reduce energy use by all types of public lighting, while also reducing emissions.

**Table 8: Public Lighting Emissions by Scope and Emissions Type** 

Emission Type	Emissions Scope	Number of Streetlights	Electricity Use (kWh)	MT CO2e per Streetlight	MT CO2e
Streetlight Grid Electricity	Scope 2	3,178	1,232,213	0.2181	693.12
Streetlight T&D Losses	Scope 2				19.13
Totals					712.25

#### **Waste Water Treatment**

Wastewater collection and treatment is an essential public service provided by the City of Cedar Falls. Every day, an average of 6.7 million gallons were treated by the Cedar Falls Water Reclamation Facility in 2016. Wastewater treatment processes require a significant amount of energy. In addition, as wastewater is collected, treated, and discharged, chemical processes in aerobic and anaerobic conditions lead to the creation and emission of digester gas in the form of methane and nitrous oxide. Some digester gas is utilized in heat exchangers to provide heat to the operators building during the heating season. Excess gas is flared, a process where the gas is burned off in the waste gas burner and is released into the atmosphere as carbon dioxide and water vapor. Table 9 shows wastewater collection and treatment emissions by scope and emissions type.

Table 9: Wastewater Emissions by Scope and Emission Type

Table 9: Wastewater Emissions by Scope and Emission Type							
WASTEWATER TREATMENT FACILITIES							
Scope Emis	sion Type	Greenhouse Gas Emissions (metric tons)					
SCOPE 1		Fuel Use (MMBtu)	Gas Produc (Ft <sup>3</sup> per D		Biogenic CO2	MT CO2e	
Stationary Combustion of Natural Gas		1,453.59	-		-	77.27	
Stationary Combustion of Digester Gas		5,243.73	21,485.4	12	273.04	1.38	
Flaring of Digester Gas		2,266.47	9,286.53	3	-	8.67	
	Total	8,963.79	30,771.9	95	273.04	87.32	
SCOPE 2		Electricity Use (kWh)	Grid Loss Factor		CO2e per on Gallons	MT CO2e	
	Purchased Electricity	2,187,331	-	(	0.5016	1,230.37	
	Grid T&D Losses	-	2.76%		-	33.96	
T	otal Indirect Emissions					1,264.33	
	'						
SCOPE 3	OPE 3 No scope 3 emissions associated with Water & Wastewater						
INDICATORS	Million Gallons of Wastewater Treated	2,453					
	Total Digester Gas Produced (Ft <sup>3</sup> )	11,231,761					

#### **Employee Commute**

Employee commute emissions are not under direct operational control of The City of Cedar Falls, but The City of Cedar Falls has a variety of tools available to influence them. Total employee commute emissions are 1,240.08 metric tons CO2e, as shown in Table 10.

**Table 10: Employee Commute Emissions** 

EMPLOYEE COMMUTE					
Scope	<b>Emission Type</b>	Greenhouse Gas Er	nissions		
SCOPE 3		Fuel Use (Gal)	Percent of Total	MT CO2e	
	Gasoline Commute	134,293.43	95.5%	1,184.23	
	Diesel Commute	5,465.63	4.5%	55.86	
	Total	139,759.06	100%	1,240.08	
INDICATORS	Vehicle Miles Traveled	2,760,141			
	Number of Employees	496			

The City of Cedar Falls can influence employee commute emissions primarily by promoting alternative commute modes such as public transit and carpooling, and by offering options such as compressed workweeks and telecommuting that reduce the number of trips employees must make. Table 11 shows the current breakdown of employee trips to work by mode.

**Table 11: Employee Commute Trips by Mode** 

Commute Mode	Share of Trips
Single-passenger vehicle	96.5%
Carpool/vanpool	1.5%
Public Transit	0.0%
Bicycle	1.0%
Walk	1.0%

#### **Government-Generated Solid Waste**

Many local government operations generate solid waste, much of which is eventually sent to a landfill. Typical sources of waste in local government operations include paper and food waste from offices and facilities, construction waste from public works, and plant debris from parks departments. Emissions from this waste will occur over time as the waste breaks down in the landfill. Emissions are shown in Table 12, and attribute all future emissions from generated waste to the year in which that waste was sent to the landfill.

**Table 12: Government Generated Solid Waste Emissions** 

Scope	Emission Type	Greenhouse Gas Emissions (metric tons)			
SCOPE 3		Waste Generated (tons)	Methane (MT)	MT CO2e	
	Government Generated Waste	729.12	39.37	826.82	

#### **Local Government Operations Emissions Forecast**

To illustrate the potential emissions growth based on projected population growth of 1.7% annually from the baseline year going forward, the City of Cedar Falls conducted an emissions forecast for the year 2030. Under a business-as-usual scenario, Cedar Falls' local government emissions will grow by approximately 0.4 percent by the year 2030, from 18,114 to 18,187 metric tons CO2e (Table 13). The overall growth is small because of the decarbonizing trend in the regional electricity grid. About 30% of Iowa's electricity comes from wind energy and this number is growing.

**Table 13: Local Government Emissions Forecast Results** 

Sector	2016 Emissions	2030 Emissions	Percent Change from 2016 to 2030
Buildings & Facilities	12,201	11,524	-5.5%
Public Lighting	712	605	-15.0%
Vehicle Fleet	1,782	2,256	+26.6%
Employee Commute	1,240	1,570	+26.6%
Waste Generation	827	1,047	+26.6%
Water & Wastewater	1,352	1,185	-12.4%
TOTAL	18,114	18,187	+0.4%

### **Conclusion**

This inventory marks completion of Milestone One of the Five Milestones for Climate Mitigation. The next steps are to set an emissions reduction target, and to develop a climate action plan that identifies specific quantified strategies that can cumulatively meet that target. In addition, The City of Cedar Falls should continue to track key energy use and emissions indicators on an on-going basis. ICLEI recommends completing a re-inventory at least every five years to measure emissions reduction progress.

Emissions reduction strategies to consider for the climate action plan include energy efficiency, renewable energy, vehicle fuel efficiency, alternative transportation, vehicle trip reduction, land use and transit planning, and waste reduction among others. Through these efforts and others the City of Cedar Falls can achieve additional benefits beyond reducing emissions, including saving money and improving economic vitality and its quality of life.

# Cedar Falls Greenhouse Gas Emissions Inventory

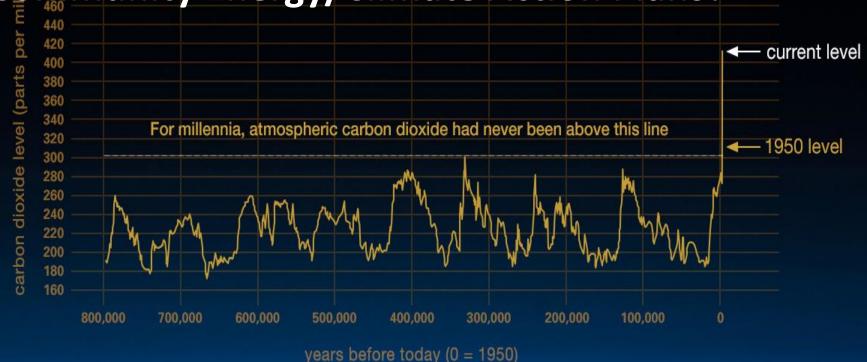
Eric Giddens, CEEE Energy Education & Outreach Coordinator







# Why do we need GHG Emissions Inventories & Community Energy/Climate Action Plans?



- Climate change is caused by GHG emissions...we need to reduce emissions.
- Community energy/climate action plans are composed of emissions reduction strategies over which the local government has control.

## Key ingredients in our program

- International Council for Local Environmental Initiatives (ICLEI) Regional Affiliate Membership
  - ClearPath: <a href="http://icleiusa.org/clearpath/">http://icleiusa.org/clearpath/</a>
- UNI Conservation Corps
  - Student Fellowships & Internships
  - Class Projects



### **Community Energy/Climate Action Planning Process**

- Develop GHG Emissions Inventory (Government, Community, or both)
  - Collect data. Need a point person in the local government.
- "Business-as-usual" Forecast
- Planning
  - Set a reduction goal. U.S. commitments in the Paris Climate Accord were:
    - 26%-28% below 2005 by 2025
    - 80% below 2005 by 2050
  - What reduction strategies will the community pursue?
- Monitoring Long term engagement.



### **Greenhouse Gas Emissions Inventories**

- Community-wide Inventory
  - Residential Energy, Commercial Energy, Industrial Energy, Transportation, Water & Wastewater, and Solid Waste

- Government Operations Inventory
  - Buildings & Facilities, Street Lights & Traffic Signals, Vehicle Fleet, Transit Fleet, Employee Commute, Electric Power Production, Solid Waste Facilities, Water & Wastewater Treatment Facilities



### **Cedar Falls 2016 Community GHG Emissions Inventory**

Source or Activity	Activity Data (Quantity and Unit)	Emissions Factor	Emissions (MT CO2e)
Residential Use of Electricity	170,409,834 kWh	0.701 kg CO2e / kWh	119,432
Commercial Use of Electricity	241,722,645 kWh	0.701 kg CO2e / kWh	135,968
Industrial Use of Electricity	76,974,440 kWh	0.701 kg CO2e / kWh	53,948
Residential Stationary Fuel Combustion*	828,109 MMBtu	53.156 kg CO2e / MMBtu	44,019
Commercial Stationary Fuel Combustion*	859,116 MMBtu	53.156 kg CO2e / MMBtu	45,667
Industrial Stationary Fuel Combustion*, **	198,194 MMBtu	53.156 kg CO2e / MMBtu	18,355
On-road Vehicle Travel	240,815,000 Vehicle Miles	0.484 kg CO2e / mile	116,580
Wastewater Treatment	2,453 Million Gallons	0.537 g CO2e / gal	1,318
Generation, Collection, and Transportation of Solid Waste	12,935.34 tons	1581.59 kg CO2e / ton	20,458
University of Northern Iowa Cogeneration Plant***	719,558 MMBtu	97.32 kg CO2e / MMBtu	70,028
	625,773		

<sup>\*</sup>Combustion of natural gas only

<sup>\*\*</sup>Includes natural gas combusted in UNI Cogeneration Plant and CFU's Streeter Station Power Plant

<sup>\*\*\*</sup>Fuels include bituminous coal, petroleum coke, and distillate fuel oil no. 2

### **Cedar Falls GHG Emissions Forecast**

Sector	2016 Emissions	2030 Emissions	Percent Change from 2016 to 2030
Residential Energy	163,451	155,893	-4.6%
Commercial Energy	181,635	171,848	-5.4%
Industrial Energy	142,330	138,473	-2.7%
Transportation & Mobile Sources	116,580	147,610	+26.6%
Use of Energy in Water and Wastewater Treatment	1,318	1,109	-15.9%
Solid Waste	20,458	25,904	+26.6%
TOTAL	625,773	640,837	+2.4%









### **Next Step:**

Convene a task force to make recommendations.

### **Questions?**

Contact:

Eric Giddens

UNI Center for Energy & Environmental Education (319) 273-7499

eric.giddens@uni.edu





#### **DEPARTMENT OF FINANCE & BUSINESS OPERATIONS**

CITY OF CEDAR FALLS, IOWA 220 CLAY STREET CEDAR FALLS, IOWA 50613 319-273-8600 FAX 319-268-5126

#### INTEROFFICE MEMORANDUM

TO: Mayor Brown and City Council Members


FROM: Lisa Roeding, Controller/City Treasurer

**DATE:** June 10, 2019

SUBJECT: FY2020 Cash Management Report

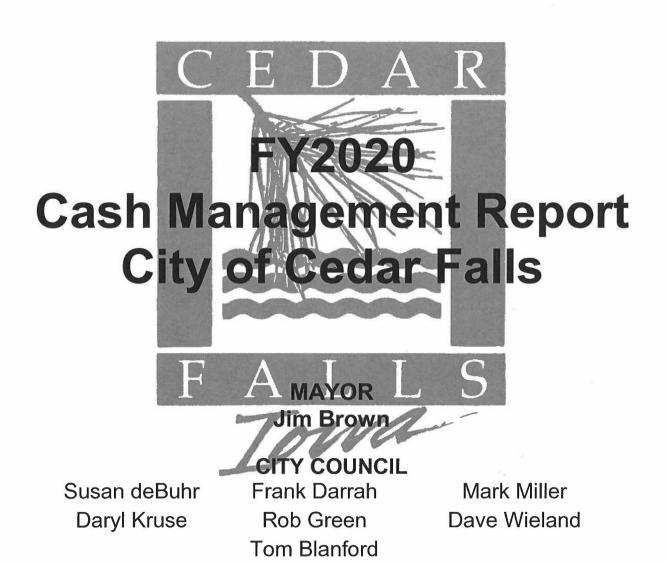
Attached is the FY2020 Cash Management Report. The report summarizes projected balances for the major funds for FY2020; lists capital expenditures, including vehicle replacements scheduled for FY2020; and outlines the investments to be made in June. The report is used to guide the amount and term of the investments of cash reserves for FY2020.

If you have any questions about the report, please feel free to contact me.



City of Cedar Falls, Iowa

# FY2020 Cash Management Report



Prepared by Finance and Business Operations

### TABLE OF CONTENTS

Letter of Introduction	1
Projected Balances FY20	5
Projected Cashflow	
General Fund Balance	8
General Fund Balance Street Construction Fund Balance	10
Debt Service Fund	12
Refuse Fund Balance	14
Sewer Rental Fund Balance	16
Storm Water Fund Balance	18
Cable IV Fund Balance	20
Parking Fund Balance	22
Vehicle Maintenance Balance	24
Investments	27
Status FY19 and Projected Earnings	28
Status May 1, 2019	29
To Be Made June, 2019	30
FY19 Cash Management Status	31
Total Balance	32
General Fund Balance	33
Street Construction Fund Balance	34
Debt Service Fund Balance	35
Refuse Fund Balance	36
Sewer Rental Fund Balance	3/
Storm Water Fund Balance	38
Cable IV Fund Balance	39
Parking Fund Balance	40
Vehicle Maintenance Balance	
Local Option Sales Tax Projection	43
Excess Pension Funds & Hospital Fund	45
FY20 Projected Expenditures	49
Projected Capital Expenditures	50
General Fund	55
Street Construction I and	
Debt Service Fund	31
Refuse Fund	58
Sewer Rental Fund	59
Storm Water Fund	60
Cable TV Fund	61
Parking Fund	62
Vehicle Maintenance Fund	63
Vehicle Replacement Program	
Vehicle Replacement Schedule	66

### **DEPARTMENT OF FINANCE & BUSINESS OPERATIONS**



CITY OF CEDAR FALLS, IOWA 220 CLAY STREET CEDAR FALLS, IOWA 50613 319-273-8600 FAX 319-268-5126

June 7, 2019

Honorable Mayor and City Council Cedar Falls, IA 50613

Dear Mayor & Council:

The Department of Finance & Business Operations is pleased to present to the Mayor and City Council the FY20 Cash Management Report. The City's Cash Management Program is in its thirty-first year, and has been successful in maximizing interest earnings even in the times of fluctuating rates. The program is submitted to the City Council for its review in June of each year. We purposely delay submission of the plan until late in the fiscal year to have available the most current expenditure and revenue data. The program generated interest income of \$944,505 in FY17, \$1,617,188 in FY18 and we are projecting \$2,783,141 in FY19.

Interest rates have steadily increased over the past three fiscal years, FY17, FY18 and FY19. We currently have three liquid money market accounts. We earn .40% at Lincoln Savings Bank money market, .15% at the Wells Fargo money market and there is a tiered rate of 1.15% - 2.65% at Collins Community Credit Union money market. We earn 2.69% on our checking account balance at Farmers State Bank. The balance in our checking account and money market accounts are \$17,036,867. The weighted average rate of return on the City's CD's has increased to 2.77% for FY19 compared to 1.88% for FY18 (1.08% for FY17). The City continues to watch interest rates closely and try to maximum interest as best that we can in the current market situation.

Investments made over the years have had maturity dates of no more than one year in the future to avoid locking in low rates for long periods of time. We recommend that this practice continue in FY20. In addition, we recommend that the current investment strategy of having a portion of investments come due each month and distributing funds to various institutions continues. This provides flexibility for cash flow and principal protection, but also provides a "laddering" approach to investments to ride the highs and lows of interest rates. Short-term excess funds are pooled with our interest bearing checking account and money market accounts. This has generated an additional \$130,189 in interest income through April for FY19.

Cash management is an all-encompassing program that addresses the following policy areas:

### I. <u>Investments</u>

When making investment decisions, projected cash balances, expected revenues and expenditures and projected interest rates are all utilized. On June 30, 2019, the Department will invest \$20,000,000. This figure does not include the \$57,000,000 that is currently invested in certificates of deposit that mature subsequent to June 30, 2019. These investments added to the amount to be reinvested at the beginning of the fiscal year will total \$77,000,000 for FY20. The City Council's current investment policy allows idle cash to be invested in any financial institution that insures the safety of the investment while maximizing interest earnings.

Also in the past, most of the investments matured at the end of the fiscal year. Current practice staggers the maturity dates throughout the year. This allows funds approximately equal to one month's expenses to be readily available. It also provides the opportunity to take advantage of interest rates throughout the year versus the rates at one point in time at the end of the fiscal year.

Attached are graphs and charts depicting projected FY20 fund balances (p. 6-25), and investments (p. 30), FY19 securities (p. 29), interest earnings (p. 27-28) and FY19 actual fund balances compared to projected (p. 32-41).

### II. Operating Reserves

To keep property and casualty premiums from escalating beyond control, the City maintains a self-insured retention fund in its workers compensation, general liability, auto liability, long-term disability insurance programs, severance, health insurance, and payroll funds.

For the past thirty-one years the City has been accumulating operating reserves for these programs, and the reserves currently stand at over \$10,586,255. However, these reserves will need to be closely monitored due to the volatile nature of health insurance costs.

### III. Bond Sales

The City currently has an Aa1 rating on our General Obligation Debt and an Aa2 rating on our Sewer Revenue Debt.

In the past we have funded large sewer capital improvement projects with general obligation bonds, revenue bond or the State Revolving Fund, however it makes more economical sense for the City to loan itself the money. This especially made sense when we were in the economy of extremely low interest rates and more importantly that we were in an economy where we are not able to invest our reserve funds due to the lack of interest by local financial institutions. In 2012, we were able to loan the Sewer Fund money for the Disinfection Project, since it is an enterprise fund and the loan repayment will be made by user fees. The project is being cash flowed by the Capital Projects Fund and the Health Trust Fund. In the current economy of higher interest rates or investments and lower rates on long-term borrowing, we are currently using bonding again for sewer projects. In May 2012, the formal loan documents were approved by City Council. The interest rate for this loan is at 2.80%, a fair rate

compared to the market. This loan has also been setup as "callable", similar to other Capital Loan Notes.

In calendar year 2020 the City will sell general obligation debt to finance various projects on the Capital Improvement Plan (CIP). These projects relate to sewer projects, stormwater projects and park improvements. The City continues to coordinate the sale of bonds with Cedar Falls Utilities and their financing needs.

### IV. Local Option Sales Tax

Attached is a schedule of total revenues and expenditures (p. 43) under the street repair program. The City has received \$103,227,414 in local option sales tax revenues since its inception. In addition, the fund completely cash flows itself.

### V. Excess Pension Funds

Attached is a schedule of investments in the excess pension fund and annual earnings on those investments (p. 45). Maturity dates for the excess pension investments vary from 2019 to 2020. Even though interest rates on these securities are still relatively high, the City's contribution to the police and fire retirement system has been subsidized by property taxes for the past twenty-three years. Property taxes in the amount of \$1,497,800 will be levied in FY20 to subsidize the projected FY20 interest income to cover the increasing costs in retirement wages.

### VI. Hospital

On December 30, 1996, the City sold fixed assets totaling \$2,330,000 in the transfer of Sartori Hospital to Covenant Health Systems. Since that date, the City also has received approximately \$6 million for the sale of inventory, the closing of cash accounts, and the collection of accounts receivable which were all part of Sartori's assets as of December 30, 1996. These proceeds are held in a separate fund in the City's financial records. The fund has grown to over \$17 million. Currently, the City has cash totaling \$8,000,000, which is restricted in a separate fund on the City's financial records. In FY19 these restricted assets will generate approximately \$150,600 in interest income. This fund has loaned the Sewer Fund money to finance large projects as described above. This has allowed this fund to earn a fair interest rate and allowed the Sewer Fund to have lower interest costs.

### VII. Capital Expenditures

The Cash Management Program was founded on the premise that strict spending controls are adhered to by all departments. City revenue receipts have numerous peaks and valleys associated with the funds that are on hand at any one time during the fiscal year. A concerted effort is made to limit major capital expenditures to those months when revenues are high. Typically, these months are October/November and May/June. The Department Directors are involved in this scheduling process and are fully aware that purchases must be timed with full adherence to the schedule unless there is an unforeseen emergency. Attached is the schedule of Capital expenditures and graphs of projected revenues and expenditures for FY20 (p. 50-63).

### VIII. Vehicle Maintenance

The Vehicle Replacement Program is in its twenty-ninth year. Departments have been able to extend replacement by stretching the useful life of vehicles longer than projected rather than budget replacement on the assumption the vehicle will fail.

The list of specific vehicle replacements for FY19 and FY20 has been included on p. 66-67. The City management staff makes a concerted effort to delay vehicle purchases until late in the fiscal year for cash flow purposes and to determine exactly which vehicles must be replaced.

### IX. General Fund

A 20% balance in the General Fund is essential for cashflow purposes. Special attention will continue to be given in FY20 to this issue due to the continuation of the residential rollback, the commercial and multi-residential property rollback, the new property tax legislation on revenue growth, and the current national and local economy. The City Council is aware of this problem and will continue to address long-term employment and operational solutions in FY20.

The City Council is involved in the cashflow process at four stages. The first stage is the approval of the City's five year Capital Improvements Program, the second is the approval of the annual operating budget, the third step is the approval of the Appropriations Resolution, and the fourth step is the review of the City's Cash Management Program by the Committee of the Whole.

We recommend that the Committee of the Whole review the FY20 Cash Management Plan so that we may continue the current investment process. Please bear in mind that this is only the investment of cash reserves not expected to be needed for cash flow purposes in FY20. There will be additional investments of short-term idle cash reserves during peak revenue periods since it is our policy to invest 100% of all idle funds.

I want to acknowledge Cathy Niebergall of the Financial Services Division for helping prepare and compile this report. If you have any questions regarding this report or the cash management program, please feel free to contact me.

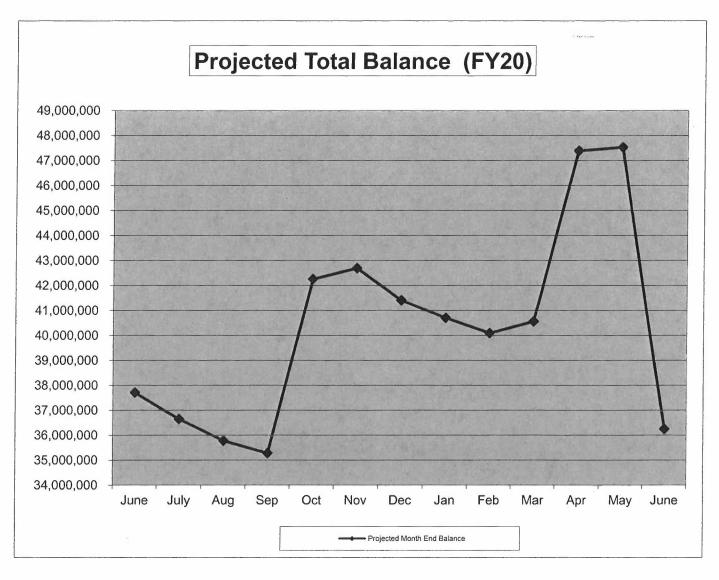
Sincerely,

Lisa Roeding, CMFO Controller/City Treasurer



### PROJECTED CASHFLOW City of Cedar Falls FY20

	JUL	AUG	SEP	ОСТ	NOV	DEC	JAN	FEB	MAR	APR	MAY	JUN	TOTAL
TOTAL BALANCE: (Beginning of Month)	\$37,707,590	\$36,644,007	\$35,775,080	\$35,279,218	\$42,255,565	\$42,695,623	\$41,403,943	\$40,702,267	\$40,090,965	\$40,559,343	\$47,387,051	\$47,529,556	
Projected Revenues:													
General Fund	726,772	625,108	1,104,205	6,737,626	1,625,915	881,783	816,388	855,346	2,625,788	6,634,440	1,585,595	2,586,793	26,805,761
Street Construction	404,200	523,588	505,007	342,063	455,120	387,734	403,188	454,095	344,147	214,919	370,121	375,907	4,780,089
Debt Service	8,174	250	123,556	1,860,363	210,887	447,539	36,852	36,392	47,460	1,743,633	287,996	1,656,908	6,460,010
Refuse	244,209	387,393	245,637	238,611	270,236	245,963	224,225	183,721	227,194	214,801	253,162	470,010	3,205,159
Sewer Rental	421,155	510,035	486,447	544,186	512,885	492,218	483,423	474,865	579,349	478,789	471,285	1,195,361	6,650,000
Storm Water	65,700	76,022	66,675	65,073	64,697	74,255	103,861	64,055	100,183	68,264	118,558	64,659	932,000
Cable TV	48,762	85,836	3,334	51,261	82,739	1,630	14,085	118,586	3,737	95,126	64,310	2,096	571,500
Parking	11,977	12,827	15,230	17,002	16,566	12,962	20,151	16,291	16,318	15,653	17,305	17,721	190,001
Vehicle Maintenance	170,185	171,868	167,372	173,617	166,629	166,560	170,872	175,235	186,877	171,678	168,208	182,049	2,071,150
Total Revenues:	2,101,133	2,392,927	2,717,462	10,029,802	3,405,673	2,710,644	2,273,045	2,378,588	4,131,053	9,637,303	3,336,539	6,551,503	51,665,672
AMOUNT AVAILABLE:	\$39,808,723	\$39,036,934	\$38,492,541	\$45,309,020	\$45,661,239	\$45,406,267	\$43,676,988	\$43,080,855	\$44,222,018	\$50,196,646	\$50,723,590	\$54,081,059	
Projected Expenditures:													
General Fund	1,972,679	1,938,256	1,949,303	1,862,751	1,728,436	1,694,585	1,788,737	1,822,703	1,967,116	1,604,177	1,883,160	6,593,858	26,805,76
Street Construction	261,947	305,563	278,860	353,020	290,532	621,909	287,786	378,081	741,477	273,249	302,882	1,033,055	5,128,36
Debt Service	0	0	0	0	0	822,751	0	0	0	o	0	5,637,259	6,460,01
Refuse	283,739	248,379	287,692	241,554	231,686	258,988	236,723	235,689	257,708	288,548	315,723	391,521	3.277,95
Sewer Rental	393,153	372,847	319,734	300,211	289,713	275,513	283,100	287,985	336,338	347,716	273,454	3,460,725	6,940,49
Storm Water	48,806	89,475	91,761	72,469	114,058	83,019	115,949	35,521	54,599	53,123	75,863	319,715	1,154,35
Cable TV	62,420	66,740	63,509	58,146	64,857	55,044	77,739	48,257	87,704	39,094	102,996	133,903	860,40
Parking	20,212	31,246	32,515	25,339	27,011	40,081	43,716	24,666	40,158	22,670	33,369	81,526	422,51
Vehicle Maintenance	121,759	209,348	189,949	139,965	219,322	150,433	140,971	156,988	177,575	181,019	206,586	177,235	2,071,15
Total Expenditures:	3,164,716	3,261,854	3,213,324	3,053,455	2,965,615	4,002,324	2,974,721	2,989,890	3,662,675	2,809,596	3,194,034	17,828,798	53,121,00
TOTAL BALANCE: (End of Month)	\$36,644,007	\$35,775,080	\$35,279,218	\$42,255,565	\$42,695,623	\$41,403,943	\$40,702,267	\$40,090,965	\$40,559,343	\$47,387,051	\$47,529,556	\$36,252,261	
NET MONTHLY CHANGE IN TOTAL BALANCE	(\$1,063,583)	(\$868,927)	(\$495,862)	\$6,976,347	\$440,058	(\$1,291,680)	(\$701,676)	(\$611,303)	\$468,378	\$6.827,708	\$142,506	(\$11,277,296)	(\$1,455,32



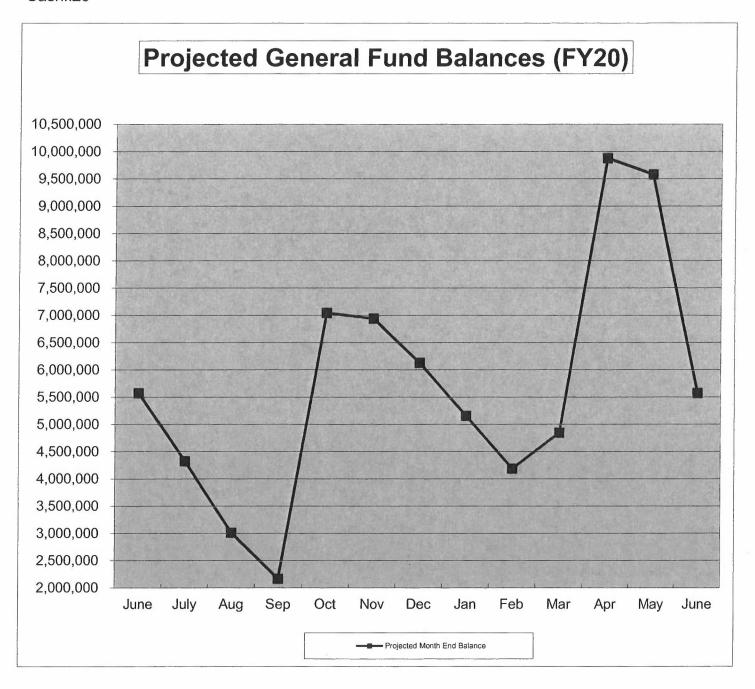
The above graph depicts the projected FY20 monthly balances of the nine funds whose cash balances will be combined and invested as a lump sum. To maximize interest earnings, the cash balances of the major funds are combined and invested for longer terms. This investment strategy allows the City to earn higher interest rates and increased interest earnings. Interest earnings are allocated to the funds in proportion to the funds individual cash balances. Since the City receives the largest amount of property taxes in October and April, departments are requested to time their large equipment purchases for the months of October/November and April/May to help even out monthly cashflows.

# CITY OF CEDAR FALLS Historical Data Revenues General Fund

MONTH	FY17	FY18	FY19	3 YEAR AVERAGE	PERCENT	FY20 ESTIMATE
July	\$637,988	\$755,560	\$953,143	\$782,230	2.71%	\$726,772
August	725,348	673,962	619,114	672,808	2.33%	625,108
September	1,272,554	928,856	1,363,980	1,188,463	4.12%	1,104,205
October	6,851,012	7,260,166	7,644,089	7,251,756	25.13%	6,737,626
November	1,389,090	1,968,013	1,892,850	1,749,984	6.07%	1,625,915
December	996,152	1,085,123	765,934	949,070	3.29%	881,783
January	647,493	1,052,531	936,029	878,684	3.05%	816,388
February	336,552	1,540,550	884,744	920,615	3.19%	855,346
March	2,800,576	3,156,381	2,521,508	2,826,155	9.80%	2,625,788
April	7,239,253	6,882,696	7,300,137	7,140,695	24.75%	6,634,440
May	1,481,112	1,932,062		1,706,587	5.92%	1,585,595
June	1,758,541	3,809,827		2,784,184	9.65%	2,586,793
TOTAL	\$26,135,671	\$31,045,727	\$24,881,528	\$28,851,232	100.00%	\$26,805,760

# CITY OF CEDAR FALLS Historical Data Expenditures General Fund

MONTH	FY17	FY18	FY19	3 YEAR AVERAGE	PERCENT	FY20 ESTIMATE
July	\$2,072,483	\$2,158,413	\$2,098,762	\$2,109,886	7.36%	\$1,972,679
August	1,706,582	1,932,091	2,580,534	2,073,069	7.23%	1,938,256
September	2,146,404	2,086,989	2,021,262	2,084,885	7.27%	1,949,303
October	1,895,240	2,187,006	1,894,690	1,992,312	6.95%	1,862,751
November	1,741,210	1,768,545	2,036,212	1,848,656	6.45%	1,728,436
December	1,804,509	1,925,459	1,707,381	1,812,450	6.32%	1,694,585
January	1,541,715	2,277,781	1,919,956	1,913,151	6.67%	1,788,737
February	1,569,291	2,091,892	2,187,254	1,949,479	6.80%	1,822,703
March	1,941,173	2,116,932	2,253,704	2,103,936	7.34%	1,967,116
April	1,652,022	1,736,306	1,758,932	1,715,753	5.98%	1,604,177
Мау	1,998,427	2,029,855		2,014,141	7.03%	1,883,160
June	5,763,815	8,341,158		7,052,487	24.60%	6,593,858
TOTAL	\$25,832,871	\$30,652,427	\$20,458,687	\$28,670,204	100.00%	\$26,805,760



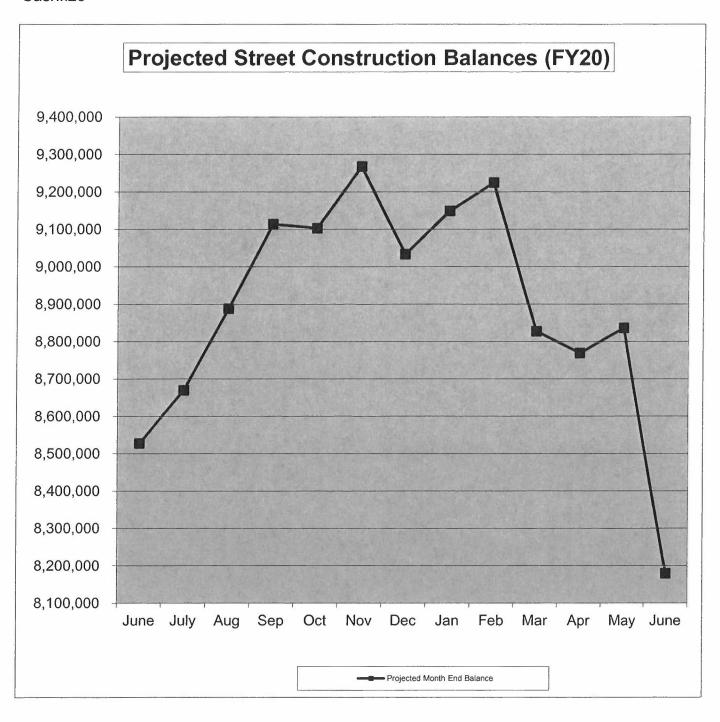
Because the largest amount of property tax revenues are received in October and April, the General Fund cash balance fluctuates significantly throughout the year. Combining the General Fund cash with cash from the other funds allows the City to make longer term investments at higher interest rates.

# CITY OF CEDAR FALLS Historical Data Revenues Street Construction

MONTH	FY17	FY18	FY19	3 YEAR AVERAGE	PERCENT	FY20 ESTIMATE
July	\$365,405	\$508,683	\$404,838	\$426,309	8.46%	\$404,200
August	537,055	525,863	593,765	552,228	10.95%	523,588
September	506,926	513,332	577,633	532,630	10.56%	505,007
October	390,426	338,241	353,652	360,773	7.16%	342,063
November	443,943	553,779	442,322	480,015	9.52%	455,120
December	387,007	393,688	446,134	408,943	8.11%	387,734
January	438,601	330,335	506,789	425,242	8.43%	403,188
February	460,262	551,978	424,561	478,934	9.50%	454,095
March	387,958	355,103	345,853	362,971	7.20%	344,147
April	275,171	190,949	213,907	226,676	4.50%	214,919
May	308,734	471,998		390,366	7.74%	370,121
June	407,096	385,841		396,469	7.86%	375,907
TOTAL	\$4,908,584	\$5,119,790	\$4,309,454	\$5,041,554	100.00%	\$4,780,090

# CITY OF CEDAR FALLS Historical Data Expenditures Street Construction

MONTH	FY17	FY18	FY19	3 YEAR AVERAGE	PERCENT	FY20 ESTIMATE
July	\$245,735	\$216,408	\$223,114	\$228,419	5.11%	\$261,947
August	245,815	224,940	328,602	266,452	5.96%	305,563
September	290,785	244,333	198,558	243,167	5.44%	278,860
October	221,852	361,003	375,428	307,835	6.88%	353,020
November	240,353	242,121	343,943	253,345	5.67%	290,532
December	328,506	999,343	233,239	542,307	12.13%	621,909
January	288,093	214,606	285,224	250,951	5.61%	287,786
February	314,772	224,965	456,953	329,689	7.37%	378,081
March	237,651	502,966	1,014,624	646,572	14.46%	741,477
April	197,112	258,764	251,088	238,275	5.33%	273,249
May	246,272	307,685		264,114	5.91%	302,882
June	1,228,802	570,336		900,829	20.14%	1,033,055
TOTAL	\$4,085,748	\$4,367,470	\$3,710,773	\$4,471,955	100.00%	\$5,128,360



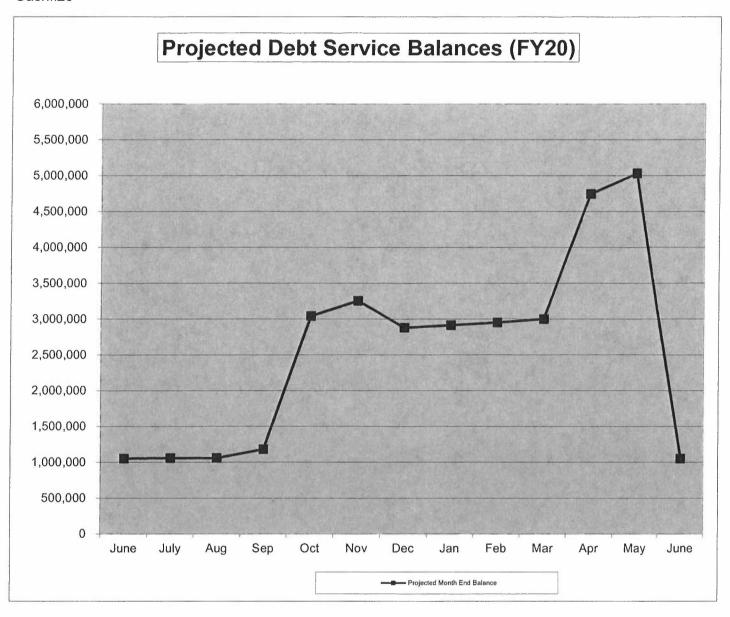
The Street Construction Fund is funded by road use tax revenues. Since road use tax is received monthly in a consistent amount, this fund does not fluctuate as much as the General Fund.

# CITY OF CEDAR FALLS Historical Data Revenues Debt Service

MONTH	FY17	FY18	FY19	3 YEAR AVERAGE	PERCENT	FY20 ESTIMATE
July	\$12,579	\$8,222	\$6,953	\$9,251	0.13%	\$8,174
August	5	827	16	283	0.00%	250
September	192,356	94,833	132,315	139,835	1.91%	123,556
October	2,759,512	1,822,614	1,734,299	2,105,475	28.80%	1,860,363
November	309,666	238,572	167,779	238,672	3.26%	210,887
December	271,892	1,133,711	113,909	506,504	6.93%	447,539
January	78,041	31,161	15,922	41,708	0.57%	36,852
February	56,887	55,481	11,194	41,187	0.56%	36,392
March	88,018	52,803	20,318	53,713	0.73%	47,460
April	2,646,961	1,776,166	1,496,971	1,973,366	26.99%	1,743,633
May	447,152	204,730		325,941	4.46%	287,996
June	1,755,421	1,995,007		1,875,214	25.65%	1,656,908
TOTAL	\$8,618,490	\$7,414,127	\$3,699,676	\$7,311,149	100.00%	\$6,460,010

# CITY OF CEDAR FALLS Historical Data Expenditures Debt Service

MONTH	FY17	FY18	FY19	3 YEAR AVERAGE	PERCENT	FY20 ESTIMATE
July	\$0	\$0	\$0	\$0	0.00%	\$0
August	0	0	0	0	0.00%	0
September	0	0	0	0	0.00%	0
October	0	0	0	0	0.00%	0
November	0	0	0	0	0.00%	0
December	366,275	2,258,954	294,435	973,221	12.74%	822,751
January	0	0	0	0	0.00%	0
February	0	0	0	0	0.00%	0
March	0	0	0	0	0.00%	0
April	0	0	0	0	0.00%	0
May	0	0		0	0.00%	0
June	8,223,760	5,112,722		6,668,241	87.26%	5,637,259
TOTAL	\$8,590,035	\$7,371,676	\$294,435	\$7,641,462	100.00%	\$6,460,010



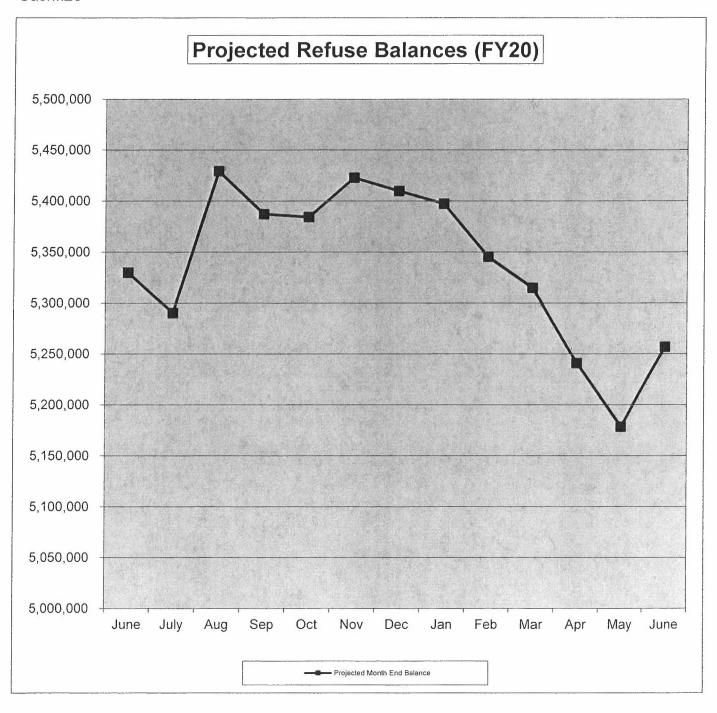
The City accumulates balances in the Debt Service Fund to make bond and coupon payments that are due December 1 and June 1 of each year. Transfers from the Sewer Rental and General Fund to pay debt service for those funds are made annually; the largest property tax revenues are received in October and April; and bond and coupon payments are made at the end of November and May for the December 1 and June 1 due dates.

# CITY OF CEDAR FALLS Historical Data Revenues Refuse

MONTH	FY17	FY18	FY19	3 YEAR AVERAGE	PERCENT	FY20 ESTIMATE
July	\$242,982	\$256,182	\$250,734	\$249,966	7.62%	\$244,209
August	369,282	416,373	403,923	396,526	12.09%	387,393
September	261,599	247,427	245,291	251,439	7.66%	245,637
October	229,556	253,764	249,390	244,237	7.44%	238,611
November	227,107	258,639	344,137	276,628	8.43%	270,236
December	273,914	235,801	245,569	251,761	7.67%	245,963
January	218,466	228,861	241,205	229,511	7.00%	224,225
February	182,396	185,719	196,043	188,053	5.73%	183,721
March	237,267	239,998	220,290	232,518	7.09%	227,194
April	220,108	219,330	220,157	219,865	6.70%	214,801
May	214,027	304,233		259,130	7.90%	253,162
June	527,990	434,186		481,088	14.66%	470,010
TOTAL	\$3,204,694	\$3,280,513	\$2,616,739	\$3,280,721	100.00%	\$3,205,160

# CITY OF CEDAR FALLS Historical Data Expenditures Refuse

MONTH	FY17	FY18	FY19	3 YEAR AVERAGE	PERCENT	FY20 ESTIMATE
July	\$180,324	\$206,582	\$316,791	\$234,566	8.66%	\$283,739
August	174,528	200,293	241,181	205,334	7.58%	248,379
September	269,839	228,408	215,255	237,834	8.78%	287,692
October	195,520	197,726	205,828	199,691	7.37%	241,554
November	185,986	189,354	199,262	191,534	7.07%	231,686
December	229,339	223,060	189,913	214,104	7.90%	258,988
January	188,718	175,665	222,710	195,698	7.22%	236,723
February	225,662	195,916	162,950	194,843	7.19%	235,689
March	200,474	215,388	223,276	213,046	7.86%	257,708
April	204,215	190,877	320,530	238,541	8.80%	288,548
May	261,563	260,450		261,007	9.63%	315,723
June	324,380	322,960		323,670	11.94%	391,522
TOTAL	\$2,640,548	\$2,606,679	\$2,297,696	\$2,709,867	100.00%	\$3,277,950



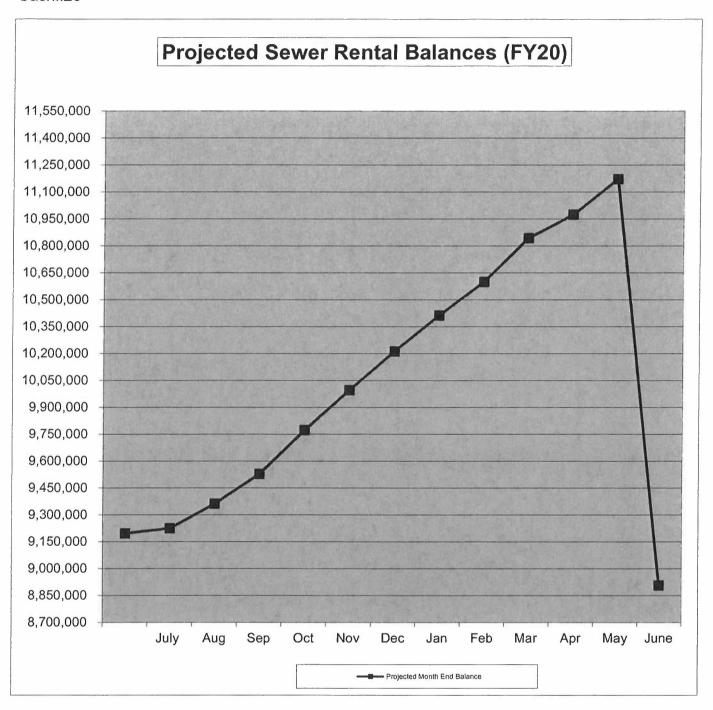
Refuse rates are evaluated every 2-3 years to determine if increases are needed. As part of these rate studies, costs for recycling and composting are also evaluated.

# CITY OF CEDAR FALLS Historical Data Revenues Sewer Rental

MONTH	FY17	FY18	FY19	3 YEAR AVERAGE	PERCENT	FY20 ESTIMATE
July	\$462,907	\$496,859	\$529,134	\$496,300	6.33%	\$421,155
August	493,879	649,207	660,032	601,039	7.67%	510,035
September	579,046	544,214	596,467	573,242	7.31%	486,447
October	604,425	638,782	680,643	641,283	8.18%	544,186
November	505,767	626,157	681,269	604,398	7.71%	512,885
December	572,346	576,630	591,153	580,043	7.40%	492,218
January	484,510	525,316	699,211	569,679	7.27%	483,423
February	536,422	532,152	610,208	559,594	7.14%	474,865
March	624,248	759,214	664,697	682,720	8.71%	579,349
April	521,542	554,321	616,790	564,218	7.20%	478,789
May	478,424	632,326		555,375	7.09%	471,285
June	1,539,993	1,277,298		1,408,646	17.98%	1,195,361
TOTAL	\$7,403,509	\$7,812,476	\$6,329,604	\$7,836,537	100.00%	\$6,650,000

# CITY OF CEDAR FALLS Historical Data Expenditures Sewer Rental

MONTH	FY17	FY18	FY19	3 YEAR AVERAGE	PERCENT	FY20 ESTIMATE
July	\$268,297	\$347,300	\$446,307	\$353,968	5.66%	\$393,153
August	237,617	406,016	363,425	335,686	5.37%	372,847
September	294,435	281,967	287,197	287,866	4.61%	319,734
October	242,488	300,387	267,992	270,289	4.33%	300,211
November	259,487	268,761	254,265	260,838	4.17%	289,713
December	224,723	244,505	274,930	248,053	3.97%	275,513
January	239,465	258,099	267,087	254,884	4.08%	283,100
February	268,361	260,038	249,446	259,282	4.15%	287,985
March	294,523	291,446	322,472	302,814	4.85%	336,338
April	463,384	238,028	237,766	313,059	5.01%	347,716
May	238,982	253,416		246,199	3.94%	273,454
June	2,978,414	3,253,180		3,115,797	49.86%	3,460,725
TOTAL	\$6,010,176	\$6,403,143	\$2,970,887	\$6,248,736	100.00%	\$6,940,490



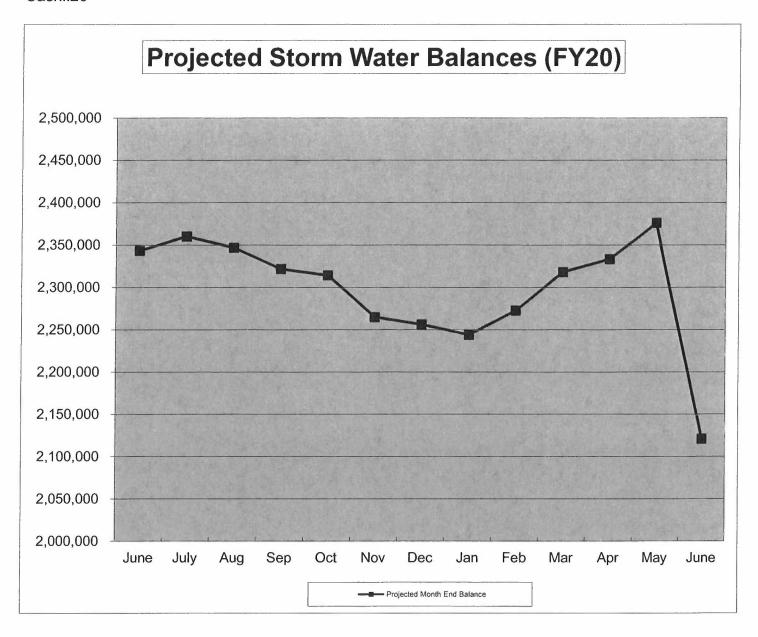
Sewer rates will increase by 5% annually for FY20 - FY22. These rate increases are necessary due to several projects that are helping the City to comply with EPA and DNR standards.

# CITY OF CEDAR FALLS Historical Data Revenues Storm Water

MONTH	FY17	FY18	FY19	3 YEAR AVERAGE	PERCENT	FY20 ESTIMATE
July	\$72,316	\$72,576	\$82,914	\$75,935	7.05%	\$65,700
August	72,728	110,684	80,182	87,865	8.16%	76,022
September	76,099	74,552	80,534	77,062	7.15%	66,675
October	72,468	74,015	79,146	75,210	6.98%	65,073
November	71,779	73,175	79,372	74,775	6.94%	64,697
December	105,585	73,472	78,411	85,823	7.97%	74,255
January	104,916	163,474	91,732	120,041	11.14%	103,861
February	71,720	73,336	77,043	74,033	6.87%	64,055
March	119,215	77,256	150,895	115,789	10.75%	100,183
April	75,025	74,836	86,834	78,898	7.32%	68,264
May	74,278	199,775		137,027	12.72%	118,558
June	73,591	75,867		74,729	6.94%	64,659
TOTAL	\$989,720	\$1,143,018	\$887,063	\$1,077,188	100.00%	\$932,000

# CITY OF CEDAR FALLS Historical Data Expenditures Storm Water

MONTH	FY17	FY18	FY19	3 YEAR AVERAGE	PERCENT	FY20 ESTIMATE
July	\$47,337	\$46,246	\$46,526	\$46,703	4.23%	\$48,806
August	96,535	87,299	73,023	85,619	7.75%	89,475
September	158,407	48,026	56,986	87,806	7.95%	91,761
October	60,346	48,502	99,191	69,346	6.28%	72,469
November	243,805	36,105	47,517	109,142	9.88%	114,058
December	155,938	35,689	46,698	79,442	7.19%	83,019
January	67,801	223,274	41,781	110,952	10.04%	115,949
February	29,548	41,135	31,287	33,990	3.08%	35,521
March	72,270	44,707	39,761	52,246	4.73%	54,599
April	33,835	92,879	25,787	50,834	4.60%	53,123
May	86,764	58,427		72,596	6.57%	75,863
June	538,050	73,824		305,937	27.70%	319,715
TOTAL	\$1,590,636	\$836,113	\$508,557	\$1,104,612	100.00%	\$1,154,360



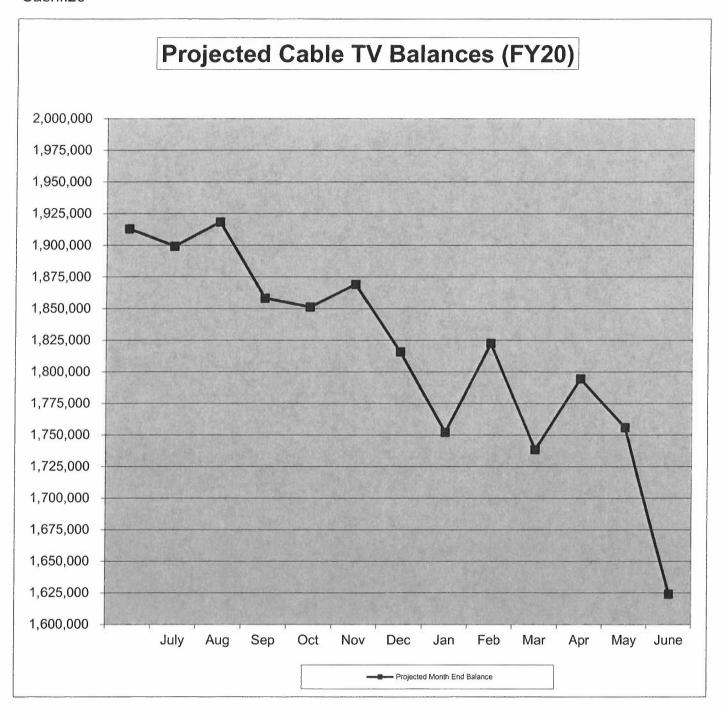
The Storm Water Fund was created in FY07. New federal and state mandates related to storm water runoff and water quality forced the City to provide inspection and detection services. All properties in Cedar Falls are charged a storm water fee to cover the costs of these services and for capital projects related to water quality control. Storm Water rates increased 5% in FY19 and will continute to increase 5% for the next 3 years.

# CITY OF CEDAR FALLS Historical Data Revenues Cable TV

MONTH	FY17	FY18	FY19	3 YEAR AVERAGE	PERCENT	FY20 ESTIMATE
July	\$876	\$10,561	\$145,201	\$52,213	8.53%	\$48,762
August	141,188	133,032	1,512	91,911	15.02%	85,836
September	1,666	1,872	7,172	3,570	0.58%	3,334
October	11,794	141,600	11,274	54,889	8.97%	51,261
November	129,949	1,648	134,186	88,594	14.48%	82,739
December	1,296	1,972	1,967	1,745	0.29%	1,630
January	11,728	23,094	10,423	15,082	2.46%	14,085
February	129,696	120,142	131,099	126,979	20.75%	118,586
March	1,846	3,750	6,407	4,001	0.65%	3,737
April	11,367	146,461	147,745	101,858	16.64%	95,126
Мау	134,420	3,303		68,862	11.25%	64,310
June	1,278	3,210		2,244	0.37%	2,096
TOTAL	\$577,104	\$590,645	\$596,986	\$611,948	100.00%	\$571,500

# CITY OF CEDAR FALLS Historical Data Expenditures Cable TV

MONTH	FY17	FY18	FY19	3 YEAR AVERAGE	PERCENT	FY20 ESTIMATE
July	\$29,631	\$56,121	\$33,030	\$39,594	7.25%	\$62,420
August	33,207	40,839	52,956	42,334	7.76%	66,740
September	48,781	39,697	32,375	40,284	7.38%	63,509
October	29,226	33,181	48,241	36,883	6.76%	58,146
November	33,523	49,191	40,705	41,140	7.54%	64,857
December	34,941	40,816	28,988	34,915	6.40%	55,044
January	29,398	78,949	39,585	49,311	9.04%	77,739
February	27,893	30,785	33,152	30,610	5.61%	48,257
March	39,754	91,582	35,559	55,632	10.19%	87,704
April	25,450	24,544	24,397	24,797	4.54%	39,094
Мау	25,374	105,289		65,332	11.97%	102,996
June	103,378	66,494		84,936	15.56%	133,903
TOTAL	\$460,556	\$657,488	\$368,988	\$545,768	100.00%	\$860,410



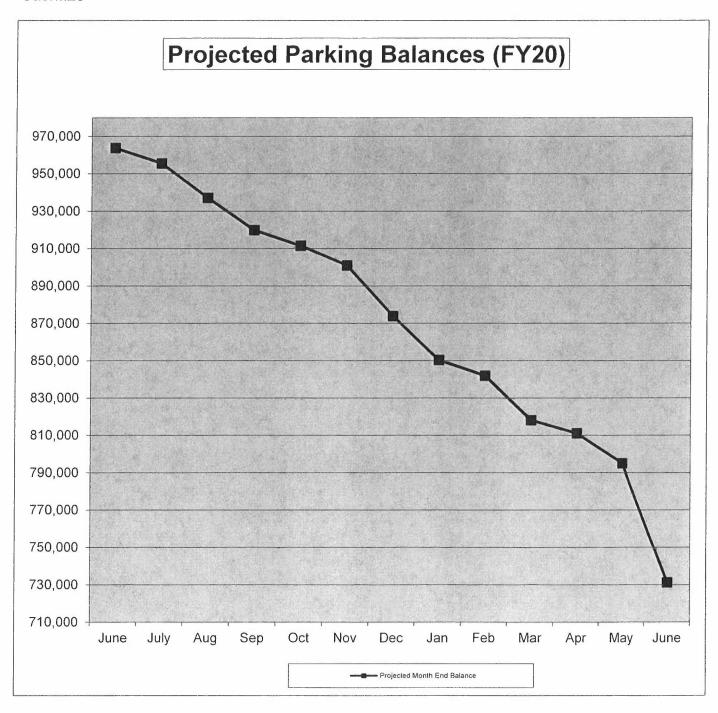
The Cable Television Fund balances fluctuate significantly throughout the year due to the timing of the receipt of franchise fees. The City receives cable television franchise fees quarterly in August, November, February and May each year.

# CITY OF CEDAR FALLS Historical Data Revenues Parking

MONTH	FY17	FY18	FY19	3 YEAR AVERAGE	PERCENT	FY20 ESTIMATE
July	\$14,047	\$10,337	\$14,315	\$12,900	6.30%	\$11,977
August	17,225	10,500	13,720	13,815	6.75%	12,827
September	15,743	22,794	10,672	16,403	8.02%	15,230
October	14,773	17,558	22,600	18,310	8.95%	17,002
November	17,758	16,904	18,864	17,842	8.72%	16,566
December	19,187	11,187	11,509	13,961	6.82%	12,962
January	21,056	22,887	21,168	21,704	10.61%	20,151
February	16,557	14,651	21,432	17,547	8.57%	16,291
March	17,291	19,108	16,329	17,576	8.59%	16,318
April	15,995	15,706	18,876	16,859	8.24%	15,653
May	14,160	23,116		18,638	9.11%	17,305
June	22,015	16,157		19,086	9.33%	17,721
TOTAL	\$205,807	\$200,905	\$169,485	\$204,640	100.00%	\$190,000

# CITY OF CEDAR FALLS Historical Data Expenditures Parking

MONTH	FY17	FY18	FY19	3 YEAR AVERAGE	PERCENT	FY20 ESTIMATE
July	\$6,124	\$9,441	\$10,869	\$8,811	4.78%	\$20,212
August	12,296	12,520	16,048	13,621	7.40%	31,246
September	12,740	19,412	10,372	14,175	7.70%	32,515
October	12,476	10,165	10,498	11,046	6.00%	25,339
November	14,399	9,926	11,001	11,775	6.39%	27,011
December	11,123	11,855	29,441	17,473	9.49%	40,081
January	10,863	10,175	36,135	19,058	10.35%	43,716
February	11,706	9,648	10,905	10,753	5.84%	24,666
March	12,889	15,362	24,270	17,507	9.50%	40,158
April	9,105	9,917	10,626	9,883	5.37%	22,670
Мау	15,424	13,670		14,547	7.90%	33,369
June	34,106	36,975		35,541	19.30%	81,526
TOTAL	\$163,251	\$169,066	\$170,165	\$184,189	100.00%	\$422,510



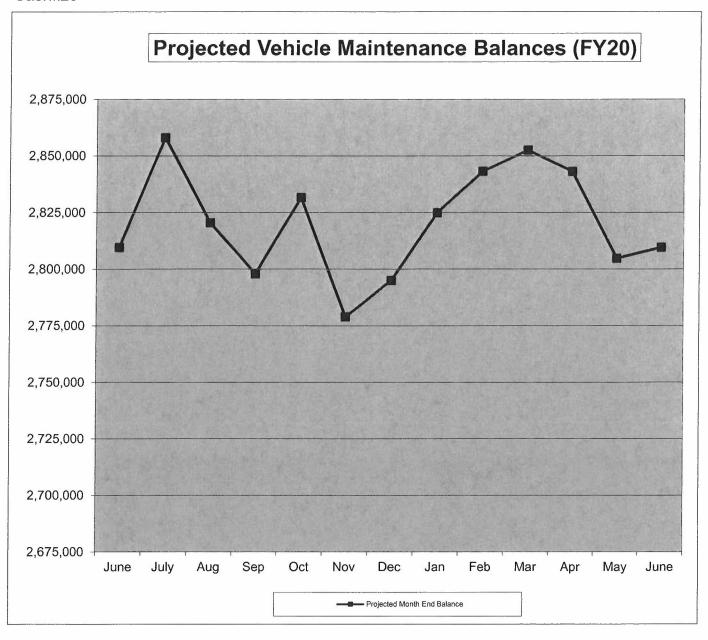
The Parking Fund monthly balances remain fairly consistent throughout the year. The decrease in June is due to transfers to other funds which occur at fiscal year-end. Changes to the parking fund will be occurring due to the implementation of recommendations from the parking studies.

# CITY OF CEDAR FALLS Historical Data Revenues Vehicle Maintenance


MONTH	FY17	FY18	FY19	3 YEAR AVERAGE	PERCENT	FY20 ESTIMATE
July	\$170,105	\$181,118	\$184,065	\$178,429	8.22%	\$170,185
August	169,177	176,709	194,697	180,194	8.30%	171,868
September	168,266	177,782	180,393	175,480	8.08%	167,372
October	174,398	181,350	190,335	182,028	8.38%	173,617
November	168,158	177,406	178,540	174,701	8.05%	166,629
December	168,718	177,321	177,848	174,629	8.04%	166,560
January	173,310	180,344	183,796	179,150	8.25%	170,872
February	190,560	182,128	178,487	183,725	8.46%	175,235
March	170,669	203,945	213,179	195,931	9.02%	186,877
April	170,032	183,610	186,341	179,994	8.29%	171,678
May	173,349	179,366		176,358	8.12%	168,208
June	200,573	181,165		190,869	8.79%	182,049
TOTAL	\$2,097,315	\$2,182,244	\$1,867,681	\$2,171,490	100.00%	\$2,071,150


# CITY OF CEDAR FALLS Historical Data Expenditures Vehicle Maintenance

MONTH	FY17	FY18	FY19	3 YEAR AVERAGE	PERCENT	FY20 ESTIMATE
July	\$108,726	\$142,878	\$66,255	\$105,953	5.88%	\$121,759
August	126,288	128,365	291,859	182,171	10.11%	209,348
September	120,414	229,054	146,404	165,291	9.17%	189,949
October	83,165	138,596	143,624	121,795	6.76%	139,965
November	195,576	189,450	187,524	190,850	10.59%	219,322
December	162,131	109,565	121,018	130,905	7.26%	150,433
January	154,982	75,607	137,422	122,670	6.81%	140,971
February	108,175	180,648	121,002	136,608	7.58%	156,988
March	182,049	141,909	139,609	154,522	8.57%	177,575
April	202,744	103,952	165,863	157,520	8.74%	181,019
May	118,465	241,071		179,768	9.97%	206,586
June	122,689	185,765		154,227	8.56%	177,235
TOTAL	\$1,685,404	\$1,866,860	\$1,520,580	\$1,802,280	100.00%	\$2,071,150



The Vehicle Maintenance Fund has been in existence for twenty eight years. The Vehicle Maintenance Division is responsible for the maintenance on and replacement of all City vehicles. Combining these functions into one division has extended the useful life of vehicles and decreased maintenance and replacement costs.





### SECURITIES HELD BY THE CITY ON MAY 1, 2019 AND PROJECTED INTEREST EARNINGS BY FUND CITY OF CEDAR FALLS, IOWA

Fund Name	Invest Date	Maturity Date	Rate	Investment Amount	Financial Instit.	Interest Earned
POOLED INVESTMENTS	05/31/18	05/31/19	2.550%	\$4,000,000	Collins	102,000.0
	05/31/18	05/31/19	2.560%	\$4,000,000	Farmers	102,400.00
	05/31/18	05/31/19	2.560%	\$4,000,000	Farmers	102,400.0
	06/29/18	06/28/19	2.670%	\$4,000,000	Collins	107,092.6
	06/29/18	06/28/19	2.610%	\$4,000,000	Midwest	104,686.0
	07/31/18	07/31/19	2.680%	\$4,000,000	Farmers	98,095.3
	07/31/18	07/31/19	2.680%	\$4,000,000	Farmers	98,095.3
	01/31/19	07/31/19	2.850%	\$1,000,000	Collins	11,712.3
	08/30/18	08/30/19	2.960%	\$4,000,000	Collins	98,612.6
	10/31/18	08/30/19	2.810%	\$4,000,000	Lincoln	74,522.7
	09/28/18	09/27/19	3.070%	\$4,000,000	Collins	92,520.5
	10/31/18	10/31/19	2.830%	\$4,000,000	Farmers	75,053.1
	10/31/18	10/31/19	2.830%	\$4,000,000	<b>Great West</b>	75,053.1
	11/30/18	11/27/19	2.920%	\$4,000,000	Bank Iowa	67,840.0
	01/31/19	01/31/20	3.010%	\$4,000,000	Collins	49,479.4
	03/29/19	03/27/20	2.720%	\$4,000,000	Community	27,721.6
	03/29/19	03/27/20	2.720%	\$4,000,000	Community	27,721.6
	03/29/19	03/27/20	2.810%	\$4,000,000	Farmers	28,638.9
	04/26/19	04/28/20	2.810%	\$4,000,000	Lincoln	20,016.4
	04/26/19	04/28/20	2.810%	\$4,000,000	Lincoln	20,016.4
POOLED TOTAL				\$77,000,000		\$1,383,678.3
INTEREST RECEIVED TO DATE:						
GENERAL FUND				İ		194,146.4
STREET REPAIR			- 1			191,690.3
CABLE TV PARKING FUND			İ			25,021.7 12,872.8
VISITORS & TOURISM						12,919.1
POLICE RETIREMENT						57,513.7
FIRE RETIREMENT						51,161.9
LIBRARY RESERVE						457.3
SOFTBALL FUND						2,298.6
GOLF CAPITAL			Ì			6,821.2
REC CAPITAL						22,188.5
HEARST CAPITAL						4,311.5
WASHINGTON PARK						420.40
FEMA FLOOD RESERVE FUND					1	16,440.8 18,625.6
STREET IMPROVEMENT						12,552.3
PARKADE RENOVATION			-			191.1
ECON. DEVELOPMENT						68,425.6
ECON. DEVELOPMENT LAND						33,164.5
REFUSE						65,569.9
SEWER RENTAL						110,540.4
STORM WATER						24,351.42
DATA PROCESSING						17,252.8
HEALTH INSURANCE						62,696.62
VEHICLE MAINTENANCE						35,304.47
PAYROLL WORKER'S COMP						38,111.16
WORKER'S COMP. LONG-TERM DISABILITY						17,001.89 5,320.70
LIABILITY INSURANCE						23,534.43
CAPITAL PROJECTS						268,554.29
~ III/E I II/O/E/O/O			í		L	200,00 1.20

ĺ	TOTAL HELD SECURITIES ON MAY 1, 2019	\$77,000,000	
	TOTAL PROJECTED INTEREST EARNINGS FOR FY19		\$2,783,140.75
	PROJECTED WEIGHTED AVERAGE RATE OF RETURN FY19		2.77%

### SECURITIES HELD BY THE CITY City of Cedar Falls, Iowa May 1, 2019

Fund #	Fund Name	Invest Type	Invest Date	Finance Instit.	Number	Rate	Maturity	Amount
	Combined	CD	05/31/18	Collins	60001557864	2.55%	05/31/19	\$4,000,000
	Combined	CD	05/31/18	Farmers	9043537	2.56%	05/31/19	\$4,000,000
	Combined	CD	05/31/18	Farmers	9043538	2.56%	05/31/19	\$4,000,000
	Combined	CD	06/29/18	Collins	60001608378	2.67%	06/28/19	\$4,000,000
	Combined	CD	06/29/18	Midwest	740521840	2.61%	06/28/19	\$4,000,000
	Combined	CD	07/31/18	Farmers	9043730	2.68%	07/31/19	\$4,000,000
	Combined	CD	07/31/18	Farmers	9043731	2.68%	07/31/19	\$4,000,000
	Combined	CD	01/31/19	Collins	60001923734	2.85%	07/31/19	\$1,000,000
	Combined	CD	08/30/18	Collins	60001714860	2.96%	08/30/19	\$4,000,000
	Combined	CD	10/31/18	Lincoln	3000666228	2.81%	08/30/19	\$4,000,000
	Combined	CD	09/28/18	Collins	60001759585	3.07%	09/27/19	\$4,000,000
	Combined	CD	10/31/18	Farmers	9044014	2.83%	10/31/19	\$4,000,000
	Combined	CD	10/31/18	Great West	144295780	2.83%	10/31/19	\$4,000,000
	Combined	CD	11/30/18	Banklowa	84068584	2.92%	11/27/19	\$4,000,000
	Combined	CD	01/31/19	Collins	60001923726	3.01%	01/31/20	\$4,000,000
	Combined	CD	03/29/19	Community	921000001435	2.72%	03/27/20	\$4,000,000
1	Combined	CD	03/29/19	Community	921000001442	2.72%	03/27/20	\$4,000,000
	Combined	CD	03/29/19	Farmers	9044643	2.81%	03/27/20	\$4,000,000
	Combined	CD	04/26/19	Lincoln	3000704903	2.81%	04/28/20	\$4,000,000
	Combined	CD	04/26/19	Lincoln	3000704911	2.81%	04/28/20	\$4,000,000
			'			TOTAL		\$77,000,000

### OTHER SECURITIES HELD BY THE CITY


437	GO Bond	CD	07/31/18	Farmers	9043732	2.68%	07/31/19	\$1,500,000
541	Storm Water	CD	01/31/19	Collins	60001923734	2.85%	07/31/19	\$1,000,000
		TOTAL						\$2,500,000

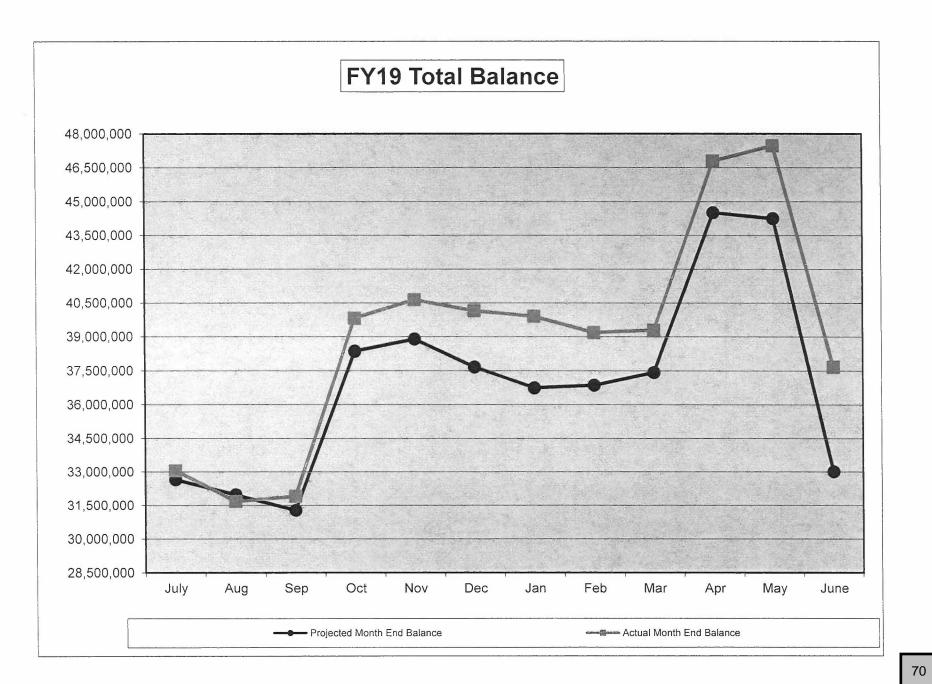
### -30-

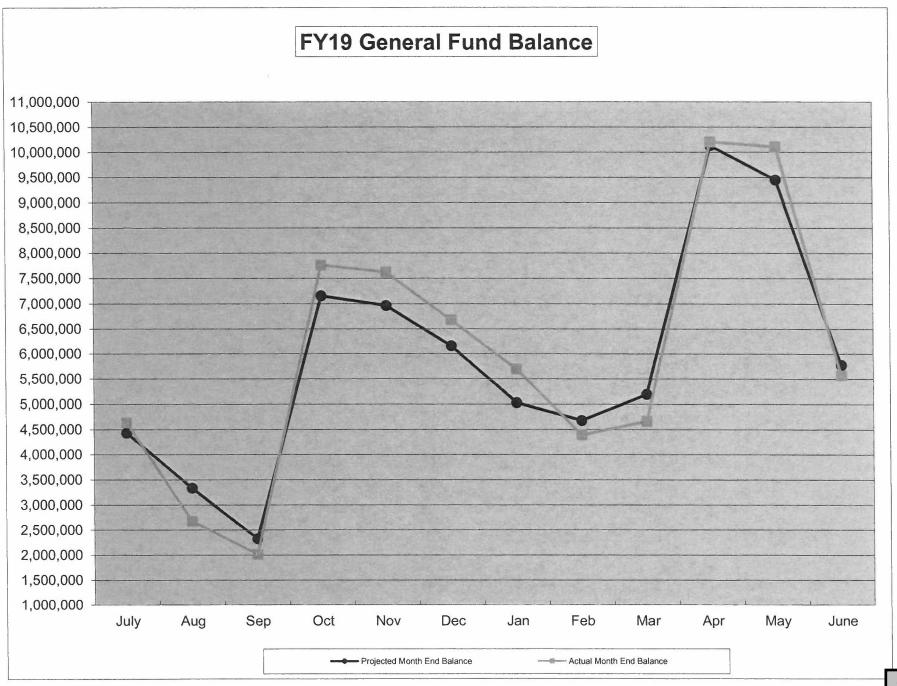
### CASH MANAGEMENT REPORT FUNDS CITY OF CEDAR FALLS, IOWA

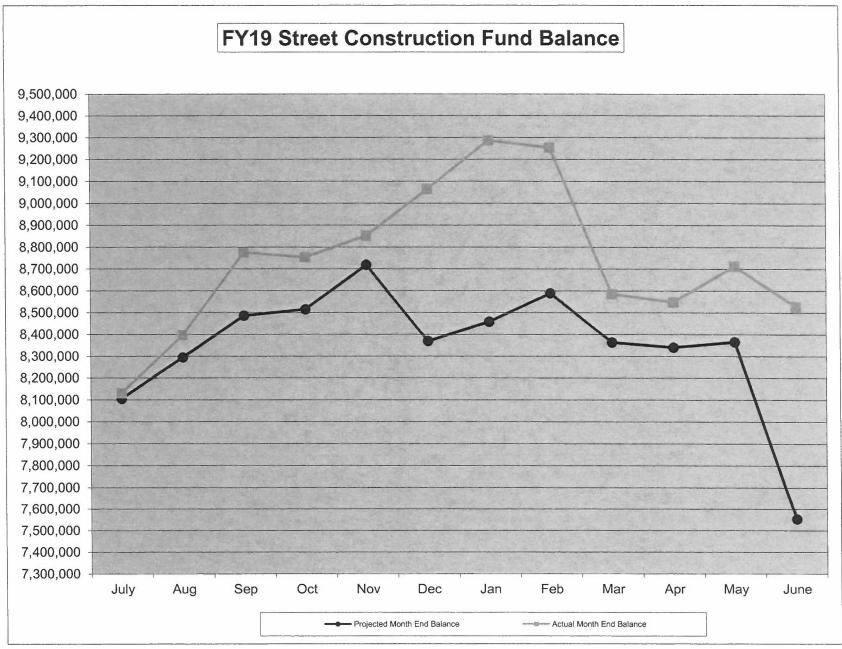
#	Fund Name	Maturity Date 07/19	Maturity Date 08/19	Maturity Date 09/19	Maturity Date 10/19	Maturity Date 11/19	Maturity Date 12/19	Maturity Date 01/20	Maturity Date 02/20	Maturity Date 03/20	Maturity Date 04/20	Maturity Date 05/20	Maturity Date 06/20	Total FY19 Investments	Investments Held At 6/30/19	Funds To Be Invested
	Pooled Funds	\$9,000,000	\$8,000,000	\$4,000,000	\$8,000,000	\$4,000,000	\$0	\$4,000,000	\$0	\$12,000,000	\$8,000,000	\$12,000,000	\$8,000,000	\$77,000,000	\$57,000,000	\$20,000,000
	TOTAL	\$9,000,000	\$8,000,000	\$4,000,000	\$8,000,000	\$4,000,000	\$0	\$4,000,000	\$0	\$12,000,000	\$8,000,000	\$12,000,000	\$8,000,000	\$77,000,000	\$57,000,000	\$20,000,000

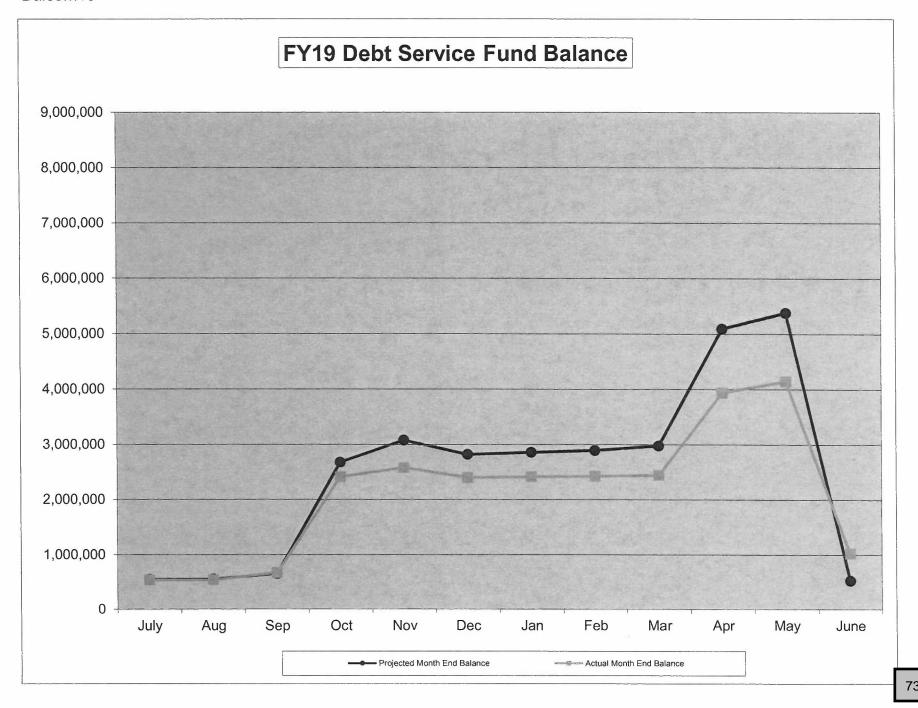
NOTE: Depending on cashflow needs, additional funds may be invested throughout the year.

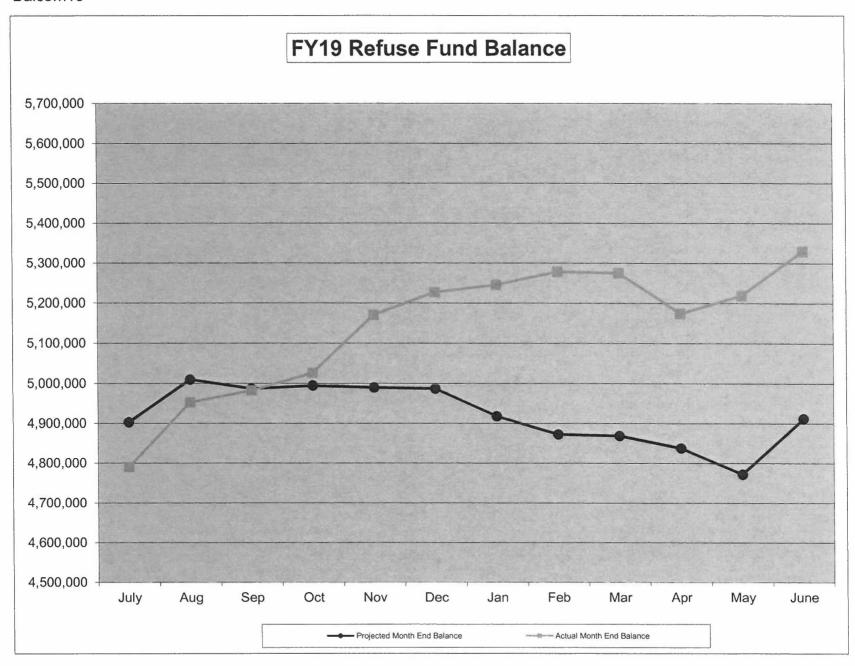


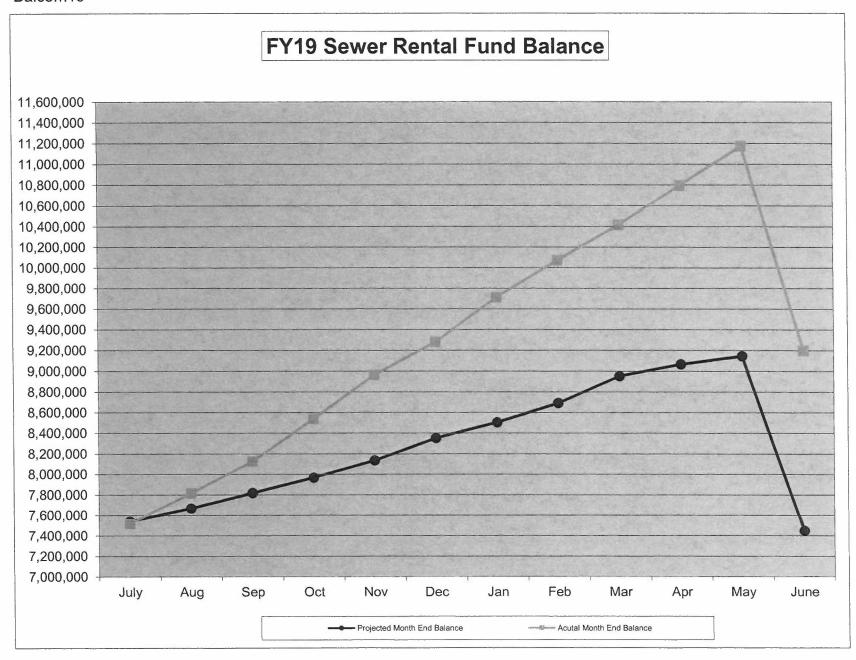


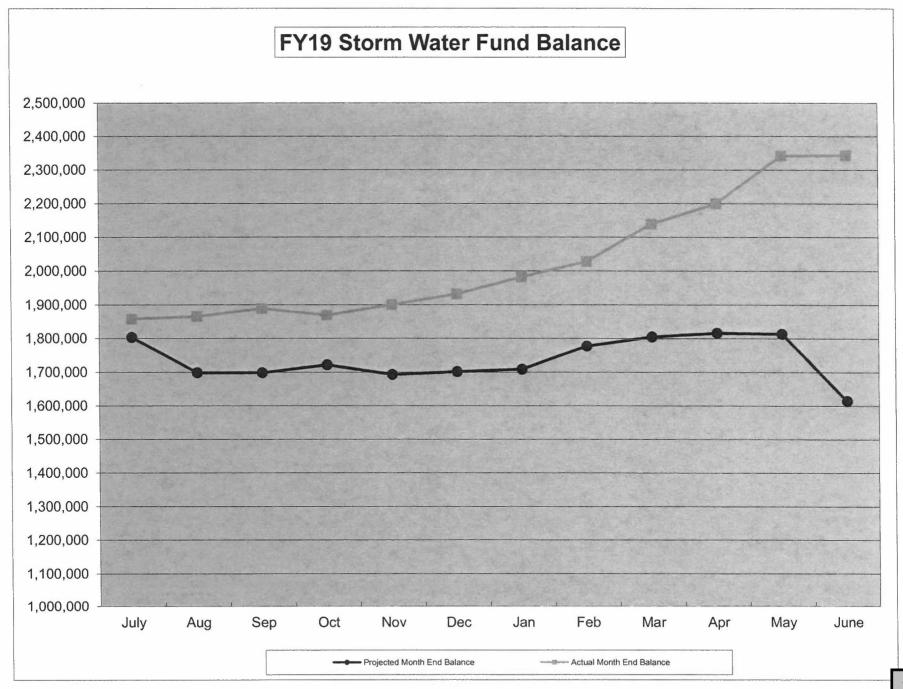


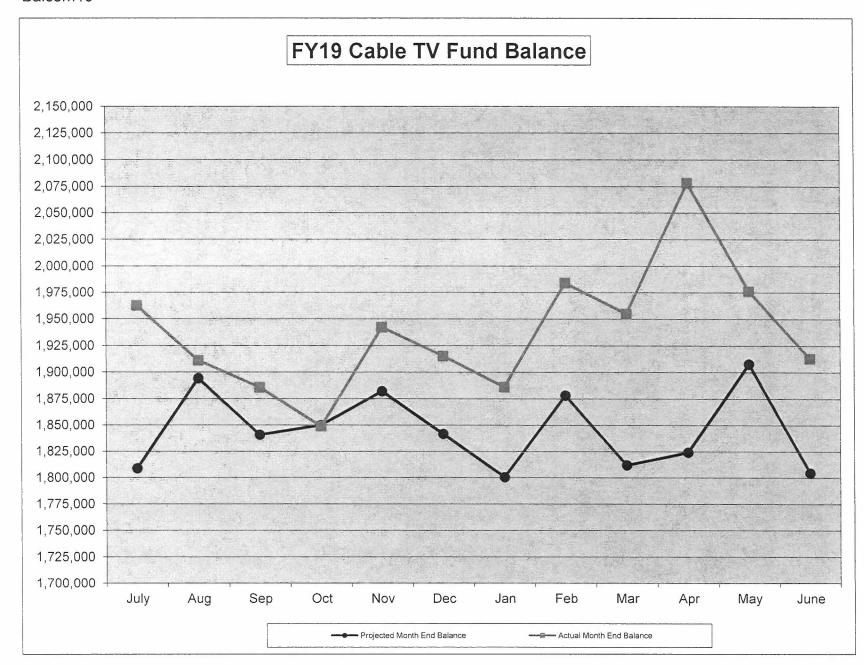


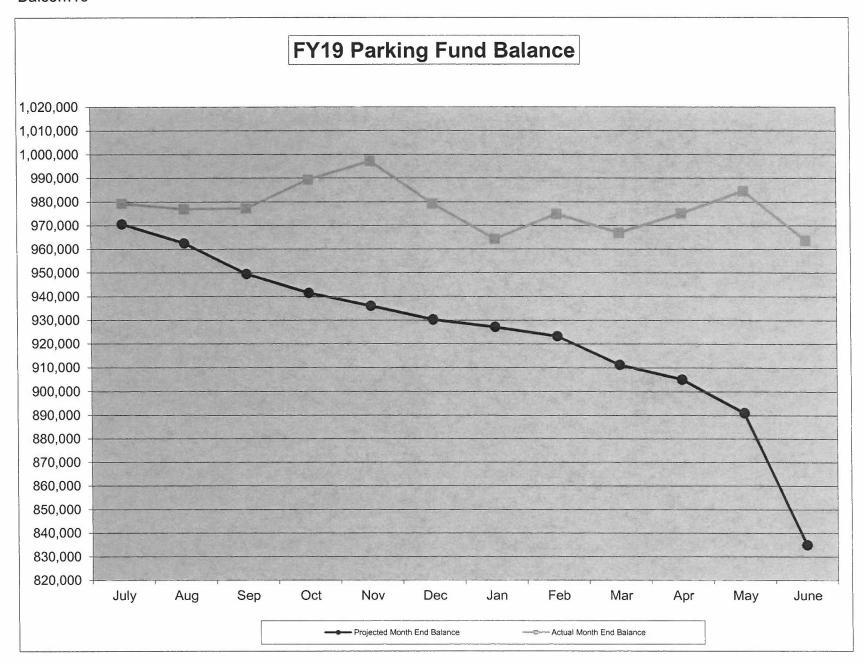


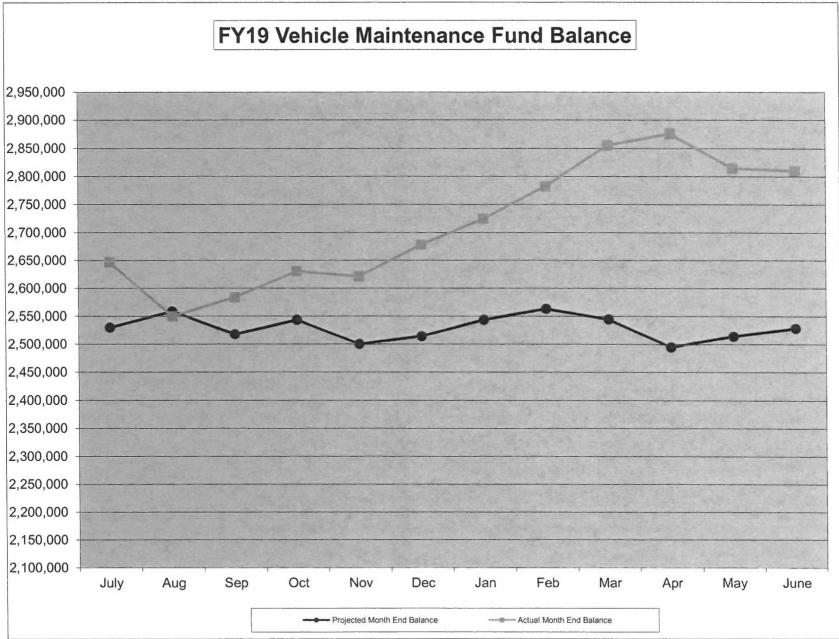









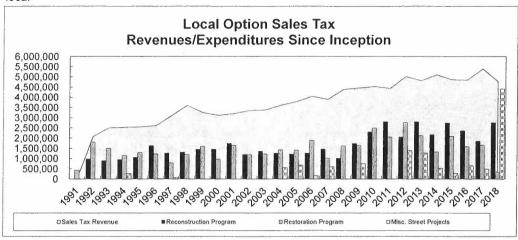













Fiscal Year	Reconstruction Program	Restoration Program	Miscellaneous Street Projects	Sales Tax Revenues
1991	\$0.00	\$437,684.89	\$0.00	\$0.00
1992	979,784.55	1,804,045.18	0.00	2,078,962.00
1993	897,301.04	1,500,348.56	0.00	2,500,578.00
1994	943,792.61	1,151,813.85	273,583.56	2,530,151.00
1995	1,057,097.99	1,291,159.42	0.00	2,544,855.00
1996	1,636,877.73	1,233,942.88	17,576.42	2,613,489.00
1997	1,267,582.42	791,121.28	68,291.62	3,101,207.00
1998	1,316,441.73	1,209,222.58	3,508.38	3,601,487.00
1999	1,454,211.58	1,597,517.54	2,950.00	3,251,023.00
2000	1,462,034.07	972,462.02	0.00	3,113,084.00
2001	1,743,509.14	1,642,681.15	0.00	3,204,731.32
2002	1,198,758.40	1,191,231.11	0.00	3,364,204.32
2003	1,355,115.00	1,221,738.00	0.00	3,375,434.38
2004	1,260,719.01	1,425,492.75	561,260.85	3,614,243.58
2005	1,218,793.00	1,412,145.00	685,644.00	3,785,419.87
2006	1,265,249.62	1,883,783.41	169,503.91	4,046,618.24
2007	1,468,344.00	1,013,987.00	606,931.00	3,898,529.00
2008	1,007,368.57	1,614,104.93	7,261.29	4,383,127.21
2009	1,735,277.04	1,632,419.24	752,152.79	4,456,510.20
2010	2,302,845.33	2,492,333.38	0.00	4,527,385.00
2011	2,802,270.22	2,050,977.39	0.00	4,430,823.00
2012	2,055,765.31	2,770,278.82	1,401,918.53	5,016,803.00
2013	2,802,577.52	2,124,936.73	1,285,193.78	4,810,986.34
2014	2,167,498.93	1,323,339.63	531,413.37	5,105,214.00
2015	2,748,003.24	2,093,647.69	273,554.83	4,860,829.00
2016	2,362,387.24	1,576,358.99	655,932.18	4,844,321.00
2017	1,853,400.60	1,653,842.02	496,426.69	5,397,376.00
2018	2,756,213.23	348,198.33	4,411,782.88	4,770,023.00
Total	\$45,119,219.12	\$41,460,813.77	\$12,204,886.08	\$103,227,414.46

Over the past twenty-seven years, the Street Repair program has expended \$98,784,919 and has received local option sales tax revenue of \$103,227,414. This results in a balance that allows the program to completely cashflow itself. In FY20 reserve funds will be used to finance larger projects, including West 1st Street.



### Cash20/Pensions2

# City of Cedar Falls, Iowa Excess Pension Fund June 1, 2019

Description	Invest. Type	Interest Rate	Maturity Date	Par Value	Annual Interest
Certificate of Deposit Police	CD	1.32%	06/14/19	\$765,000	\$10,098
Certificate of Deposit Police	CD	1.84%	06/16/20	\$1,020,000	\$18,768
Certificate of Deposit Police	CD	2.85%	06/16/21	\$1,150,000	\$32,775
Total Invested				\$2,935,000	\$61,641

# City of Cedar Falls, Iowa Excess Pension Fund June 1, 2019

Description	Invest. Type	Interest Rate	Maturity Date	Par Value	Annual Interest
Certificate of Deposit Fire Certificate of Deposit Fire Certificate of Deposit Fire	CD CD CD	1.32% 1.84% 2.85%	06/14/19 06/16/20 06/16/21	\$717,000 \$595,000 \$1,250,000	\$10,948
Total Invested				\$2,562,000	\$56,037

# Hospital

# City of Cedar Falls, Iowa Hospital Fund June 1, 2019

Description	Invest.	Interest	Maturity	Par	Annual
	Type	Rate	Date	Value	Interest
Certificate of Deposit Certificate of Deposit	CD	1.770%	07/10/19	\$7,000,000	\$123,900
	CD	2.670%	07/10/19	\$1,000,000	\$26,700
TOTAL				\$8,000,000	\$150,600

# THIS PAGE INTENTIONALLY LEFT BLANK FALLS



# FY20 CAPITAL EXPENDITURES <u>GENERAL FUND</u>

	<u>ITEM</u>	AMOUNT	DATE
Mayor			
Mayor	Office Equipment	\$500	04/20
Administrative			
City Administrator	Office Equipment	600	04/20
General	One-time capital project	600,000	07/19-06/20
Finance & Business Operations	<b>3</b>		
Financial Services	Office Equipment	3,500	04/20
Public Records	Office Equipment	1,500	04/20
Community Development			
Administration	Office Equipment	100	04/20
Planning & Comm. Service	Office Equipment	90	04/20
Inspection Services	Office Equipment	750	04/20
Public Works			
Cultural Services	Equipment	4,000	04/20
Cemetery	Structure, Improvement & Building	1,000	04/20
Engineering Services	Levee Maintenance	5,000	04/20
Park	New Park Signage	15,000	04/20
	Prks & Public Land Master Plan	50,000	04/20
	Street Tree Replacement	10,000	04/20
	Emerald Ash Borer	50,000	04/20
	Equipment	15,000	04/20
Public Buildings	Energy Initiatives	25,000	04/20
<u> </u>	Siren Replacement	13,000	04/20
Public Safety Services Fire Operations	AED	15,000	04/20
Police Operations	Ballistic Vests	12,750	04/20
	Lab & Investigative Equip.	10,000	04/20
	Equipment Reserve	9,000	04/20
	In Car Camera	75,000	04/20

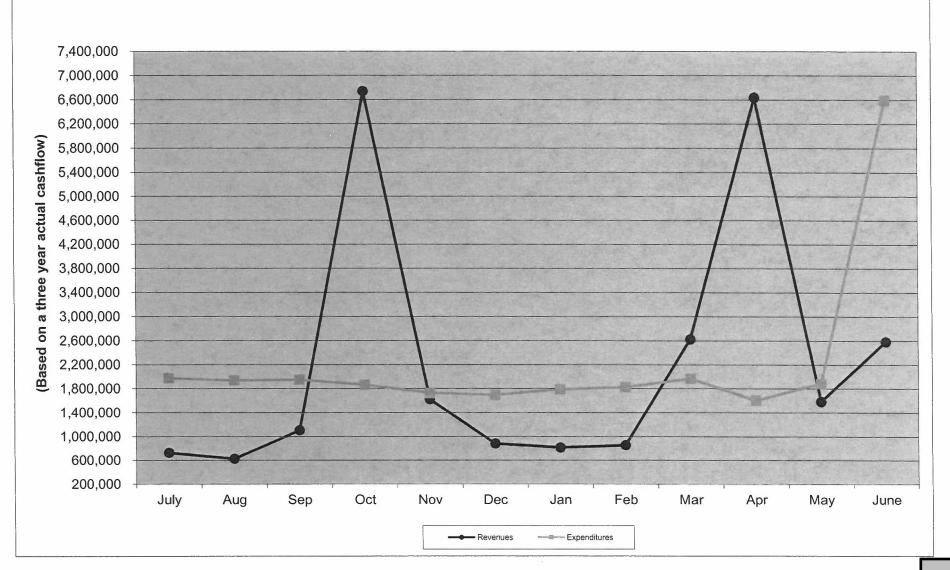
	ITEM	AMOUNT	DATE
Finance & Business Oper	rations		
Cable Television	Studio Improvement	180,000	04/20
Caple Television	Video Switch	110,000	05/19
	Digital Video System	105,000	07/18
Data Dracesing	Business Continuity	7,000	07/19-06/20
Data Processing	Network Upgrades	70,000	04/20
	Computer Installation Program	70,000	04/20
	Document Imaging	6,000	04/20
	Mobile App	1,950	04/20
	Penn Testing	20,000	04/20
	Periir resting		
Parking	Parking Lot Improvements	50,000	04/20
	Electronic Payment Equipment	50,000	04/20
Vehicle Replacement	Equipment Replacement Program	304,000	04/20
GO Bond Fund	Bond Fees	50,000	07/19-06/20
33 23.14 7 4.14	Bunker Gear	30,000	07/19-06/20
	Campus St. Sidewalk Infill	20,000	07/19-06/20
	Capitalized Interest	150,000	07/19-06/20
	Center Street Improvements	450,000	07/19-06/20
	Clay Street Park Drainage	96,500	07/19-06/20
	Cedar Heights Drive Reconstruction	400,000	07/19-06/20
	Greenhill Road Extension	290,000	07/19-06/20
	Hudson Rd. Rec Trail Phase IV	16,000	07/19-06/20
	Infrastructure Oversizing	50,000	07/19-06/20
	Lake St. Trail	395,000	07/19-06/20
	Olive St. Box Culvert	200,000	07/19-06/20
	Peet Tennis Court Renovations	15,000	07/19-06/20
	Project Seeding	25,000	07/19-06/20
	Rownd St. Sidewalk Infill	25,000	07/19-06/20
		40,000	07/19-06/20
	Sidewalk Reconstruction Program	60,000	07/19-06/20
	South Main St. Parking Lot	375,000	07/19-06/20
	Union Rd. Trail Phase II	10,000	07/19-06/20
	W. 20th St. Sidewalk Infill	10,000	07719-00720
TIF Bond Fund	College Hill Maintenance & Improvements	10,000	07/19-06/20
	Comprehensive Plan & Zoning Code Updates	140,000	07/19-06/20
	Downtown Brick Replacement	700,000	07/19-06/20
	Downtown Maintenance & Improvements	10,000	07/19-06/20
	Downtown Streetscape	1,251,200	07/19-06/20 <b>89</b>

	<u>ITEM</u>	<u>AMOUNT</u>	DATE
	Gibson Property Development	200,000	07/19-06/20
	Hwy 58 Interchange	3,748,330	07/19-06/20
	Industrial Park Land Acquisition	4,200,000	07/19-06/20
	Mill Race	33,000	07/19-06/20
	Northern Ind. Park Maintenance	30,000	07/19-06/20
	Prairie Parkway Landscaping	120,000	07/19-06/20
	Ridgeway Ave. Reconstruction	175,000	07/19-06/20
	River Place Development Project	650,000	07/19-06/20
	Ventrue Way Street Extension	67,500	07/19-06/20
	W. 22nd St. Realignment & Expansion	35,000	07/19-06/20
Street Repairs	Street Resurfacing & Reconstruction	4,350,000	07/19-06/20
	Center Street Railroad Crossing	100,000	07/19-06/20
	Seal Coat	100,000	07/19-06/20
	University Avenue	2,000	07/19-06/20
	Walnut Street Bridge Updates	400,000	07/19-06/20
	West 1st St.	2,410,800	07/19-06/20
Capital Projects	Center Street Improvments (Flood Reserve)	375,000	07/19-06/20
	Code Enforcement, Property Clean-up, Condemnation	40,000	07/19-06/20
	Northern Cedar Falls Landscaping Improvements	25,000	07/19-06/20
	Property Buyouts	70,000	07/19-06/20
	Public Safety Building	369,630	04/20
	Downtown TIF SSMID Reimbursement	25,030	07/19-06/20
Community Center	Equipment	500	07/19-06/20
Community Development			
Storm Water	Infrastructure Oversizing	30,000	07/19-06/20
	Campus Street Box Culvert	50,000	07/19-06/20
	Cedar Heights Storm Sewer	125,000	07/19-06/20
	Olive St. Culvert	110,000	07/19-06/20
	Permeable Alley	85,000	07/19-06/20
	Streambank Stabilization	30,000	07/19-06/20
	University Ave. Bioretention	25,000	07/19-06/20
	Comprehensive Watershed Assess	55,000	07/19-06/20
	Erosion Control	75,000	07/19-06/20
Tourism & Visitors	Building Reserve	21,880	07/19-06/20
	Building Loan Repayment	10,000	07/19-06/20
	Complex Improvements	10,000	07/19-06/20 <b>90</b>

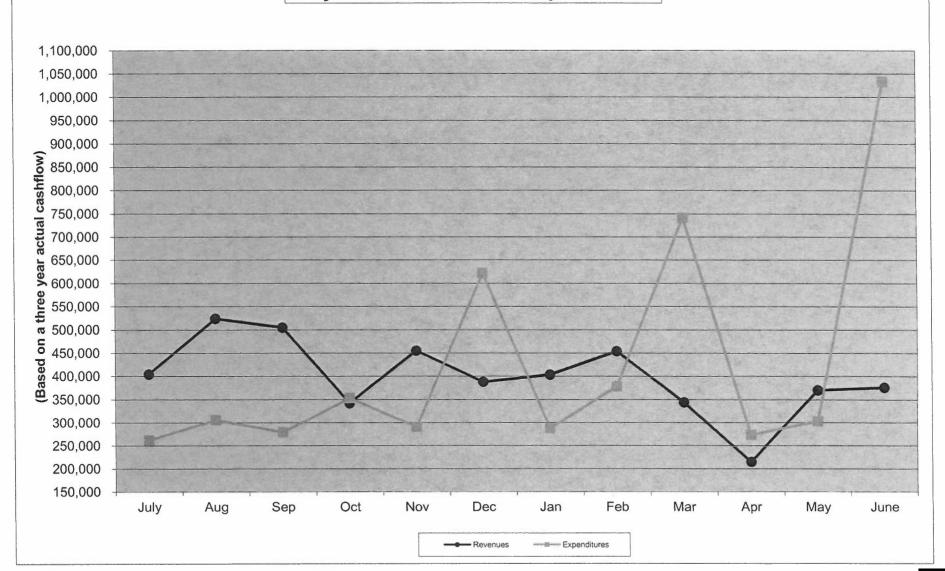
	<u>ITEM</u>	<u>AMOUNT</u>	DATE
	Bike on-street Signage	5,000	07/19-06/20
	Tuck Pointing Visitor Center	2,000	07/19-06/20
	Equipment	2,200	07/19-06/20
Capital Reserves	Birdsall Landscape Repairs	15,000	07/19-06/20
	Fuel System Upgrade	80,000	07/19-06/20
	Pheasant Ridge Cart Path Renovation	20,000	07/19-06/20
	Pheasant Ridge Complex Parking	6,000	07/19-06/20
	Pheasant Ridge Water & Sewer Ext.	70,000	07/19-06/20
	Rec - Locker Rooms	500,000	07/19-06/20
	Falls - Brick Walls	200,000	07/19-06/20
	Falls - Robotic Pool Cleaners	18,000	07/19-06/20
	Falls - Restroom	100,000	07/19-06/20
	Falls - Wood	10,000	07/19-06/20
	Hearst - Air Conditioning Unit	10,000	07/19-06/20
Public Works			
Causa Dantal			
Sewer Rental	Clinting Evicting Sanitary Sowers	100,000	04/20
Sewer Section	Slipline Existing Sanitary Sewers	30,000	04/20
	Sewer Line Repairs Infrastructure Oversizing	30,000	04/20
	Annual Street Repair-Sewer	350,000	04/20
	Oak Park Sewer Replacement	290,000	04/20
	Sewer Collection Expansion Study	50,000	04/20
·	Water Line Extensions	100,000	04/20
	I/I Reduction Project	25,000	04/20
	171 Neduction 1 Toject		
Water Reclamation	Facility Plan Master Update	50,000	04/20
	Equipment	530,000	04/20
Sew. Rev. Bond Fund	Plant Digester Rehabilitation	1,600,000	07/19-06/20
Refuse	Tanantas Tuochos	70,000	04/20
Refuse	Transfer Tractor Leaf vacuum Truck	200,000	04/20
	Grapple Loader Truck	150,000	04/20
	Lloyd Ln. Recycling	125,000	04/20
Obsert Occupies the Fig. 1			
Street Construction Fund	Asphalt/Seal Coat	50,000	07/19-06/20
Street Construction	University Avenue	144,700	07/19-06/20
	Cemetery Road	25,000	07/19-06/20
	Cemetery Moad	20,000	91

		<u>ITEM</u>	<b>AMOUNT</b>	DATE
	Bridge Inspections/Repairs		55,000	07/19-06/20
	Permeable Alley		175,000	07/19-06/20
	Annual Resurfacing		100,000	07/19-06/20
	Fleet Washbay		40,000	07/19-06/20
	Asphalt Alley Paving		55,000	07/19-06/20
	Traffic Planning		50,000	07/19-06/20
	Dump Truck Refurbish		40,000	04/20
	Endloader		190,000	04/20
	1 Ton Truck/Spreader		75,000	04/20
	Dumptruck/plow		160,000	04/20
	Crack Seal Equipment		80,000	04/20
	Trench Shoring Equipment		15,000	04/20
Traffic Operations	Signalized Intersection Upgrade	e	200,000	04/20
Vehicle Maintenance				
	Vehicle Locators		25,000	07/19-06/20
	Refurbish Vehicles		30,000	07/19-06/20

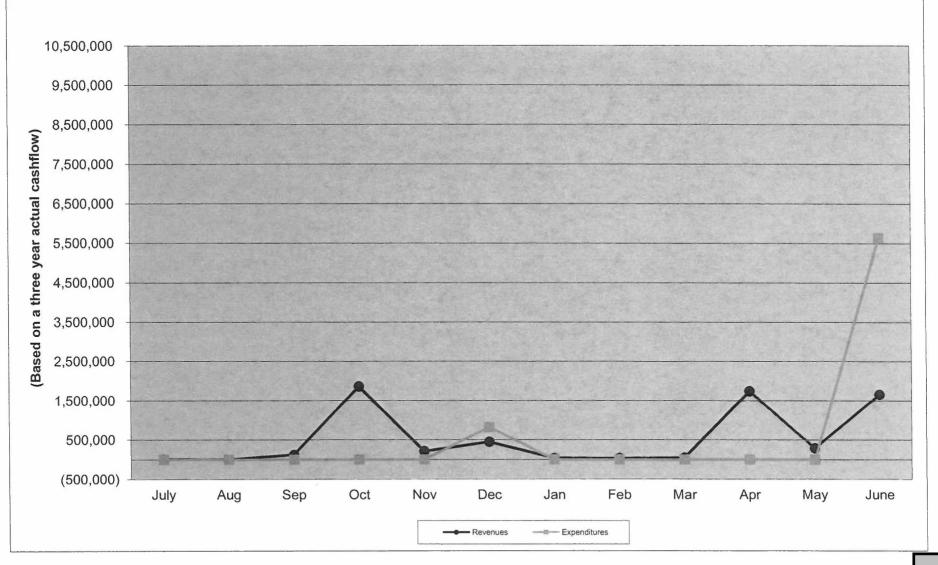
# FY20 General Fund Projected Revenues and Expenditures



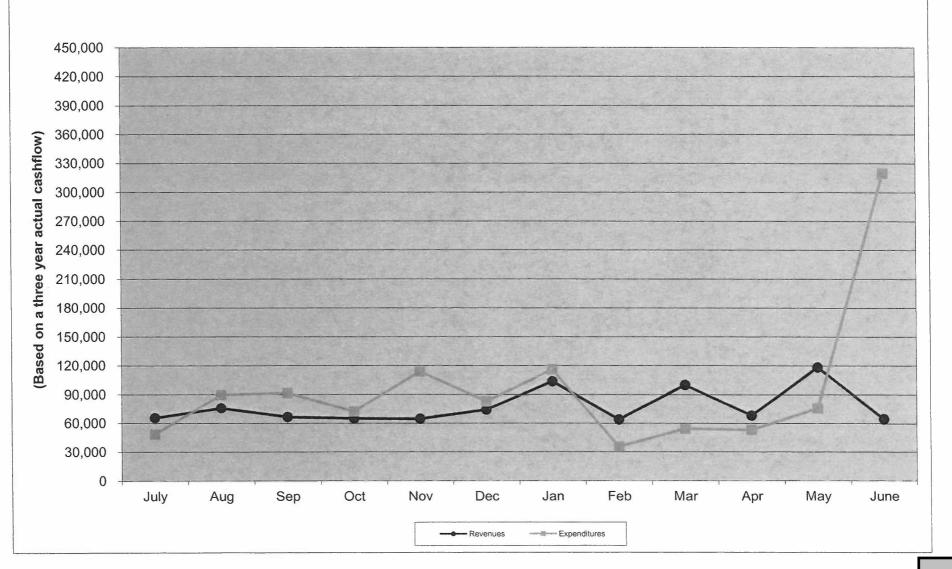
# FY20 Street Construction Fund Projected Revenues & Expenditures



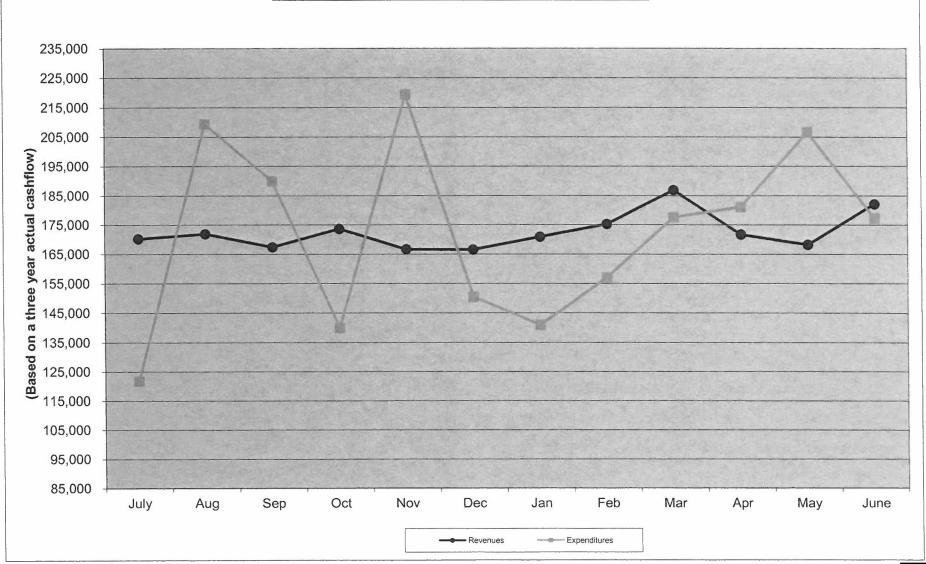
# FY20 Debt Service Fund Projected Revenues & Expenditures



# FY20 Storm Water Fund Projected Revenues and Expenditures











				VEH	ICLE REPLACEMENT PRO	GRAM FOR	2019-2020	
					FY19			
PR	19	ADM	VM00592	AD02	DODGE CARAVAN	NEW	22,564	VRF - 22,564 (ADM)
OTAL	FY19	FBO			, 101		22,564	
PR	19	WRF			UTILITY TRUCK	NEW	30,000	WRF - 30,000 (WRF)
OTAL	FY19	CD					30,000	
OV	18	FIRE	PS00179	501	RESCUE PUMP APPARATUS	NEW	520,703	GO - 520,703 (FIRE)
ALL	18	POL	VM00586	PD	FORD EXPLORER	NEW	40,446	VRF - 40,446 (POL)
PR	19	POL	VM00593	PD	FORD EXPLORER	NEW	40,802	VRF - 45,802 (POL)
PR	19	POL	VM00591	PD	FORD FUSION	USED	12,329	VRF - 12,329 (POL)
OTAL	FY19	PS					614,280	
OV	18	STR	PW03179	276	2 TON DUMPTRUCK/PLOW/SPREADE	NEW	150,299	STR - 150,299 (STR)
OV	18	STR	PW03178	269	2 TON DUMPTRUCK/PLOW/SPREADE	NEW	150,299	STR - 150,299 (STR)
PR	19	REF	PW03185	301	1/2 TON PICKUP	NEW/USED	29,109	REF - 29,109 (REF)
PR	19	REF			AUTOMATED SIDE LOADER (LABRIE)	NEW	200,844	REF - 200,844 (REF)
UL	18	PARK/CEM	PW03178		MOWER WITH DECK	NEW	16,698	VRF - 16,698 (PARK/CEM)
UL	18	PARK/CEM	VM00581		KUBOTA TRACTOR	NEW	42,365	VRF - 42,365 (PARK/CEM)
UL	18	PARK/CEN	VM00584		ZERO TURN MOWER	NEW	8,803	VRF - 8,803 (PARK/CEM)
UL	18	PARK/CEN	VM00585	296	SKIDLOADER	NEW	52,444	VRF - 52,444 (VRF)
UL	18	PARK/CEV	VM00582	2159	BRUSH CHIPPER	NEW	49,050	VRF - 49,050 (VRF)
OTAL	FY19	МОР					699,911	
					FY20			
PR	20	ENG		114	F150 SURVEY VEHICLE	NEW/USED	30,000	VRF - 30,000 (VRF)
OTAL	FY20	FBO		,			30,000	
.PR	20	WRF			HYDRO/JET TRUCK	NEW	400,000	WRF -400,000 (WRF)
\PR	20	WRF			SLUDGE TRUCK	NEW	100,000	WRF - 100,000 (WRF)

OTAL	FY20	CD	*			500,000	
PR	20	POL	PD	POLICE INTERCEPTOR SUV	NEW	50,000	VRF - 50,000 (POL)
\PR	20	POL	PD	POLICE INTERCEPTOR SUV	NEW	50,000	VRF - 50,000 (POL)
\PR	20	POL	PD	POLICE INTERCEPTOR SUV	NEW	50,000	VRF - 50,000 (POL)
OTAL	FY20	PS			7411-19	150,000	
PR	20	STR		2 TON DUMPTRUCK/PLOW/SPREADE	NEW	160,000	STR - 160,000 (STR)
APR .	20	STR	2162	ENDLOADER	NEW	190,000	STR - 190,000 (STR)
APR	20	STR		1 TON - PLOW/SPREADER	NEW	75,000	STR - 75,000 (STR)
\PR	20	STR		CRACK SEAL EQUIPMENT	NEW	80,000	STR - 80,000 (STR)
\PR	20	REF		LEAF VACUUM TRUCK	NEW	200,000	REF- 200,000 (REF)
\PR	20	REF		TRANSFER TRACTOR	NEW	70,000	REF - 70,000 (REF)
\PR	20	REF		GRAPPLE LOADER TRUCK	NEW	150,000	REF - 150,000 (REF)
\PR	20	PARK	2101	3/4 TON PICKUP (SUPERVISOR)	NEW/USED	30,000	VRF - 30,000 (VRF)
\PR	20	PARK		60" ZERO TURN ROW MOWER DIESE	NEW	16,000	VRF - 16,000 (VRF)
APR	20	PARK		72" FRONT MOUNT ROW MOWER	NEW	22,000	VRF - 22,000 (VRF)
APR	20	CEM		40" ZERO TURN	NEW	9,000	VRF - 9,000 (VRF)
APR	20	CEM		TRUCKSTER	NEW/USED	28,000	VRF - 28,000 (VRF)
APR	20	REC		BALL FIELD GROOMER	NEW/USED	12,000	VRF - 12,000 (VRF)
APR	20	REC		AQUATIC CNTR TRUCKSTER	NEW/USED	7,000	VRF - 7,000 (VRF)
TOTAL	FY20	МОР				1,049,000	
			TOTAL	FOR EACH FUNDING SOURCE			
			VRF - V	EHICLE RENTAL FEES		589,501	
			STR - S	TREET FUND		805,598	
			GO - GI	ENERAL OBLIGATION BONDS		520,703	
			WRF - V	WATER REC		530,000	
			REF - F	REFUSE FUND		649,953	
			TOTAL			3,095,755	5



Daily Invoices for Council Meeting 6/17/19

ACCOUNT ACTIVITY LISTING

ACCOUNTING PERIOD 11/2019

PREPARED 06/13/2019, 12:10:46 PROGRAM GM360L

ITY OF C	GM360L EDAR FALLS			ACCOUNTING FE	KIOD 11/2013
ROUP P	O ACCTGTRANSACTION			******************	CURRENT
NBR NB	R PER. CD DATE NUMBI		DEBITS	CREDITS	BALANCE POST DT
	GENERAL FUND -441.64-02 INSURANCE / HEALTH	INS. REIMBURSEMENT			
1847	11/19 AP 05/31/19 0004385 HEALTH INS. REIMBURSEMENT	ADVANTAGE ADMIN-SECT.105	53.30		06/04/19
1847	11/19 AP 05/03/19 0004381 HEALTH INS. REIMBURSEMENT	ADVANTAGE ADMIN-SECT.105	66.12		06/04/19
	ACCOUNT TOTA	AL	119.42	.00	119.42
101-1028	-441.64-02 INSURANCE / HEALTH	INS. REIMBURSEMENT			
1847	11/19 AP 05/31/19 0004385 HEALTH INS. REIMBURSEMENT	ADVANTAGE ADMIN-SECT, 105	9.40		06/04/19
1847	11/19 AP 05/31/19 0004385 HEALTH INS. REIMBURSEMENT	ADVANTAGE ADMIN-SECT.105	6.11		06/04/19
1847	11/19 AP 05/24/19 0004384 HEALTH INS. REIMBURSEMENT	ADVANTAGE ADMIN-SECT.105	169.20		06/04/19
1847	11/19 AP 05/10/19 0004382 HEALTH INS. REIMBURSEMENT	ADVANTAGE ADMIN-SECT.105	7.29		06/04/19
	ACCOUNT TOTA	AL	192.00	.00	192.00
101-1028	_441 83_05 TRANSPORTATION&EDIG	CATION / TRAVEL (FOOD/MILEAGE/LOD)			
1930	12/19 AP 05/14/19 0392963 RMB:TRAVEL-MNG.HR WRKSHP.		166.62		06/03/19
	ACCOUNT TOTA	AL	166.62	00	166.62
101-1028	-441.89-17 MISCELLANEOUS SERV	ICES / BANK SERVICE CHARGES			
1847	11/19 AP 05/31/19 0004393 COLLINS INCOMING WIRE	FARMERS STATE BANK CD 57864	12.00		06/04/19
1847	11/19 AP 05/31/19 0004394 OUTGOING WIRE	FARMERS STATE BANK BOND PRINCIPAL PAYMENT	20.00		06/04/19
1847	11/19 AP 05/22/19 0004392 VOYA OUTGOING WIRE	FARMERS STATE BANK 05/24/19 PAYROLL	20.00		06/04/19
1847	11/19 AP 05/08/19 0004391 VOYA OUTGOING WIRE	· ·	20.00		06/04/19
	ACCOUNT TOTA	AL	72.00	.00	72.00
101-1028	-441.89-81 MISCELLANEOUS SERV	ICES / CAFETERIA PLAN			
2010	12/19 AP 06/10/19 0393037 CAFE.AMIN.FEE-3RD QTR'19	·	1,296.30		06/13/19
	ACCOUNT TOTA	AL	1,296.30	. 00	1,296.30

101-1060-423.64-02 INSURANCE / HEALTH INS. REIMBURSEMENT

# PREPARED 06/13/2019, 12:10:46 ACCOUNT ACTIVITY LISTING PAGE 2 PROGRAM GM360L ACCOUNTING PERIOD 11/2019

CITY OF CEDAR FALLS GROUP PO ACCTG ----TRANSACTION----NBR NBR PER. CD DATE NUMBER DESCRIPTION DEBITS CREDITS ---- POST DT ----FUND 101 GENERAL FUND 101-1060-423.64-02 INSURANCE / HEALTH INS. REIMBURSEMENT continued 11/19 AP 05/03/19 0004381 ADVANTAGE ADMIN-SECT.105 16.27 06/04/19 HEALTH INS. REIMBURSEMENT ACCOUNT TOTAL 16.27 .00 16.27 101-1060-423.71-01 OFFICE SUPPLIES / OFFICE SUPPLIES 12/19 AP 05/20/19 0392979 ACCENT LASER SERVICE, INC. 259.90 05/31/19 TONER 12/19 AP 05/20/19 0393010 STOREY KENWORTHY 75.10 05/31/19 1882 POSTAGE METER LABELS 12/19 AP 05/15/19 0393010 STOREY KENWORTHY 357.40 05/31/19 1882 COPY PAPER 12/19 AP 05/13/19 0393010 STOREY KENWORTHY 73.70 05/31/19 1882 TAPE, REMOVABLE TAPE, POP-UP STICKY NOTES ULINE, INC. 73.23 05/31/19 1882 12/19 AP 05/10/19 0393012 PACKING TAPE 05/31/19 1882 12/19 AP 05/09/19 0393010 STOREY KENWORTHY 36.68 PERMANENT MARKERS 12/19 AP 05/03/19 0392979 ACCENT LASER SERVICE, INC. 94.95 05/31/19 1882 TONER 12/19 AP 04/25/19 0393010 STOREY KENWORTHY 19.95 05/31/19 1882 DISH SOAP REFILL 990.91 · 00 990.91 ACCOUNT TOTAL 101-1060-423.72-99 OPERATING SUPPLIES / POSTAGE 12/19 AP 05/21/19 0392983 BAKER & TAYLOR BOOKS 14.39 05/31/19 1895 SHIPPING CHARGE 632.31 05/31/19 12/19 AP 05/03/19 0393007 PURCHASE POWER POSTAGE METER 16.91 05/31/19 12/19 AP 05/01/19 0392993 FEDERAL EXPRESS 1882 SHIPPING COST 2 SHIP DVDS FOR REPAIR 12/19 AP 04/23/19 0392983 BAKER & TAYLOR BOOKS 11.12 05/31/19 1882 SHIPPING CHARGE 674.73 ₩00 674.73 ACCOUNT TOTAL 101-1060-423.81-01 PROFESSIONAL SERVICES / PROFESSIONAL SERVICES 12/19 AP 05/01/19 0393013 UNIQUE MANAGEMENT SERVICES IN 05/31/19 80.55 1882 COLLECTION FEES .00 80.55 ACCOUNT TOTAL 80.55 101-1060-423.85-01 UTILITIES / UTILITIES 1882 12/19 AP 05/05/19 0392987 CEDAR FALLS UTILITIES 3,566.34 05/31/19

#### ACCOUNT ACTIVITY LISTING PAGE 3 ACCOUNTING PERIOD 11/2019

PREPARED 06/13/2019, 12:10:46 PROGRAM GM360L CITY OF CEDAR FALLS

NBR NBR	ACCTGTRANSACTION PER. CD DATE NUMBER	DESCRIPTION	DEBITS	CREDITS	CURRENT BALANCE POST DT
	ENERAL FUND 423.85-01 UTILITIES / UTILITIE LIBRARY UTILITIES	S	continued		
	ACCOUNT TOTAL		3,566.34	.00	3,566.34
101-1060-	423.86-01 REPAIR & MAINTENANCE	/ REPAIR & MAINTENANCE			
1895	12/19 AP 05/24/19 0392980 COPIER CONTRACT		478.12		05/31/19
1882	12/19 AP 05/17/19 0392990 FIRST AID SUPPLIES	CINTAS FIRST AID & SAFETY	98.68		05/31/19
1882	12/19 AP 05/14/19 0393001 NEOPOST METER RENTAL	NEOPOST USA INC 05/14/19-08/13/19	149.85		05/31/19
1882	12/19 AP 05/13/19 0393010 FABRIC BANDAGES	STOREY KENWORTHY	3.88		05/31/19
1882	12/19 AP 05/13/19 0393010 PURELL SANITIZER FOAM	STOREY KENWORTHY REFILL	91,94		05/31/19
1847	11/19 AP 05/02/19 0004407 APRIL CREDIT CARD FEES	PROFESSIONAL SOLUTIONS	93.13		06/04/19
1882	12/19 AP 04/29/19 0393006 PSTGE MTR RNTL(1STOTR'19)	PITNEY BOWES GLOBAL 2/28/19-5/29/19	165.00		05/31/19
1882	12/19 AP 04/24/19 0392980 COPIER CONTRACT	ADVANCED SYSTEMS, INC. 014-1337373-000	856.98		05/31/19
1882	12/19 AP 04/23/19 0392990 FIRST AID SUPPLIES	CINTAS FIRST AID & SAFETY	37.53		05/31/19
	ACCOUNT TOTAL		1,975.11	.00	1,975.11
101-1060-	423.89-34 MISCELLANEOUS SERVIC	ES / ENDOWMENT SUPPORTED PROG.			
	12/19 AP 05/22/19 0392999 BUILDING FUND 2 RMB		15,700.00		05/31/19
1882	12/19 AP 05/20/19 0392989 BERG 2 RMB SLP 19: SLP		154.20		05/31/19
1882	12/19 AP 05/08/19 0393000 BERG 2 RMB SLP 19: STAGE	MICHALICEK, MIKE RENTAL	500.00		05/31/19
1882	12/19 AP 05/06/19 0392981 RAY 2 RMB MURDER MYSTERY	ALPHA PSI OMEGA/THETA ALPHA P HONORARIUM 4 DIR., ACTORS	500.00		05/31/19
1882	12/19 AP 05/06/19 0393011 RAY 2 RMB COSTUMES/PROPS/	STRAYER-WOOD THEATRE SCENERY RENTAL	110.00		05/31/19
1882	12/19 AP 05/03/19 0392985 RAY 2 RMB LITCON 19	BIG BUTTON PHOTO BOOTH PHOTO BOOTH	600.00		05/31/19
1882	12/19 AP 05/03/19 0393003 BERG 2 RMB SLP 19:	NISSEN, THOMAS MINECRAFT	2,125.00		05/31/19
1882	12/19 AP 04/30/19 0392986 FOTL:CO-LAB WACOM INTUOS	CDW GOVERNMENT, INC. COMP. ACCESSORY	763.90		05/31/19
PROJECT# 1882	: 032025 12/19 AP 04/29/19 0392986 FOTL:CO-LAB USB-C ADAPT.,		565.55		05/31/19
PROJECT#		ADUD, CADDBOAVER			

### PREPARED 06/13/2019, 12:10:46 ACCOUNT ACTIVITY LISTING PAGE 4 PROGRAM GM360L ACCOUNTING PERIOD 11/2019

CITY OF CEDAR FALLS GROUP PO ACCTG ----TRANSACTION----CREDITS NBR NBR PER. CD DATE NUMBER DESCRIPTION DEBITS ----- POST DT ----FUND 101 GENERAL FUND 101-1060-423.89-34 MISCELLANEOUS SERVICES / ENDOWMENT SUPPORTED PROG. continued 21,018.65 . 00 ACCOUNT TOTAL 21,018.65 101-1061-423.71-11 OFFICE SUPPLIES / TECHNICAL PROCESSING SUPP 12/19 AP 05/13/19 0393010 STOREY KENWORTHY 11.94 05/31/19 1882 RUBBER BANDS 1882 12/19 AP 05/10/19 0393012 ULINE, INC. 67.17 05/31/19 LABEL PROTECTION TAPE 54.03 05/31/19 1882 12/19 AP 04/25/19 0392992 DEMCO, INC BOOK GLUE 133.14 .00 133.14 ACCOUNT TOTAL 101-1061-423.89-20 MISCELLANEOUS SERVICES / ADULT BOOKS 12/19 AP 05/21/19 0392983 BAKER & TAYLOR BOOKS 81.15 05/31/19 1882 ADULT BOOKS 1895 12/19 AP 05/21/19 0392983 BAKER & TAYLOR BOOKS 139.99 05/31/19 ADULT BOOKS 327.66 05/31/19 12/19 AP 05/20/19 0392983 BAKER & TAYLOR BOOKS 1882 ADULT BOOKS 19.95 05/31/19 1882 12/19 AP 05/20/19 0392997 LECLAIRE COMMUNITY LIBRARY ADULT BOOKS 12/19 AP 05/17/19 0392983 BAKER & TAYLOR BOOKS 255.88 05/31/19 1882 ADULT BOOKS 12/19 AP 05/13/19 0392983 BAKER & TAYLOR BOOKS 336.96 05/31/19 1882 ADULT BOOKS 05/31/19 BAKER & TAYLOR BOOKS 203.21 1882 12/19 AP 05/09/19 0392983 ADULT BOOKS BAKER & TAYLOR BOOKS 531.08 05/31/19 1882 12/19 AP 05/06/19 0392983 ADULT BOOKS BAKER & TAYLOR BOOKS 28.53 05/31/19 12/19 AP 05/02/19 0392983 1882 ADULT BOOKS 92.40 05/31/19 12/19 AP 05/01/19 0392983 BAKER & TAYLOR BOOKS 1882 ADULT BOOKS 382.24 05/31/19 1882 12/19 AP 04/29/19 0392983 BAKER & TAYLOR BOOKS ADULT BOOKS 415.79 05/31/19 BAKER & TAYLOR BOOKS 1882 12/19 AP 04/26/19 0392983 ADULT BOOKS 12/19 AP 04/23/19 0392983 1882 BAKER & TAYLOR BOOKS 11.92 05/31/19 ADULT BOOKS 12/19 AP 04/22/19 0392983 BAKER & TAYLOR BOOKS 382.22 05/31/19 1882 ADULT BOOKS 15.11 05/31/19 1882 12/19 AP 04/22/19 0392983 BAKER & TAYLOR BOOKS ADULT BOOKS 1882 12/19 AP 04/19/19 0392983 BAKER & TAYLOR BOOKS 31.17 05/31/19

3,255.26

... 00

3,255.26

ADULT BOOKS

ACCOUNT TOTAL

# PREPARED 06/13/2019, 12:10:46 ACCOUNT ACTIVITY LISTING PAGE 5 PROGRAM GM360L ACCOUNTING PERIOD 11/2019

CITY OF CEDAR FALLS

\_\_\_\_\_\_\_ GROUP PO ACCTG ----TRANSACTION----CREDITS BALANCE DEBITS NBR NBR PER. CD DATE NUMBER DESCRIPTION POST DT ----FUND 101 GENERAL FUND 101-1061-423.89-21 MISCELLANEOUS SERVICES / YOUNG ADULT BOOKS 39.72 05/31/19 12/19 AP 05/17/19 0392983 BAKER & TAYLOR BOOKS YOUNG ADULT BOOKS 13.99 05/31/19 12/19 AP 05/13/19 0392983 BAKER & TAYLOR BOOKS 1882 YOUNG ADULT BOOKS 112.64 05/31/19 1882 12/19 AP 05/09/19 0392983 BAKER & TAYLOR BOOKS YOUNG ADULT BOOKS 05/31/19 BAKER & TAYLOR BOOKS 76.72 1882 12/19 AP 05/06/19 0392983 YOUNG ADULT BOOKS 411.64 05/31/19 12/19 AP 05/02/19 0392983 BAKER & TAYLOR BOOKS 1882 YOUNG ADULT BOOKS 05/31/19 12/19 AP 05/01/19 0392983 12.34 BAKER & TAYLOR BOOKS 1882 YOUNG ADULT BOOKS 8.39 05/31/19 BAKER & TAYLOR BOOKS 1882 12/19 AP 04/22/19 0392983 YOUNG ADULT BOOKS 05/31/19 294.90 12/19 AP 04/19/19 0392983 BAKER & TAYLOR BOOKS 1882 YOUNG ADULT BOOKS .00 970.34 ACCOUNT TOTAL 970.34 101-1061-423.89-22 MISCELLANEOUS SERVICES / YOUTH BOOKS 05/31/19 37.56 12/19 AP 05/21/19 0392983 BAKER & TAYLOR BOOKS 1882 YOUTH BOOKS 05/31/19 27.98 12/19 AP 05/20/19 0392983 BAKER & TAYLOR BOOKS 1882 YOUTH BOOKS 05/31/19 66.56 BAKER & TAYLOR BOOKS 1882 12/19 AP 05/17/19 0392983 YOUTH BOOKS 05/31/19 35.19 1882 12/19 AP 05/13/19 0392983 BAKER & TAYLOR BOOKS YOUTH BOOKS 12/19 AP 05/09/19 0392983 765.37 05/31/19 1882 BAKER & TAYLOR BOOKS YOUTH BOOKS 82.94 05/31/19 1882 12/19 AP 05/09/19 0392983 BAKER & TAYLOR BOOKS YOUTH BOOKS 05/31/19 33.48 1882 12/19 AP 05/06/19 0392983 BAKER & TAYLOR BOOKS YOUTH BOOKS 05/31/19 12/19 AP 05/02/19 0392983 BAKER & TAYLOR BOOKS 51.20 1882 YOUTH BOOKS 149.37 05/31/19 1882 12/19 AP 05/01/19 0392983 BAKER & TAYLOR BOOKS YOUTH BOOKS 05/31/19 61.89 1882 12/19 AP 04/29/19 0392983 BAKER & TAYLOR BOOKS YOUTH BOOKS 123.26 05/31/19 1882 12/19 AP 04/26/19 0392983 BAKER & TAYLOR BOOKS YOUTH BOOKS 05/31/19 39.95 1882 12/19 AP 04/26/19 0392998 LIBRARY IDEAS, LLC YOUTH BOOKS 17.96 05/31/19 1882 12/19 AP 04/22/19 0392983 BAKER & TAYLOR BOOKS YOUTH BOOKS 05/31/19 208.51 12/19 AP 04/22/19 0392983 BAKER & TAYLOR BOOKS 1882 YOUTH BOOKS

### PREPARED 06/13/2019, 12:10:46 ACCOUNT ACTIVITY LISTING PAGE 6 PROGRAM GM360L ACCOUNTING PERIOD 11/2019

CITY OF CEDAR FALLS GROUP PO ACCTG ----TRANSACTION----DEBITS BALANCE NBR NBR PER. CD DATE NUMBER DESCRIPTION CREDITS \_\_\_\_\_ POST DT ----FUND 101 GENERAL FUND 101-1061-423.89-22 MISCELLANEOUS SERVICES / YOUTH BOOKS continued 05/31/19 12/19 AP 04/19/19 0392983 BAKER & TAYLOR BOOKS 21.36 YOUTH BOOKS 1,722.58 ...00 1,722.58 ACCOUNT TOTAL 101-1061-423.89-23 MISCELLANEOUS SERVICES / LARGE PRINT BOOKS 67.17 05/31/19 12/19 AP 05/08/19 0392995 CENGAGE LEARNING INC 1882 LARGE PRINT BOOKS 12/19 AP 05/07/19 0392995 CENGAGE LEARNING INC 18.89 05/31/19 1882 LARGE PRINT BOOKS 50.29 05/31/19 1882 12/19 AP 05/06/19 0392983 BAKER & TAYLOR BOOKS LARGE PRINT BOOKS CENGAGE LEARNING INC 42.00 05/31/19 1882 12/19 AP 05/06/19 0392995 LARGE PRINT BOOKS CENTER POINT LARGE PRINT 46.74 05/31/19 1882 12/19 AP 05/01/19 0392988 LARGE PRINT BOOKS 05/31/19 1882 12/19 AP 04/29/19 0392995 CENGAGE LEARNING INC 20.30 LARGE PRINT BOOKS .00 245.39 245.39 ACCOUNT TOTAL 101-1061-423.89-24 MISCELLANEOUS SERVICES / ADULT AUDIO 05/31/19 256.20 12/19 AP 05/21/19 0393005 OVERDRIVE, INC. 1882 ADULT EBOOKS 107.22 05/31/19 12/19 AP 05/20/19 0392983 BAKER & TAYLOR BOOKS 1882 ADULT CD BOOKS 8.07 05/31/19 12/19 AP 05/20/19 0392984 BAKER & TAYLOR ENTERTAINMENT 1882 ADULT CD MUSIC 434.93 05/31/19 1882 12/19 AP 05/10/19 0392994 FINDAWAY WORLD LLC ADULT AUDIO 12/19 AP 05/09/19 0392984 05/31/19 BAKER & TAYLOR ENTERTAINMENT 19.82 1882 ADULT CD MUSIC 05/31/19 BAKER & TAYLOR ENTERTAINMENT 25.69 1882 12/19 AP 05/09/19 0392984 ADULT CD MUSIC 10.28 05/31/19 1882 12/19 AP 05/08/19 0392984 BAKER & TAYLOR ENTERTAINMENT ADULT CD MUSIC 12/19 AP 05/06/19 0392983 BAKER & TAYLOR BOOKS 68.73 05/31/19 1882 ADULT CD BOOKS 27.90 05/31/19 BAKER & TAYLOR ENTERTAINMENT 1882 12/19 AP 05/06/19 0392984 ADULT CD MUSIC 05/31/19 382.99 1882 12/19 AP 05/06/19 0393005 OVERDRIVE, INC. ADULT EBOOKS RECORDED BOOKS, LLC. 36.00 05/31/19 1882 12/19 AP 05/03/19 0393008 ADULT CD BOOKS 05/31/19 1882 12/19 AP 05/02/19 0392984 BAKER & TAYLOR ENTERTAINMENT 8.81 ADULT CD MUSIC BAKER & TAYLOR BOOKS 10.99 05/31/19 1882 12/19 AP 05/01/19 0392983

### PREPARED 06/13/2019, 12:10:46 ACCOUNT ACTIVITY LISTING PAGE 7 PROGRAM GM360L ACCOUNTING PERIOD 11/2019

CITY OF CEDAR FALLS GROUP PO ACCTG ----TRANSACTION----DEBITS CREDITS NBR NBR PER. CD DATE NUMBER DESCRIPTION \_\_\_\_\_\_POST DT ----FUND 101 GENERAL FUND 101-1061-423.89-24 MISCELLANEOUS SERVICES / ADULT AUDIO continued ADULT CD BOOKS 05/31/19 174.00 12/19 AP 04/30/19 0393005 OVERDRIVE, INC. ADULT EBOOKS 05/31/19 12/19 AP 04/30/19 0393008 RECORDED BOOKS, LLC. 35.99 1882 ADULT CD BOOKS 12/19 AP 04/29/19 0392984 BAKER & TAYLOR ENTERTAINMENT 116.83 05/31/19 1882 ADULT CD MUSIC 8.81 05/31/19 12/19 AP 04/29/19 0392984 BAKER & TAYLOR ENTERTAINMENT 1882 ADULT CD MUSIC 12/19 AP 04/24/19 0393005 OVERDRIVE, INC. 05/31/19 428.56 1882 ADULT EBOOKS 12/19 AP 04/19/19 0392984 BAKER & TAYLOR ENTERTAINMENT 10.28 05/31/19 1882 ADULT CD MUSIC 2,172.10 .00 2,172.10 ACCOUNT TOTAL 101-1061-423.89-25 MISCELLANEOUS SERVICES / ADULT VIDEO 12/19 AP 05/21/19 0392984 BAKER & TAYLOR ENTERTAINMENT 87.70 05/31/19 1882 ADULT VIDEOS 05/31/19 12/19 AP 05/20/19 0392984 BAKER & TAYLOR ENTERTAINMENT 54.31 1882 ADULT VIDEOS 05/31/19 12/19 AP 05/16/19 0392984 BAKER & TAYLOR ENTERTAINMENT 24.64 1882 ADULT VIDEOS BAKER & TAYLOR ENTERTAINMENT 159.43 05/31/19 12/19 AP 05/15/19 0392984 1882 ADULT VIDEOS 05/31/19 101-44 12/19 AP 05/15/19 0392984 BAKER & TAYLOR ENTERTAINMENT 1882 ADULT VIDEOS 125.94 05/31/19 BAKER & TAYLOR ENTERTAINMENT 1882 12/19 AP 05/14/19 0392984 ADULT VIDEOS 05/31/19 BAKER & TAYLOR ENTERTAINMENT 76.64 12/19 AP 05/09/19 0392984 1882 ADULT VIDEOS 05/31/19 130-41 12/19 AP 05/09/19 0392984 BAKER & TAYLOR ENTERTAINMENT 1882 ADULT VIDEOS 05/31/19 32.58 12/19 AP 05/09/19 0392984 BAKER & TAYLOR ENTERTAINMENT 1882 ADULT VIDEOS 05/31/19 BAKER & TAYLOR ENTERTAINMENT 14.49 1882 12/19 AP 05/08/19 0392984 ADULT VIDEOS 05/31/19 130.44 1882 12/19 AP 05/07/19 0392984 BAKER & TAYLOR ENTERTAINMENT ADULT VIDEOS BAKER & TAYLOR ENTERTAINMENT 14.49 05/31/19 12/19 AP 05/06/19 0392984 1882 ADULT VIDEOS 28.98 05/31/19 BAKER & TAYLOR ENTERTAINMENT 1882 12/19 AP 05/01/19 0392984 ADULT VIDEOS 12/19 AP 04/30/19 0392984 05/31/19 BAKER & TAYLOR ENTERTAINMENT 234.78 1882 ADULT VIDEOS BAKER & TAYLOR ENTERTAINMENT 18:11 05/31/19 1882 12/19 AP 04/29/19 0392984 ADULT VIDEOS 05/31/19 12/19 AP 04/26/19 0392984 BAKER & TAYLOR ENTERTAINMENT 43.49 1882

# PREPARED 06/13/2019, 12:10:46 ACCOUNT ACTIVITY LISTING PAGE 8 PROGRAM GM360L ACCOUNTING PERIOD 11/2019

CITY OF CEDAR FALLS GROUP PO ACCTG ----TRANSACTION----CREDITS NBR NBR PER. CD DATE NUMBER DESCRIPTION \_\_\_\_\_ POST DT ----FUND 101 GENERAL FUND continued 101-1061-423.89-25 MISCELLANEOUS SERVICES / ADULT VIDEO ADULT VIDEOS 51.45 05/31/19 12/19 AP 04/23/19 0392984 BAKER & TAYLOR ENTERTAINMENT 1882 ADULT VIDEOS 1,329.32 ...00 1.329.32 ACCOUNT TOTAL 101-1061-423.89-26 MISCELLANEOUS SERVICES / NON-PRINT RESOURCES 12/19 AP 05/17/19 0393008 RECORDED BOOKS, LLC. 126.88 05/31/19 1882 YOUNG ADULT VIDEO GAMES 50.00 05/31/19 12/19 AP 05/16/19 0393014 VITAL IMAGERY LTD. 1882 ICLIP ART LICENSE 485.00 05/31/19 1882 12/19 AP 05/15/19 0392991 DEARREADER.COM ONLINE BOOK CLUBS 12/19 AP 05/10/19 0393008 RECORDED BOOKS, LLC. 220.96 05/31/19 1882 VIDEO GAMES 66.99 05/31/19 12/19 AP 04/24/19 0393008 RECORDED BOOKS, LLC. 1882 ADULT VIDEO GAMES 12/19 AP 04/19/19 0393008 RECORDED BOOKS, LLC. 180.97 05/31/19 1882 ADULT VIDEO GAMES 1,130.80 .00 1,130.80 ACCOUNT TOTAL 101-1061-423.89-29 MISCELLANEOUS SERVICES / NEWSPAPERS 05/31/19 12/19 AP 05/12/19 0393002 NEW YORK TIMES 527.87 5/12/19-5/9/20 NEW YORK TIMES SUB .00 527.87 527.87 ACCOUNT TOTAL 101-1061-423.89-35 MISCELLANEOUS SERVICES / YOUTH AUDIO 12/19 AP 05/21/19 0393008 RECORDED BOOKS, LLC. 05/31/19 9.99 1882 YOUTH CD BOOKS 50.00 05/31/19 12/19 AP 05/17/19 0392983 BAKER & TAYLOR BOOKS 1882 YOUTH CD BOOKS 34.00 05/31/19 12/19 AP 05/15/19 0393008 RECORDED BOOKS, LLC. 1882 YOUTH CD BOOKS 107.20 05/31/19 12/19 AP 05/09/19 0392983 BAKER & TAYLOR BOOKS 1882 YOUTH CD BOOKS 201.19 .00 201.19 ACCOUNT TOTAL 101-1061-423.89-36 MISCELLANEOUS SERVICES / YOUTH VIDEO 129.99 05/31/19 12/19 AP 05/08/19 0392994 FINDAWAY WORLD LLC 1882 YOUTH LAUNCHPAD 05/31/19 12/19 AP 05/06/19 0392984 BAKER & TAYLOR ENTERTAINMENT 84.04 1882 YOUTH VIDEOS

# PREPARED 06/13/2019, 12:10:46 ACCOUNT ACTIVITY LISTING PAGE 9 PROGRAM GM360L ACCOUNTING PERIOD 11/2019

ROUP PO		DESCRIPTION	DEBITS	CREDITS	CURRENT BALANCE
					POST DT
	ENERAL FUND				
101-1061- 1882	423.89-36 MISCELLANEOUS SERVICE 12/19 AP 04/26/19 0392994 YOUTH LAUNCHPAD		continued 129.99		05/31/19
1882	12/19 AP 04/25/19 0392994 YOUTH LAUNCHPAD	FINDAWAY WORLD LLC	239.98		05/31/19
	ACCOUNT TOTAL		584.00		584.00
	423.89-37 MISCELLANEOUS SERVICE	ES / YOUNG ADULT AUDIO BAKER & TAYLOR BOOKS	28.04		05/31/19
1882	12/19 AP 05/17/19 0392983 YOUNG ADULT CD BOOKS	BAKER & TAILOR BOOKS			
1882	12/19 AP 04/19/19 0392983 YOUNG ADULT CD BOOKS	BAKER & TAYLOR BOOKS	24.75		05/31/19
	ACCOUNT TOTAL		52.79	<sub>37</sub> 00	52.79
	441.89-13 MISCELLANEOUS SERVICE 11/19 AP 05/02/19 0004410 APRIL CREDIT CARD FEES		93.55		06/04/19
	ACCOUNT TOTAL		93.55	.00	93.55
101-2225- 2010	432.81-44 PROFESSIONAL SERVICES 12/19 AP 06/01/19 0393038 CEDAR RIVER GAUGE-MAY'19		51.95		06/13/19
	ACCOUNT TOTAL		51.95	.00	51.95
	412.64-02 INSURANCE / HEALTH IN 11/19 AP 05/17/19 0004383 HEALTH INS. REIMBURSEMENT		102.38		06/04/19
	ACCOUNT TOTAL		102.38	∞ 00	102.38
101-2235-	412.89-15 MISCELLANEOUS SERVICE	es / CREDIT CARD CHARGES			
	11/19 AP 05/02/19 0004404		632.21		06/04/19
1847	APRIL CREDIT CARD FEES 11/19 AP 05/02/19 0004405 APRIL CREDIT CARD FEES	PROFESSIONAL SOLUTIONS	432.35		06/04/19
	ACCOUNT TOTAL		1,064.56	.00	1,064.56
	442.81-16 PROFESSIONAL SERVICES				
2010	12/19 AP 06/01/19 0393041	HOWARD, KAREN	109.68		06/13/19

### PREPARED 06/13/2019, 12:10:46 ACCOUNT ACTIVITY LISTING PAGE 10 PROGRAM GM360L ACCOUNTING PERIOD 11/2019

CITY OF CEDAR FALLS \_\_\_\_\_\_ GROUP PO ACCTG ----TRANSACTION----DEBITS NBR NBR PER. CD DATE NUMBER DESCRIPTION \_\_\_\_\_\_ POST DT ----FUND 101 GENERAL FUND 101-2245-442.81-16 PROFESSIONAL SERVICES / ZONING ORDINANCE continued RMB:DONUTS-PUBLIC MEETING ZONING ORDINANCE UPDATE PROJECT#: 023184 109.68 109.68 ACCOUNT TOTAL 101-4511-414.64-02 INSURANCE / HEALTH INS. REIMBURSEMENT 06/04/19 27.30 11/19 AP 05/17/19 0004383 ADVANTAGE ADMIN-SECT.105 HEALTH INS. REIMBURSEMENT 11/19 AP 05/03/19 0004381 ADVANTAGE ADMIN-SECT.105 06/04/19 344.02 1847 HEALTH INS. REIMBURSEMENT 371.32 ACCOUNT TOTAL 371.32 .00 101-4511-414.83-06 TRANSPORTATION&EDUCATION / EDUCATION 06/07/19 12/19 AP 05/23/19 0393019 HOFFA, HANNAH 16.04 RMB: FIRE ESSENTIALS APP. ...00 16.04 16.04 ACCOUNT TOTAL 101-4511-414.85-01 UTILITIES / UTILITIES 06/07/19 12/19 AP 05/16/19 0393017 CEDAR FALLS UTILITIES 569.05 1977 UTILITIES THRU 05/16/19 . 00 569.05 569.05 ACCOUNT TOTAL 101-4511-414.89-40 MISCELLANEOUS SERVICES / UNIFORM ALLOWANCE 06/03/19 44.94 12/19 AP 05/21/19 0392962 HOWARD, MARK A. 1930 RMB: PSO UNIFORM ALLOWANCE SCHEELS 06/03/19 12/19 AP 05/20/19 0392957 BURKHARDT, KATIE 56.63 1930 DICK'S SPORTING GOODS RMB: PSO UNIFORM ALLOWANCE 06/03/19 146.53 12/19 AP 05/14/19 0392956 BARRON, CARSON 1930 RMB: PSO UNIFORM ALLOWANCE AMAZON.COM 248.10 .00 248.10 ACCOUNT TOTAL 101-5521-415.64-02 INSURANCE / HEALTH INS. REIMBURSEMENT 06/04/19 11/19 AP 05/31/19 0004385 ADVANTAGE ADMIN-SECT.105 20.00 1847 HEALTH INS. REIMBURSEMENT 111,10 06/04/19 ADVANTAGE ADMIN-SECT.105 1847 11/19 AP 05/10/19 0004382 HEALTH INS. REIMBURSEMENT 06/04/19 11/19 AP 05/10/19 0004382 ADVANTAGE ADMIN-SECT.105 42.00 1847 HEALTH INS. REIMBURSEMENT . 00 173.10 173.10 ACCOUNT TOTAL

# PREPARED 06/13/2019, 12:10:46 ACCOUNT ACTIVITY LISTING PAGE 11 PROGRAM GM360L ACCOUNTING PERIOD 11/2019

CITY OF CEI							
GROUP PO NBR NBR	ACCTG	<b>TRANS</b>	ACTION NUMBER	DESCRIPTION	DEBITS	CREDITS	CURRENT BALANCE
					********************		FOSI DI
	15.72-01 11/19	OPERATING	0004409	OPERATING SUPPLIES PROFESSIONAL SOLUTIONS	12.91		06/04/19
		ACC	OUNT TOTAL		12.91	· 00	12.91
	12/19	AP 07/23/18	0393028	OFFICERS EQUIPMENT LADAGE, ZACH RE-ISSUE CK# 391505	136.75		06/11/19
		ACC	OUNT TOTAL		136.75	<sub>i,†</sub> 00	136.75
101-5521-4 1955	12/19	AP 06/04/19	0392975	ION / TRAVEL (FOOD/MILEAGE/LOD) LENOX, TYLER	360.00		06/05/19
1955	12/19	LS-JUNE-ILE AP 06/04/19	0392977	ACADEMY PER DIEM PUTNEY, TYLER	360.00		06/05/19
1955	12/19	LS-JUNE-ILE AP 06/04/19 LS-JUNE-ILE	0392972	ACADEMY PER DIEM BALTES, THOMAS ACADEMY PER DIEM	360.00		06/05/19
1955	12/19	AP 06/04/19	0392970	ABBOTT, MARISSA	360.00		06/05/19
1955	12/19	LS-JUNE-ILE AP 06/04/19 LS-JUNE-ILE	0392974	ACADEMY PER DIEM BRUGGEMAN, KALEB ACADEMY PER DIEM	360.00		06/05/19
1977	12/19	AP 05/31/19	0393021	RUSSELL, PRESTON JOHNSTON	32.44		06/07/19
2003	12/19	LS-DRVING II AP 08/04/17 LS-BASIC SRO	0393028	LADAGE, ZACH MADISON; REISSUE #317763	131.04		06/11/19
		ACC	OUNT TOTAL		1,963.48	⊚ 00	1,963.48
	12/19		0392961	ION / EDUCATION FBINAA-IOWA CHAPTER DECORAH	125.00		06/03/19
		ACC	OUNT TOTAL		125.00	<sub>=</sub> * 0 0	125.00
	12/19	UTILITIES , AP 05/16/19 ES THRU 05/1	0393017	CEDAR FALLS UTILITIES	348.32		06/07/19
		ACC	LATOT TOUC		348.32	.00	348.32
101-5521-4 1977	12/19		0393017	/ EQUIPMENT REPAIRS CEDAR FALLS UTILITIES	104.20		06/07/19

# PREPARED 06/13/2019, 12:10:46 ACCOUNT ACTIVITY LISTING PAGE 12 PROGRAM GM360L ACCOUNTING PERIOD 11/2019

GROUP PO ACCTGTRANSACTION NBR NBR PER. CD DATE NUMBER DESCRIPTION	DEBITS	CREDITS	CURRENT BALANCE
FUND 101 GENERAL FUND			
101-5521-415.86-05 REPAIR & MAINTENANCE / EQUIPMENT REPAIRS	continued		
ACCOUNT TOTAL	104.20	<b>00</b>	104.20
101-5521-415.89-40 MISCELLANEOUS SERVICES / UNIFORM ALLOWANCE 1930 12/19 AP 05/11/19 0392965 MCNAMARA, SHEA RMB:UNIFORM ALLOWANCE SCHEELS	124.74		06/03/19
ACCOUNT TOTAL	124.74	00	124.74
101-7703-423.64-02 INSURANCE / HEALTH INS. REIMBURSEMENT 1847 11/19 AP 05/17/19 0004383 ADVANTAGE ADMIN-SECT. HEALTH INS. REIMBURSEMENT	105 450.00		06/04/19
ACCOUNT TOTAL	450.00	<sub>0.7</sub> 0 0	450.00
101-7713-433.85-01 UTILITIES / UTILITIES 1977 12/19 AP 05/16/19 0393017 CEDAR FALLS UTILITIES UTILITIES THRU 05/16/19	157.77		06/07/19
ACCOUNT TOTAL	157.77	.00	157.77
101-7716-446.64-02 INSURANCE / HEALTH INS. REIMBURSEMENT 1847 11/19 AP 05/10/19 0004382 ADVANTAGE ADMIN-SECT.: HEALTH INS. REIMBURSEMENT	105 20.00		06/04/19
ACCOUNT TOTAL	20.00	.00	20.00
101-7716-446.85-01 UTILITIES / UTILITIES 1977 12/19 AP 05/16/19 0393017 CEDAR FALLS UTILITIES UTILITIES THRU 05/16/19	595.48		06/07/19
ACCOUNT TOTAL	595.48	. 00	595.48
101-7723-423.85-01 UTILITIES / UTILITIES 1977 12/19 AP 05/16/19 0393017 CEDAR FALLS UTILITIES UTILITIES THRU 05/16/19	1,255.99		06/07/19
ACCOUNT TOTAL	1,255.99	.00	1,255.99
101-7733-423.85-01 UTILITIES / UTILITIES 1977 12/19 AP 05/16/19 0393017 CEDAR FALLS UTILITIES UTILITIES THRU 05/16/19	462.31		06/07/19

# PREPARED 06/13/2019, 12:10:46 ACCOUNT ACTIVITY LISTING PAGE 13 PROGRAM GM360L ACCOUNTING PERIOD 11/2019

ROGRAM	CEDAR FALLS				
ROUP I			DEBITS	CREDITS	CURRENT BALANCE
				<b></b>	POST DT
	GENERAL FUND 3-423.85-01 UTILITIES / UTILITIE:	c.	continued		
101-773.	3-423.85-01 UIIIIIIE5 / UIIIIIIE				
	ACCOUNT TOTAL		462.31	j. 00	462.31
101-775	3-423.71-01 OFFICE SUPPLIES / OF	FICE SUPPLIES			
2010	12/19 AP 06/11/19 0393039 RMB:STAMP PADS	FROST, PEGGEE	8.10		06/13/19
1847	11/19 AP 05/22/19 0004395 HOLMES POOL DEPOSIT SLIPS	FARMERS STATE BANK	60.31		06/04/19
1847	11/19 AP 05/22/19 0004395 REF:TAX ON DEPOSIT SLIPS	FARMERS STATE BANK		3.95	06/04/19
1847	11/19 AP 05/22/19 0004396 FALLS POOL DEPOSIT SLIPS	FARMERS STATE BANK	60.31		06/04/19
1847	11/19 AP 05/22/19 0004396 REF:TAX ON DEPOSIT SLIPS	FARMERS STATE BANK		3.95	06/04/19
	ACCOUNT TOTAL		128.72	7.90	120.82
		/ C22 PG M3V			
101-775: 1847	3-423.89-04 MISCELLANEOUS SERVIC 11/19 AP 05/22/19 0004399	IOWA DEPT.OF REVENUE	4,727.36		06/04/19
1847	SEMI MONTHLY SALES TAX 11/19 AP 05/07/19 0004398 SEMI MONTHLY SALES TAX		3,646.64		06/04/19
	ACCOUNT TOTAL		8,374.00	.00	8,374.00
	A A A A A A A A A A A A A A A A A A A	no / premino			
2010	3-423.89-14 MISCELLANEOUS SERVIC 12/19 AP 06/12/19 0393042 REFUND-POOL ADMISSION		15.00		06/13/19
2010		SHALAN COOK	175.00		06/13/19
2003	12/19 AP 05/07/18 0393029 REFUND-SHELTER RENTAL	LISA KRAUSMAN RE-ISSUE CK# 319069	22.00		06/11/19
	ACCOUNT TOTAL		212.00	. 00	212.00
101-775 1847	3-423.89-15 MISCELLANEOUS SERVIC 11/19 AP 05/07/19 0004388	ES / CREDIT CARD CHARGES COMMUNITY BANKERS MERCHANT SV	155.58		06/04/19
1847	APRIL CREDIT CARD FEES 11/19 AP 05/07/19 0004414	VANTIV INTEGRATED PAYMENT SOL	50.00		06/04/19
1847	GATEWAY FEES 11/19 AP 05/02/19 0004408 APRIL CREDIT CARD FEES	04/01-04/30/19 PROFESSIONAL SOLUTIONS	1,151.36		06/04/19
	ACCOUNT TOTAL		1,356.94	.00	1,356.94

#### PREPARED 06/13/2019, 12:10:46 ACCOUNT ACTIVITY LISTING PAGE 14 ACCOUNTING PERIOD 11/2019 PROGRAM GM360L

CITY OF CEDAR FALLS \_\_\_\_\_\_\_ GROUP PO ACCTG ----TRANSACTION----DEBITS NBR NBR PER. CD DATE NUMBER DESCRIPTION POST DT ----FUND 101 GENERAL FUND 101-7780-423.89-14 MISCELLANEOUS SERVICES / REFUNDS 250.00 06/13/19 12/19 AP 06/01/19 0393040 HEIDI BONTHUIS REFUND-SECURITY DEPOSIT 250.00 .00 250.00 ACCOUNT TOTAL 101-7780-423.89-15 MISCELLANEOUS SERVICES / CREDIT CARD CHARGES 11/19 AP 05/07/19 0004388 COMMUNITY BANKERS MERCHANT SV 06/04/19 73.26 APRIL CREDIT CARD FEES 06/04/19 296.93 11/19 AP 05/02/19 0004403 PROFESSIONAL SOLUTIONS 1847 APRIL CREDIT CARD FEES .00 370.19 ACCOUNT TOTAL 370.19 61,742.21 7.90 61,734.31 FUND TOTAL FUND 203 TAX INCREMENT FINANCING FUND 206 STREET CONSTRUCTION FUND 206-7737-436.64-02 INSURANCE / HEALTH INS. REIMBURSEMENT 153.05 06/04/19 11/19 AP 05/31/19 0004385 ADVANTAGE ADMIN-SECT.105 1847 HEALTH INS. REIMBURSEMENT 06/04/19 93.03 ADVANTAGE ADMIN-SECT.105 1847 11/19 AP 05/03/19 0004381 HEALTH INS. REIMBURSEMENT 06/04/19 93.03 11/19 AP 05/03/19 0004381 ADVANTAGE ADMIN-SECT.105 1847 HEALTH INS. REIMBURSEMENT 339.11 339.11 ...00 ACCOUNT TOTAL 206-7737-436.85-01 UTILITIES / UTILITIES 06/07/19 1,577.68 12/19 AP 05/16/19 0393017 CEDAR FALLS UTILITIES 1977 UTILITIES THRU 05/16/19 1,577.68 .00 1,577.68 ACCOUNT TOTAL 206-7747-436.85-01 UTILITIES / UTILITIES 06/07/19 12/19 AP 05/16/19 0393017 CEDAR FALLS UTILITIES 1,199.58 UTILITIES THRU 05/16/19 1,199.58 . 00 1,199.58 ACCOUNT TOTAL .00 3,116.37 3,116.37

FUND TOTAL

# PREPARED 06/13/2019, 12:10:46 ACCOUNT ACTIVITY LISTING PAGE 15 PROGRAM GM360L ACCOUNTING PERIOD 11/2019

CITY OF CEDAR FALLS

GROUP PO ACCTG ----TRANSACTION----CREDITS DEBITS NBR NBR PER. CD DATE NUMBER DESCRIPTION POST DT ----FUND 215 HOSPITAL FUND FUND 216 POLICE BLOCK GRANT FUND FUND 217 SECTION 8 HOUSING FUND 217-2214-432.89-61 MISCELLANEOUS SERVICES / HOUS.ASSIST PMTS-OCCUPIED 374.00 05/31/19 12/19 AP 06/01/19 0035859 BAUCH, JAMES C HAP Cochran C 062019 12/19 AP 06/01/19 0035859 BAUCH, JAMES C 771.00 05/31/19 1918 HAP Prior D 062019 SMITH, LOUIS R. 545.00 05/31/19 1918 12/19 AP 06/01/19 0035908 HAP McCalister R 062019 485.00 05/31/19 1918 12/19 AP 06/01/19 0035908 SMITH, LOUIS R. HAP Cody I 062019 05/31/19 12719 AP 06/01/19 0035908 SMITH, LOUIS R. 353.00 1918 HAP MOFFETT J 062019 285,00 05/31/19 RINNELS, DOUGLAS G. 1918 12/19 AP 06/01/19 0035904 HAP Woock J 062019 05/31/19 273.00 12719 AP 06/01/19 0035904 RINNELS, DOUGLAS G. 1918 HAP Wierck L 062019 340.00 05/31/19 12/19 AP 06/01/19 0035863 CEDAR RAPIDS HOUSING SERV., CI 1918 HAP Johnson D 062019 05/31/19 501,00 WEVERINK, TOM 1918 12/19 AP 06/01/19 0035918 HAP Stewart J 062019 05/31/19 12/19 AP 06/01/19 0035898 OLSON & ESTATES LLC 364.00 1918 HAP Graves D 062019 370,00 05/31/19 OLSON & ESTATES LLC 1918 12/19 AP 06/01/19 0035898 HAP Weaver J 062019 05/31/19 373.00 OLSON & ESTATES LLC 1918 12/19 AP 06/01/19 0035898 HAP Himes G 062019 444.00 05/31/19 OLSON & ESTATES LLC 1918 12/19 AP 06/01/19 0035898 HAP Bakel P 062019 344.00 05/31/19 OLSON & ESTATES LLC 1918 12/19 AP 06/01/19 0035898 HAP Dawson S 062019 403.00 05/31/19 1918 12/19 AP 06/01/19 0035898 OLSON & ESTATES LLC HAP Halterman A 062019 05/31/19 451.00 1918 12/19 AP 06/01/19 0035898 OLSON & ESTATES LLC HAP Hoth P 062019 05/31/19 385.00 1918 12/19 AP 06/01/19 0035898 OLSON & ESTATES LLC HAP Hepker D 062019 216.00 05/31/19 1918 12/19 AP 06/01/19 0035898 OLSON & ESTATES LLC HAP Stevens B 062019 05/31/19 EXCEPTIONAL PERSONS, INC. 371.00 1918 12/19 AP 06/01/19 0035877 HAP Holmes C 062019 05/31/19 440.00 1918 12/19 AP 06/01/19 0035877 EXCEPTIONAL PERSONS, INC. HAP\_Blake M 062019 05/31/19 12/19 AP 06/01/19 0035877 EXCEPTIONAL PERSONS, INC. 410.00 1918 HAP Vaughn R 062019 420.00 05/31/19 1918 12719 AP 06/01/19 0035877 EXCEPTIONAL PERSONS, INC. HAP Easterling R 062019 05/31/19 1918 12/19 AP 06/01/19 0035877 EXCEPTIONAL PERSONS, INC. 74.00 HAP Lutz W 062019 371.00 05/31/19 1918 12/19 AP 06/01/19 0035884 GOLD FALLS VILLA

#### PAGE 16 ACCOUNT ACTIVITY LISTING ACCOUNTING PERIOD 11/2019

310.00

PROGRAM GM360L

1918

1918

HAP Goldstein K 062019

HAP Norton J 062019

12/19 AP 06/01/19 0035919 WILKEN, HEATH

PREPARED 06/13/2019, 12:10:46

CITY OF CEDAR FALLS \_\_\_\_\_\_ GROUP PO ACCTG ----TRANSACTION----CREDITS NBR NBR PER. CD DATE NUMBER DESCRIPTION DEBITS POST DT ---FUND 217 SECTION 8 HOUSING FUND 217-2214-432.89-61 MISCELLANEOUS SERVICES / HOUS.ASSIST PMTS-OCCUPIED continued HAP Jenkins D 062019 464.00 05/31/19 12/19 AP 06/01/19 0035884 GOLD FALLS VILLA 1918 HAP Shuman J 062019 05/31/19 393.00 12/19 AP 06/01/19 0035894 LOWN, JAMES M. 1918 HAP Taylor S 062019 224.00 05/31/19 1918 12/19 AP 06/01/19 0035894 LOWN, JAMES M. HAP Klein R 062019 05/31/19 DUTCHER, JOHN OR CAROLE S. 12719 AP 06/01/19 0035872 366.00 1918 HAP Spiers A 062019 505.00 05/31/19 DUTCHER, JOHN OR CAROLE S. 1918 12/19 AP 06/01/19 0035872 HAP Johnson A 062019 05/31/19 12719 AP 06/01/19 0035879 FORTSCH, ALEX E. 1,000.00 1918 HAP Guzzle T 062019 399.00 05/31/19 GEELAN, JOSEPH N. 1918 12/19 AP 06/01/19 0035881 HAP Juhl A 062019 167.00 05/31/19 1918 12719 AP 06/01/19 0035881 GEELAN, JOSEPH N. HAP Becker T 062019 05/31/19 GEELAN, JOSEPH N. 254.00 1918 12/19 AP 06/01/19 0035881 HAP Davis K 062019 231.00 05/31/19 CLARK ENTERPRISES LLC 1918 12/19 AP 06/01/19 0035865 HAP Cook A 062019 05/31/19 214.00 CLARK ENTERPRISES LLC 1918 12/19 AP 06/01/19 0035865 HAP Groskurth D 062019 223.00 05/31/19 CLARK ENTERPRISES LLC 1918 12/19 AP 06/01/19 0035865 HAP Bachman K 062019 477.00 05/31/19 1918 12/19 AP 06/01/19 0035865 CLARK ENTERPRISES LLC HAP Galvez Munguia 062019 227.00 05/31/19 1918 12/19 AP 06/01/19 0035885 GRAY, LEROY L. OR CAROLYN K. HAP Jenkins D 062019 12/19 AP 06/01/19 0035857 05/31/19 478.00 BARTELT PROPERTIES L.C. 1918 HAP Woodward C 062019 05/31/19 160.00 1918 12/19 AP 06/01/19 0035857 BARTELT PROPERTIES L.C. HAP Cobb R 062019 05/31/19 1,022.00 1918 12/19 AP 06/01/19 0035857 BARTELT PROPERTIES L.C. HAP Avino G 062019 05/31/19 12/19 AP 06/01/19 0035857 BARTELT PROPERTIES L.C. 417.00 1918 HAP Gebremedhin A 062019 05/31/19 850.00 1918 12/19 AP 06/01/19 0035873 EDGE MANAGEMENT GROUP, LLC HAP\_Young C 062019 05/31/19 1,003.00 12/19 AP 06/01/19 0035873 EDGE MANAGEMENT GROUP, LLC 1918 HAP Gibson T 062019 825.00 05/31/19 1918 12/19 AP 06/01/19 0035915 VALDIVIA, OSCAR J. HAP Leiss L 062019 05/31/19 421.00 1918 12/19 AP 06/01/19 0035890 J C ENTERPRISES, INC. HAP Abben B 062019 692.00 05/31/19 12/19 AP 06/01/19 0035866 COOK CO.HOUSING AUTHORITY

05/31/19

### PREPARED 06/13/2019, 12:10:46 ACCOUNT ACTIVITY LISTING PAGE 17 ACCOUNTING PERIOD 11/2019

PROGRAM GM360L CITY OF CEDAR FALLS

GROUP PO ACCTG ---TRANSACTION----CREDITS DEBITS NBR NBR PER. CD DATE NUMBER DESCRIPTION POST DT ----FUND 217 SECTION 8 HOUSING FUND 217-2214-432.89-61 MISCELLANEOUS SERVICES / HOUS.ASSIST PMTS-OCCUPIED continued 05/31/19 12/19 AP 06/01/19 0035902 PURDY PROPERTIES, LLC 888.00 HAP Cummings A 062019 12/19 AP 06/01/19 0035902 PURDY PROPERTIES, LLC 580.00 05/31/19 1918 HAP Schmidt D 062019 411.00 05/31/19 1918 12/19 AP 06/01/19 0035871 D & J PROPERTIES HAP Terry M 062019 05/31/19 12/19 AP 06/01/19 0035871 D & J PROPERTIES 536.00 1918 HAP Grant F 062019 685.00 05/31/19 12/19 AP 06/01/19 0035871 D & J PROPERTIES 1918 HAP Bell M 062019 05/31/19 12/19 AP 06/01/19 0035871 D & J PROPERTIES 235.00 1918 HAP Dawson K 062019 12/19 AP 06/01/19 0035871 D & J PROPERTIES 415.00 05/31/19 1918 HAP Greene L 062019 05/31/19 600.00 12/19 AP 06/01/19 0035875 EMAAD, LLC 1918 HAP Delauney C 062019 153.00 05/31/19 12719 AP 06/01/19 0035909 SMITH, MICHAEL A. 1918 HAP Hamilton T 062019 05/31/19 471.00 12/19 AP 06/01/19 0035870 CV PROPERTIES, LLC 1918 HAP\_Barr G 062019 05/31/19 12/19 AP 06/01/19 0035910 STANDARD FAMILY ASSIST.LIVING 146.00 1918 HAP REFSHAUGE T 062019 630.00 05/31/19 12/19 AP 06/01/19 0035861 CEDAR APARTMENTS LLC 1918 HAP Becerra C 062019 05/31/19 715.00 HAUS TO HOME INVESTMENTS 1918 12/19 AP 06/01/19 0035888 HAP Lehr B 062019 549.00 05/31/19 KYLER, DEBRA K. 1918 12/19 AP 06/01/19 0035892 HAP Mussman C 062019 823.00 05/31/19 SCHUERMAN PROPERTIES, LLC 1918 12/19 AP 06/01/19 0035907 HAP Jurries P 062019 447.00 05/31/19 1918 12/19 AP 06/01/19 0035907 SCHUERMAN PROPERTIES, LLC HAP Brown S 062019 05/31/19 941.00 1918 12/19 AP 06/01/19 0035912 SWEETING, LARRY HAP Schumacher D 062019 05/31/19 THUNDER RIDGE SR.APARTMENTS L 279.00 1918 12/19 AP 06/01/19 0035914 HAP Hayden J 062019 365.00 05/31/19 1918 12719 AP 06/01/19 0035914 THUNDER RIDGE SR.APARTMENTS L HAP Howe J 062019 05/31/19 THUNDER RIDGE SR.APARTMENTS L 199.00 1918 12/19 AP 06/01/19 0035914 HAP Youngberg L 062019 72.00 05/31/19 1918 12719 AP 06/01/19 0035914 THUNDER RIDGE SR.APARTMENTS L HAP Garvis C 062019 365.00 05/31/19 1918 12/19 AP 06/01/19 0035914 THUNDER RIDGE SR.APARTMENTS L HAP Price C 062019 THUNDER RIDGE SR.APARTMENTS L 125.00 05/31/19 1918 12/19 AP 06/01/19 0035914 HAP Vognsen P 062019 385.00 05/31/19 1918 12719 AP 06/01/19 0035914 THUNDER RIDGE SR.APARTMENTS L HAP Good S 062019 05/31/19 THUNDER RIDGE SR.APARTMENTS L 120.00 1918 12/19 AP 06/01/19 0035914

#### PAGE 18 ACCOUNT ACTIVITY LISTING ACCOUNTING PERIOD 11/2019

PREPARED 06/13/2019, 12:10:46 PROGRAM GM360L CITY OF CEDAR FALLS

NBR NBR	ACCTGTRANSACTION PER. CD DATE NUMBER	DESCRIPTION	DEBITS	CREDITS	BALANCE POST DT
UND 217 SE	CTION 8 HOUSING FUND				
217-2214-4	32.89-61 MISCELLANEOUS SERVIC	ES / HOUS.ASSIST PMTS-OCCUPIED	continued		
1918	HAP Schleuter J 062019	THUNDER RIDGE SR.APARTMENTS L	408.00		05/31/19
1710	HAP_Toms L 062019				
1918	12/19 AP 06/01/19 0035914	THUNDER RIDGE SR.APARTMENTS L	415.00		05/31/19
1918	HAP_Turner S 062019 12/19 AP 06/01/19 0035914	THUNDER RIDGE SR.APARTMENTS L	270.00		05/31/19
1910	HAP Tiller R 062019				
1918	12/19 AP 06/01/19 0035914	THUNDER RIDGE SR.APARTMENTS L	320.00		05/31/19
1010	HAP_Ford M 062019 12/19 AP 06/01/19 0035914	THUNDER RIDGE SR.APARTMENTS L	170.00		05/31/19
1918	HAP Derifield S 062019	INONDER RIDGE SK.AFARIMENIS I	170.00		00,00,00
1918	12/19 AP 06/01/19 0035914	THUNDER RIDGE SR.APARTMENTS L	467.00		05/31/19
	HAP_Henning S 062019		202 00		05/31/19
1918	12/19 AP 06/01/19 0035914 HAP Lebahn B 062019	THUNDER RIDGE SR.APARTMENTS L	283.00		05/31/19
1918	12/19 AP 06/01/19 0035914	THUNDER RIDGE SR.APARTMENTS L	203.00		05/31/19
	HAP_Martin H 062019				
1918	12/19 AP 06/01/19 0035914	THUNDER RIDGE SR.APARTMENTS L	197.00		05/31/19
1918	HAP_Martin S 062019 12/19 AP 06/01/19 0035914	THUNDER RIDGE SR.APARTMENTS L	384.00		05/31/19
1918	HAP_Strickland L 062019	THORDER RIDGE DR.ATARIMONIO D	301100		,,
1918	12/19 AP 06/01/19 0035914	THUNDER RIDGE SR.APARTMENTS L	228.00		05/31/19
	HAP Matthias L 062019	THE PROPERTY OF A DARWING A	192.00		05/31/19
1918	12/19 AP 06/01/19 0035914 HAP Barney B 062019	THUNDER RIDGE SR.APARTMENTS L	192.00		05/31/19
1918	12/19 AP 06/01/19 0035914	THUNDER RIDGE SR.APARTMENTS L	418.00		05/31/19
	HAP_Collver L 062019				0= (0= (0=
1918	12/19 AP 06/01/19 0035914	THUNDER RIDGE SR.APARTMENTS L	354.00		05/31/19
1918	HAP_Stegen R 062019 12/19 AP 06/01/19 0035914	THUNDER RIDGE SR.APARTMENTS L	218.00		05/31/19
1916	HAP Stock M 062019	THOUBER REDGE DECEMBERS A			
1918	12/19 AP 06/01/19 0035883	GLENN, MATTHEW	301.00		05/31/19
1010	HAP_Clayton R 062019	VILLAGE I AT NINE23 APARTMENT	198.00		05/31/19
1918	12/19 AP 06/01/19 0035916 HAP Holub T 062019	VILLAGE I AI NINEZS AFARIMENT	150.00		03/32/23
1918	12/19 AP 06/01/19 0035916	VILLAGE I AT NINE23 APARTMENT	360.00		05/31/19
	HAP_Prior L 062019				05/21/10
1918	12/19 AP 06/01/19 0035916	VILLAGE I AT NINE23 APARTMENT	344.00		05/31/19
1918	HAP_Aswegan S 062019 12/19 AP 06/01/19 0035916	VILLAGE I AT NINE23 APARTMENT	478.00		05/31/19
1510	HAP Swartley J 062019				
1918	12/19 AP 06/01/19 0035916	VILLAGE I AT NINE23 APARTMENT	365.00		05/31/19
	HAP_Smith W 062019	VILLAGE I AT NINE23 APARTMENT	279.00		05/31/19
1918	12/19 AP 06/01/19 0035916 HAP Cameron J 062019	VILLAGE I AI NINEZS AFARIMENI	273.00		03/31/13
1918	12/19 AP 06/01/19 0035916	VILLAGE I AT NINE23 APARTMENT	414.00		05/31/19
	HAP_Moore D 062019		575 00		05/21/10
1918	12/19 AP 06/01/19 0035916	VILLAGE I AT NINE23 APARTMENT	675.00		05/31/19

#### ACCOUNT ACTIVITY LISTING PAGE 19

PREPARED 06/13/2019, 12:10:46 ACCOUNTING PERIOD 11/2019 PROGRAM GM360L CITY OF CEDAR FALLS

GROUP NBR	PO ACCTGTRANSAC NBR PER. CD DATE	TION NUMBER DESCRIPTION	DEBITS	CREDITS	CURRENT BALANCE POST DT
FIND 2	217 SECTION 8 HOUSING FUND				
217-2	2214-432.89-61 MISCELLANEOU	S SERVICES / HOUS.ASSIST PMTS-OCCUPI	ED continued		
1918	12/19 AP 06/01/19 0	035916 VILLAGE I AT NINE23 APARTM	ENT 414.00		05/31/19
	HAP_Brandt D 062019	035916 VILLAGE I AT NINE23 APARTM	ENT 102.00		05/31/19
1918	12/19 AP 06/01/19 0 HAP Prior A 062019	035916 VILLAGE I AI NINE23 APARII	EN1 102.00		03/32/23
1918		035916 VILLAGE I AT NINE23 APARTM	ENT 320.00		05/31/19
	HAP_Greene D 062019				05/24/30
1918		035916 VILLAGE I AT NINE23 APARTM	ENT 310.00		05/31/19
1918	HAP_Porter J 062019 12/19 AP 06/01/19 0	035916 VILLAGE I AT NINE23 APARTM	ENT 425.00		05/31/19
1310	HAP Clark T 062019	OJJJIO VIDINGE I III HIHDES IIIIMII			
1918		035916 VILLAGE I AT NINE23 APARTM	ENT 122.00		05/31/19
	HAP_Dixon S 062019				05/31/19
1918			ENT 285.00		02/31/13
1918	HAP_Mortimer S 06201 12/19 AP 06/01/19 0		ENT 357.00		05/31/19
1710	HAP Mosley L 062019	33310 HILLIAN			
1918	12719 AP 06/01/19 0	035916 VILLAGE I AT NINE23 APARTM	ENT 399.00		05/31/19
	HAP_Temple S 062019	AND AND AND AND AND AND AND AND AND AND	240.00		05/31/19
1918			ENT 240.00		05/51/15
1918	HAP_Aswegan J 062019 12/19 AP 06/01/19 0		ENT 563.00		05/31/19
1010	HAP Hernandez Serr 0				
1918			ENT 669.00		05/31/19
	HAP Henderson D 0620		ENT 510.00		05/31/19
1918	12/19 AP 06/01/19 0 HAP WILLIAMS B 06201		510.00		03/31/13
1918			ENT 220.00		05/31/19
	HAP_Havlik C 062019				07/04/40
1918			IENT 327.00		05/31/19
1010	HAP Gordon Jr. T 062		ENT 591.00		05/31/19
1918	12/19 AP 06/01/19 0 HAP Sawyers V 062019		551.00		,,
1918			IENT 407.00		05/31/19
	HAP_Smith T 062019				05/31/19
1918		035916 VILLAGE I AT NINE23 APARTN	ENT 275.00		05/31/19
1918	HAP_Mace T 062019 12/19 AP 06/01/19 0	035916 VILLAGE I AT NINE23 APARTN	IENT 224.00		05/31/19
1910	HAP Vaughn S 062019	055710			
1918		035916 VILLAGE I AT NINE23 APARTM	IENT 437.00		05/31/19
	HAP_Redd A 062019		CES 00		05/31/19
1918			ENT 675.00		03/31/19
1918	HAP Ambrose A 062019 12/19 AP 06/01/19 0		MENT 86.00		05/31/19
1710	HAP Duesenberg J 062				
1918	12719 AP 06/01/19 0		IENT 471.00		05/31/19
	HAP Nelson B 062019		0 11 00		05/31/19
1918			8 11.00		00/31/19
1918	Santiago-Lebron 8735 12/19 AP 06/01/19 0		8 5.00		05/31/19
T 2 T 0	12/17 AE 00/01/17 C	OUGGE CERTIFIC CLEETITED DEC			

### ACCOUNT ACTIVITY LISTING PAGE 20 ACCOUNTING PERIOD 11/2019

PROGRAM GM360L CITY OF CEDAR FALLS

PREPARED 06/13/2019, 12:10:46

..... GROUP PO ACCTG ----TRANSACTION----DEBITS CREDITS NBR NBR PER. CD DATE NUMBER DESCRIPTION POST DT ----FUND 217 SECTION 8 HOUSING FUND 217-2214-432.89-61 MISCELLANEOUS SERVICES / HOUS.ASSIST PMTS-OCCUPIED continued Carter 1142442797 05/31/19 217.00 12/19 AP 06/01/19 0035862 CEDAR FALLS UTILITIES-SEC.8 1918 Wortham 2672688415 05/31/19 12/19 AP 06/01/19 0035862 CEDAR FALLS UTILITIES-SEC.8 100.00 1918 Rule 9816666531 12/19 AP 06/01/19 0035862 CEDAR FALLS UTILITIES-SEC.8 05/31/19 42.00 1918 Guzzle 7174748062 32.00 05/31/19 12/19 AP 06/01/19 0035862 CEDAR FALLS UTILITIES-SEC.8 1918 Delauney 05/31/19 12/19 AP 06/01/19 0035862 CEDAR FALLS UTILITIES-SEC.8 43.00 1918 Redd 1307731360 111.00 05/31/19 12/19 AP 06/01/19 0035862 CEDAR FALLS UTILITIES-SEC.8 1918 Carter 3926690209 05/31/19 CEDAR FALLS UTILITIES-SEC.8 98.00 12/19 AP 06/01/19 0035862 1918 Forney 5525104763 05/31/19 CEDAR FALLS UTILITIES-SEC.8 92.00 12/19 AP 06/01/19 0035862 1918 Jurries 7681775462 80.00 05/31/19 12/19 AP 06/01/19 0035862 CEDAR FALLS UTILITIES-SEC.8 1918 Bell 6211588299 05/31/19 12/19 AP 06/01/19 0035862 CEDAR FALLS UTILITIES-SEC.8 19.00 1918 Young 1995063175 112.00 05/31/19 12/19 AP 06/01/19 0035862 CEDAR FALLS UTILITIES-SEC.8 1918 Porter 1690351502 05/31/19 12/19 AP 06/01/19 0035862 CEDAR FALLS UTILITIES-SEC.8 118.00 1918 Jefferson 2860706039 05/31/19 12/19 AP 06/01/19 0035862 CEDAR FALLS UTILITIES-SEC.8 27.00 1918 Lindgren 05/31/19 49.00 12/19 AP 06/01/19 0035862 CEDAR FALLS UTILITIES-SEC.8 1918 Ambrose 9075028799 05/31/19 66.00 CEDAR FALLS UTILITIES-SEC.8 1918 12/19 AP 06/01/19 0035862 Becerra Acct#9830093858 05/31/19 5.00 CEDAR FALLS UTILITIES-SEC.8 1918 12/19 AP 06/01/19 0035862 Leiss 0893949058 05/31/19 110.00 CEDAR FALLS UTILITIES-SEC.8 1918 12/19 AP 06/01/19 0035862 Carlton 4208630915 05/31/19 349.00 CHRISTOPHERSON RENTALS 1918 12/19 AP 06/01/19 0035864 HAP Young C 062019 567.00 05/31/19 CHRISTOPHERSON RENTALS 1918 12/19 AP 06/01/19 0035864 HAP Hoffert J 062019 177.00 05/31/19 1918 12/19 AP 06/01/19 0035864 CHRISTOPHERSON RENTALS HAP Lenox J 062019 05/31/19 CHRISTOPHERSON RENTALS 371.00 1918 12/19 AP 06/01/19 0035864 HAP Davis D 062019 404.00 05/31/19 1918 12/19 AP 06/01/19 0035864 CHRISTOPHERSON RENTALS HAP Hodge G 062019 05/31/19 CHRISTOPHERSON RENTALS 507.00 1918 12/19 AP 06/01/19 0035864 HAP Hunt M 062019 12/19 AP 06/01/19 0035864 CHRISTOPHERSON RENTALS 285.00 05/31/19 1918 HAP Thoms A 062019

#### 

CITY OF CEDAR FALLS GROUP PO ACCTG ----TRANSACTION----DEBITS CREDITS BALANCE NBR NBR PER. CD DATE NUMBER DESCRIPTION POST DT ----FUND 217 SECTION 8 HOUSING FUND 217-2214-432.89-61 MISCELLANEOUS SERVICES / HOUS.ASSIST PMTS-OCCUPIED continued 05/31/19 12/19 AP 06/01/19 0035864 CHRISTOPHERSON RENTALS 323,00 HAP Belcher J 062019 673.00 05/31/19 12/19 AP 06/01/19 0035864 CHRISTOPHERSON RENTALS 1918 HAP Ricks F 062019 05/31/19 12/19 AP 06/01/19 0035864 326.00 1918 CHRISTOPHERSON RENTALS HAP Schwaab A 062019 544.00 05/31/19 CHRISTOPHERSON RENTALS 1918 12/19 AP 06/01/19 0035864 HAP Brown D 062019 05/31/19 480.00 1918 12/19 AP 06/01/19 0035864 CHRISTOPHERSON RENTALS HAP Carlyle T 062019 12/19 AP 06/01/19 0035864 CHRISTOPHERSON RENTALS 453.00 05/31/19 1918 HAP Gregory L 062019 559.00 05/31/19 1918 12/19 AP 06/01/19 0035864 CHRISTOPHERSON RENTALS HAP Grisby C 062019 12/19 AP 06/01/19 0035896 MELICK, KENT L. 553.00 05/31/19 1918 HAP Drewelow D 062019 537.00 05/31/19 12/19 AP 06/01/19 0035897 MHP 2216 LINCOLN STREET, LLC 1918 HAP Purdy T 062019 05/31/19 MHP 2216 LINCOLN STREET, LLC 372.00 1918 12/19 AP 06/01/19 0035897 HAP Wilder S 062019 MHP 2216 LINCOLN STREET, LLC 456.00 05/31/19 1918 12/19 AP 06/01/19 0035897 HAP Sherwood D 062019 05/31/19 MHP 2216 LINCOLN STREET, LLC 495.00 1918 12/19 AP 06/01/19 0035897 HAP Rule S 062019 417.00 05/31/19 1918 12/19 AP 06/01/19 0035897 MHP 2216 LINCOLN STREET, LLC HAP Jones T 062019 402.00 05/31/19 1918 12/19 AP 06/01/19 0035897 MHP 2216 LINCOLN STREET, LLC HAP Malone S 062019 MHP 2216 LINCOLN STREET, LLC 391.00 05/31/19 1918 12/19 AP 06/01/19 0035897 HAP Cochran S 062019 05/31/19 836.00 1918 12/19 AP 06/01/19 0035903 RAISTY RENTALS LLC HAP Martinez L 062019 349.00 05/31/19 1918 12/19 AP 06/01/19 0035876 EPM IOWA HAP Matt M 062019 1,208.00 05/31/19 1918 12/19 AP 06/01/19 0035876 EPM IOWA HAP Santiago-Lebro 062019 12/19 AP 06/01/19 0035876 05/31/19 1918 EPM IOWA 841.00 HAP Albright C 062019 579.00 05/31/19 1918 12/19 AP 06/01/19 0035876 EPM IOWA HAP Thompson T 062019 05/31/19 694.00 1918 12/19 AP 06/01/19 0035876 EPM IOWA HAP\_Sauer M 062019 12/19 AP 06/01/19 0035876 EPM IOWA 673.00 05/31/19 1918 HAP Frisch K 062019 557.00 05/31/19 1918 12/19 AP 06/01/19 0035876 EPM IOWA HAP\_Lewis H 062019 1918 12/19 AP 06/01/19 0035876 EPM IOWA 420.00 05/31/19 HAP Gordon A 062019 803.00 05/31/19 1918 12/19 AP 06/01/19 0035876 EPM IOWA

#### PAGE 22 ACCOUNT ACTIVITY LISTING PREPARED 06/13/2019, 12:10:46 ACCOUNTING PERIOD 11/2019

PROGRAM GM360L CITY OF CEDAR FALLS \_\_\_\_\_\_\_ GROUP PO ACCTG ----TRANSACTION----DEBITS CREDITS NBR NBR PER. CD DATE NUMBER DESCRIPTION POST DT ----FUND 217 SECTION 8 HOUSING FUND 217-2214-432.89-61 MISCELLANEOUS SERVICES / HOUS.ASSIST PMTS-OCCUPIED continued HAP Nicholson K 062019 05/31/19 1,024.00 12/19 AP 06/01/19 0035869 CV COMMERCIAL, LLC 1918 HAP Davis C 062019 05/31/19 640.00 SCHLOBOHM, JEFFREY D. 1918 12/19 AP 06/01/19 0035906 HAP Carter C 062019 05/31/19 410.00 1918 12/19 AP 06/01/19 0035868 CTV MANAGER, LLC HAP Anderson B 062019 05/31/19 KROEMER, KRAIG 375,00 1918 12/19 AP 06/01/19 0035891 HAP Currie L 062019 825.00 05/31/19 1918 12/19 AP 06/01/19 0035900 PARRISH PROPERTIES HAP Jefferson S 062019 05/31/19 768.00 12/19 AP 06/01/19 0035900 PARRISH PROPERTIES 1918 HAP Seavev H 062019 345.00 05/31/19 LEGACY RESIDENTIAL 1918 12/19 AP 06/01/19 0035893 HAP JORDAN L 062019 1.100.00 05/31/19 1918 12/19 AP 06/01/19 0035856 ARENDS INVESTMENTS HAP Wortham W 062019 05/31/19 OWL INVESTMENTS, LLC 705.00 1918 12/19 AP 06/01/19 0035899 HAP Schroeder S 062019 983.00 05/31/19 1918 12/19 AP 06/01/19 0035911 SUMX, LLC HAP Seaberry M 062019 05/31/19 654.00 1918 12/19 AP 06/01/19 0035886 HARBAUGH, DENNIS HAP\_Howard J 062019 05/31/19 CRESCENT CONDOMINIUMS, LLC 419.00 12/19 AP 06/01/19 0035867 1918 HAP Lohr K 062019 05/31/19 324.00 12/19 AP 06/01/19 0035887 HARRINGTON'S RENTAL LLC 1918 HAP Larronda E 062019 05/31/19 1,280.00 1918 12/19 AP 06/01/19 0035878 FERNHOLZ, KARI L. HAP Carlton D 062019 05/31/19 987.00 12/19 AP 06/01/19 0035905 ROGERS, DERICK 1918 HAP Sherwood J 062019 05/31/19 276.00 1918 12/19 AP 06/01/19 0035917 VILLAGE II AT NINE23 APARTMEN HAP Sommerfelt C 062019 05/31/19 207.00 1918 12/19 AP 06/01/19 0035917 VILLAGE II AT NINE23 APARTMEN HAP King D 062019 VILLAGE II AT NINE23 APARTMEN 106.00 05/31/19 12/19 AP 06/01/19 0035917 1918 HAP Rogers E 062019 365.00 05/31/19 1918 12/19 AP 06/01/19 0035917 VILLAGE II AT NINE23 APARTMEN HAP\_Lam K 062019

98.00

655.00

222.00

377.00

390.00

VILLAGE II AT NINE23 APARTMEN

12/19 AP 06/01/19 0035917

12/19 AP 06/01/19 0035917

12/19 AP 06/01/19 0035917

12/19 AP 06/01/19 0035917

HAP Harrenstein G 062019

12719 AP 06/01/19 0035917

HAP Hoodjer S 062019

HAP Wilson Q 062019

HAP Humphrey E 062019

HAP Baker A 062019

1918

1918

1918

1918

1918

05/31/19

05/31/19

05/31/19

05/31/19

05/31/19

### ACCOUNT ACTIVITY LISTING PAGE 23 ACCOUNTING PERIOD 11/2019

706.00

05/31/19

PROGRAM GM360L

PREPARED 06/13/2019, 12:10:46

HAP\_Wenzel J 062019

12/19 AP 06/01/19 0035913 T.J.J.C. L.L.C.

1918

CITY OF CEDAR FALLS GROUP PO ACCTG ----TRANSACTION----CREDITS DEBITS BALANCE NBR NBR PER. CD DATE NUMBER DESCRIPTION POST DT ----FUND 217 SECTION 8 HOUSING FUND 217-2214-432.89-61 MISCELLANEOUS SERVICES / HOUS.ASSIST PMTS-OCCUPIED continued 12/19 AP 06/01/19 0035917 VILLAGE II AT NINE23 APARTMEN 05/31/19 503.00 HAP Nielsen J 062019 276.00 05/31/19 12/19 AP 06/01/19 0035917 VILLAGE II AT NINE23 APARTMEN 1918 HAP BALM D 062019 407.00 05/31/19 1918 12/19 AP 06/01/19 0035917 VILLAGE II AT NINE23 APARTMEN HAP Harken G 062019 05/31/19 12/19 AP 06/01/19 0035917 VILLAGE II AT NINE23 APARTMEN 578.00 1918 HAP Wilson S 062019 287.00 05/31/19 12/19 AP 06/01/19 0035917 VILLAGE II AT NINE23 APARTMEN 1918 HAP Frazier T 062019 05/31/19 12/19 AP 06/01/19 0035917 VILLAGE II AT NINE23 APARTMEN 675.00 1918 HAP Redd S 062019 12/19 AP 06/01/19 0035917 VILLAGE II AT NINE23 APARTMEN 29.00 05/31/19 1918 HAP\_Humphrey J 062019 05/31/19 401.00 12/19 AP 06/01/19 0035917 VILLAGE II AT NINE23 APARTMEN 1918 HAP\_Haug K 062019 12/19 AP 06/01/19 0035917 VILLAGE II AT NINE23 APARTMEN 675.00 05/31/19 1918 HAP Forney A 062019 05/31/19 12/19 AP 06/01/19 0035917 VILLAGE II AT NINE23 APARTMEN 96.00 1918 HAP O'dell J 062019 05/31/19 400.00 12/19 AP 06/01/19 0035917 VILLAGE II AT NINE23 APARTMEN 1918 HAP Miller K 062019 344.00 05/31/19 12/19 AP 06/01/19 0035917 VILLAGE II AT NINE23 APARTMEN 1918 HAP Wilson J 062019 05/31/19 312.00 VILLAGE II AT NINE23 APARTMEN 1918 12/19 AP 06/01/19 0035917 HAP Harmon A 062019 365.00 05/31/19 VILLAGE II AT NINE23 APARTMEN 1918 12/19 AP 06/01/19 0035917 HAP Billman D 062019 12/19 AP 06/01/19 0035917 VILLAGE II AT NINE23 APARTMEN 129.00 05/31/19 1918 HAP\_Kodama D 062019 449.00 05/31/19 12/19 AP 06/01/19 0035917 VILLAGE II AT NINE23 APARTMEN 1918 HAP Beck V 062019 05/31/19 12/19 AP 06/01/19 0035917 VILLAGE II AT NINE23 APARTMEN 511.00 1918 HAP Brown S 062019 05/31/19 12/19 AP 06/01/19 0035917 VILLAGE II AT NINE23 APARTMEN 407.00 1918 HAP\_Loffredo C 062019 360.00 05/31/19 12/19 AP 06/01/19 0035901 1918 PAULSON, JAMES HAP Topping R 062019 05/31/19 12/19 AP 06/01/19 0035901 PAULSON, JAMES 191.00 1918 HAP Gordon L 062019 591.00 05/31/19 ELMCREST ESTATES, L.C. 1918 12/19 AP 06/01/19 0035874 HAP\_Davis D 062019 05/31/19 725.00 1918 12/19 AP 06/01/19 0035895 MCKERNAN, JAMES M. HAP Porter R 062019 12/19 AP 06/01/19 0035895 MCKERNAN, JAMES M. 351.00 05/31/19 1918 HAP Buchanan J 062019 410.00 05/31/19 12/19 AP 06/01/19 0035880 G P MANAGEMENT LLC 1918

### PREPARED 06/13/2019, 12:10:46 ACCOUNT ACTIVITY LISTING PAGE 24 PROGRAM GM360L ACCOUNTING PERIOD 11/2019

CITY OF CEDAR FALLS GROUP PO ACCTG ----TRANSACTION----DEBITS NBR NBR PER. CD DATE NUMBER DESCRIPTION POST DT ----FUND 217 SECTION 8 HOUSING FUND 217-2214-432.89-61 MISCELLANEOUS SERVICES / HOUS.ASSIST PMTS-OCCUPIED continued HAP Newsome A 062019 05/31/19 181.00 12719 AP 06/01/19 0035913 T.J.J.C. L.L.C. HAP Hornback K 062019 05/31/19 275.00 T.J.J.C. L.L.C. 12/19 AP 06/01/19 0035913 1918 HAP Dornbrock M 062019 438.00 05/31/19 GERDES III, BENJAMIN P. 1918 12/19 AP 06/01/19 0035882 HAP\_Johnson C 062019 771.00 05/31/19 12719 AP 06/01/19 0035882 GERDES III, BENJAMIN P. 1918 HAP Apfel A 062019 05/31/19 GERDES III. BENJAMIN P. 700.00 12/19 AP 06/01/19 0035882 1918 HAP Lindgren T 062019 283.00 05/31/19 12/19 AP 06/01/19 0035882 GERDES III, BENJAMIN P. 1918 HAP Allessi S 062019 05/31/19 GERDES III, BENJAMIN P. 607.00 12/19 AP 06/01/19 0035882 1918 HAP Beaman D 062019 593.00 05/31/19 12/19 AP 06/01/19 0035889 J & A PROPERTIES 1918 HAP Bailey N 062019 05/31/19 476.00 12719 AP 06/01/19 0035858 BARTELT RENTALS L.C. 1918 HAP McMorris M 062019 BARTELT RENTALS L.C. 214.00 05/31/19 12/19 AP 06/01/19 0035858 1918 HAP Ervin M 062019 05/31/19 395.00 12/19 AP 06/01/19 0035858 BARTELT RENTALS L.C. 1918 HAP\_Luck J 062019 05/31/19 670.00 12/19 AP 06/01/19 0035860 C & H HOLDINGS LLC 1918 HAP Ross S 062019 06/05/19 593.00 12/19 AP 06/01/19 0035920 VILLAGE I AT NINE23 APARTMENT 1955 JUNE HAP-SHANTEL FRY 06/13/19 349.00 2010 12/19 AP 06/01/19 0035921 EPM IOWA RE-ISSUE CK#35876 HAP MATT M 062019 1,208.00 06/13/19 EPM IOWA 2010 12/19 AP 06/01/19 0035921 RE-ISSUE CK#35876 HAP SANTIAGO-LEBRO 062019 841.00 06/13/19 EPM IOWA 2010 12/19 AP 06/01/19 0035921 RE-ISSUE CK#35876 HAP ALBRIGHT C 062019 06/13/19 579,00 2010 12/19 AP 06/01/19 0035921 EPM IOWA HAP THOMPSON T 062019 RE-ISSUE CK#35876 06/13/19 694.00 12/19 AP 06/01/19 0035921 EPM IOWA 2010 RE-ISSUE CK#35876 HAP SAUER M 062019 673.00 06/13/19 EPM IOWA 2010 12/19 AP 06/01/19 0035921 HAP\_FRISCH K 062019 RE-ISSUE CK#35876 557.00 06/13/19 2010 12/19 AP 06/01/19 0035921 EPM IOWA RE-ISSUE CK#35876 HAP\_LEWIS H 062019 06/13/19 12/19 AP 06/01/19 0035921 EPM IOWA 420.00 2010 HAP GORDON A 062019 RE-ISSUE CK#35876 803.00 06/13/19 2010 12/19 AP 06/01/19 0035921 EPM IOWA HAP\_NICHOLSON K 062019 RE-ISSUE CK#35876

ACCOUNT TOTAL

102,161.00

... 00

102,161.00

# PREPARED 06/13/2019, 12:10:46 ACCOUNT ACTIVITY LISTING PAGE 25 PROGRAM GM360L ACCOUNTING PERIOD 11/2019

PROGRAM GM360L CITY OF CEDAR FALLS			
GROUP PO ACCTGTRANSACTION NBR NBR PER. CD DATE NUMBER DESCRIPTION	DEBITS		CURRENT BALANCE POST DT
FUND 217 SECTION 8 HOUSING FUND			
217-2214-432.89-65 MISCELLANEOUS SERVICES / ADMIN FEE DUE ( 1918 12/19 AP 06/01/19 0035863 CEDAR RAPIDS HOUS:			05/31/19
AF_Johnson D 062019 1918	UTHORITY 34.16		05/31/19
- ACCOUNT TOTAL	77.60	00	77.60
FUND TOTAL	102,238.60	00	102,238.60
FUND 223 COMMUNITY BLOCK GRANT			
223-2234-432.89-50 MISCELLANEOUS SERVICES / HOUSING REHAB. 1922 11/19 AP 05/02/19 0001057 DANIELS HOME IMPRO 310 N. DIVISION STREHAB GRETCHEN ELLI	OVEMENT 2,150.00		05/31/19
ACCOUNT TOTAL	2,150.00	.00	2,150.00
FUND TOTAL	2,150.00	:400	2,150.00
FUND 224 TRUST & AGENCY			
FUND 242 STREET REPAIR FUND 242-1240-431.97-79 TIF BOND PROJECTS / RIDGEWAY AVE RECONS' 1977 12/19 AP 06/05/19 0393016 BLACK HAWK CO.RECG 3172-RIDGEWAY AVE. RECON. CONST. EASE.	ORDER 17.00		06/07/19
PROJECT#: 023172 1977 12/19 AP 06/05/19 0393016 BLACK HAWK CO.RECG 3172-RIDGEWAY AVE. RECON. WARRANTY DEED	ORDER 22.00		06/07/19
PROJECT#: 023172 1977 12/19 AP 06/05/19 0393016 BLACK HAWK CO.RECG 3172-RIDGEWAY AVE. RECON. TEMP.EASEMEN			06/07/19
PROJECT#: 023172 1977 12/19 AP 06/05/19 0393016 BLACK HAWK CO.REC 3172-RIDGEWAY AVE. RECON. QUIT CLAIM DI PROJECT#: 023172			06/07/19
ACCOUNT TOTAL	93.00	00	93.00
FUND TOTAL	93.00	0.0	93.00

# PREPARED 06/13/2019, 12:10:46 ACCOUNT ACTIVITY LISTING PAGE 26 PROGRAM GM360L ACCOUNTING PERIOD 11/2019

PROGRAM GI					ING PERIOD 11/2019
GROUP PO NBR NBR	PER. CD DATE NUMBER		DEBITS	CREDITS	CURRENT BALANCE POST DT
	ABLE TV FUND 431.72-01 OPERATING SUPPLIES / 11/19 AP 05/02/19 0004410 APRIL CREDIT CARD FEES		3.11		06/04/19
	ACCOUNT TOTAL		3.11	.00	3.11
254-1088 2003 PROJECT#	431.89-18 MISCELLANEOUS SERVICE 12/19 AP 06/07/19 0393023 CF BOYS BASEBALL-IC HIGH : 759		85.00		06/11/19
2003	12/19 AP 06/07/19 0393027 CF BOYS BASEBALL-IC HIGH	DEWITT, JASON CAMERA OPERATOR	85.00		06/11/19
PROJECT# 2003	12/19 AP 06/07/19 0393030 CF BOYS BASEBALL-IC HIGH	LONGNECKER, JEREMIAH ANNOUNCER	120.00		06/11/19
PROJECT# 2003 PROJECT#	: 759 12/19 AP 06/07/19 0393034 CF BOYS BASEBALL-IC HIGH : 759		120.00		06/11/19
	ACCOUNT TOTAL		410.00	.00	410.00
	FUND TOTAL		413.11	.00	413.11
	ARKING FUND				
258-5531- 1847	435.72-01 OPERATING SUPPLIES / 11/19 AP 05/02/19 0004409		8.85		06/04/19
1847	APRIL CREDIT CARD FEES 11/19 AP 05/02/19 0004410 APRIL CREDIT CARD FEES	PROFESSIONAL SOLUTIONS	74.58		06/04/19
	ACCOUNT TOTAL		83.43	00	83.43
	FUND TOTAL		83.43	.00	83.43
261-7791-	OURISM & VISITORS 423.73-57 OTHER SUPPLIES / GIF 11/19 AP 05/02/19 0004411 APRIL CREDIT CARD FEES		27.72		06/04/19
	ACCOUNT TOTAL		27.72	∵ 00	27.72
	423.83-05 TRANSPORTATION&EDUCA 12/19 AP 06/06/19 0393043		OD) 5.80		06/13/19

# PREPARED 06/13/2019, 12:10:46 ACCOUNT ACTIVITY LISTING PAGE 27 PROGRAM GM360L ACCOUNTING PERIOD 11/2019

GROUP PO		TRANSAC		DESCRIPTION	DEBITS	CREDITS	CURRENT BALANCE
							POST DT
FUND 261 TO	OURISM &	VISITORS					
261-7791-4		TRANSPORTATI EAGE-06/06/19		ION / TRAVEL (FOOD/MILEAGE/LOD)	continued		
1930	12/19 RMB:ME	AP 04/28/19 0 L-OUTDOOR ADV	392964	MANNING, KIM MINNEAPOLIS, MN	48.50		06/03/19
PROJECT# 1930 PROJECT#	12/19 RMB:ME	LS-CANOECOPIA		MANNING, KIM MADISON, WI	32.00		06/03/19
		ACCOU	NT TOTAL		86.30	<sub>3</sub> 00	86.30
1930	12/19 RMB:REG	AP 05/01/19 0 LEITA MEMB. M	392964		20.00		06/03/19
PROJECT# 1930 PROJECT#	12/19 RMB:REC	E.EITA MEMB. M	392964 TG.	MANNING, KIM MUSCATINE	20.00		06/03/19
		ACCOU	NT TOTAL		40.00	.00	40.00
	12/19	UTILITIES / AP 05/16/19 0 ES THRU 05/16	393017	CEDAR FALLS UTILITIES	717.18		06/07/19
		ACCOU.	NT TOTAL		717.18	a 00	717.18
261-7791- 1847	11/19	AP 05/07/19 0	004398	S / SALES TAX IOWA DEPT.OF REVENUE VISITOR & TOURISM	29.19		06/04/19
		ACCOU.	NT TOTAL		29.19	. 00	29.19
		FUND '	TOTAL		900.39	.00	900.39
262-1092-	423.71-01 12/19	VICES & COMM OFFICE SUPPL AP 05/15/19 0	IES / OFF 393010	STOREY KENWORTHY	35.74		05/31/19
		ACCOU	NT TOTAL		35.74	.00	35.74
		UTILITIES / AP 05/05/19 0		CEDAR FALLS UTILITIES	679.30		05/31/19

# PREPARED 06/13/2019, 12:10:46 ACCOUNT ACTIVITY LISTING PAGE 28 PROGRAM GM360L ACCOUNTING PERIOD 11/2019

	O ACCTGTRANSACTION BR PER. CD DATE NUMBER		DEBITS	CREDITS	CURRENT BALANCE POST DT
	SENIOR SERVICES & COMM CT				
262-1092	2-423.85-01 UTILITIES / UTILITIES COMMUNITY CNTR UTILITIES		continued		
	ACCOUNT TOTAL		679.30	.00	679.30
	2-423.86-01 REPAIR & MAINTENANCE /		31.65		05/31/19
1883	12/19 AP 05/09/19 0393009 COPIER CONTRACT COMM CTR 12/19 AP 05/02/19 0393015		245.14		05/31/19
1002	ICE MACHINE CLEANING &				
	ACCOUNT TOTAL		276.79	0.0	276.79
262-1092 2003	2-423.87-01 RENTALS / RENTALS 12/19 AP 06/05/19 0393026	DEEPANCE SAMARAKOON	250.00		06/11/19
1930	REFUND-SECURITY DEPOSIT 12/19 AP 05/30/19 0392960	ERIN O'NEILL-GLEASON	250.00		06/03/19
1930	REFUND-SECURITY DEPOSIT 12/19 AP 05/30/19 0392968	VEENA SHETTIGAR	250.00		06/03/19
	REFUND-SECURITY DEPOSIT  ACCOUNT TOTAL		750.00	.00	750.00
262 1082	2-423.89-08 MISCELLANEOUS SERVICES	z / TDIDS/RIISES			
1883	12/19 AP 05/23/19 0392996 BUS TRIP TO AMANA, IA	HAWKEYE STAGES, INC.	1,111.00		05/31/19
1883	12/19 AP 05/23/19 0392996 BUS TRIP 2 DES MOINES, IA	HAWKEYE STAGES, INC.	1,111.00		05/31/19
	ACCOUNT TOTAL		2,222.00	.00	2,222.00
	FUND TOTAL		3,963.83	.00	3,963.83
	POLICE FORFEITURE FUND				
	POLICE RETIREMENT FUND L-415.54-01 WORKERS COMP / POLICE 12/19 AP 02/22/19 0392966		25,842.50		06/03/19
1930	W/C:C.BARRON-02/22/19 12/19 AP 01/17/19 0392966		6,501.00		06/03/19
	W/C:C.BARRON-01/17/19  ACCOUNT TOTAL		32,343.50	.00	32,343.50
			20, 242, 50	.00	22 243 50
	FUND TOTAL		32,343.50	.00	32,343.50

# PREPARED 06/13/2019, 12:10:46 ACCOUNT ACTIVITY LISTING PAGE 29 PROGRAM GM360L ACCOUNTING PERIOD 11/2019

CITY OF CEDAR FALLS			
GROUP PO ACCTGTRANSACTION NBR NBR PER. CD DATE NUMBER DESCRIPTION	DEBITS	CREDITS	CURRENT BALANCE POST DT
FUND 293 FIRE RETIREMENT FUND 293-4511-414.54-02 WORKERS COMP / FIRE WORKERS COMP 1930 12/19 AP 03/27/19 0392967 MITCHELL INTERNATIONAL, INC. W/C:S.EASTMAN-03/27/19	825.18		06/03/19
ACCOUNT TOTAL	825.18	. 00	825.18
FUND TOTAL	825.18	.00	825.18
FUND 294 LIBRARY RESERVE FUND 295 SOFTBALL PLAYER CAPITAL FUND 296 GOLF CAPITAL FUND 297 REC FACILITIES CAPITAL FUND 298 HEARST CAPITAL FUND 311 DEBT SERVICE FUND FUND 402 WASHINGTON PARK FUND FUND 405 FLOOD RESERVE FUND FUND 405 FLOOD RESERVE FUND FUND 407 VISION IOWA PROJECT FUND 408 STREET IMPROVEMENT FUND FUND 431 2014 BOND FUND 431 2014 BOND FUND 432 2003 BOND FUND 432 2003 BOND FUND 435 1999 TIF FUND 436 2012 BOND 436-1220-431.94-83 CAPITAL PROJECTS / WEST 1ST STREET 2003 12/19 AP 01/03/19 0393025 CODY T. & MEGAN M. HILD 3118-W.1ST ST. RECONST. PARCEL#58-REISSSUE#392183 PROJECT#: 023118  PROJECT#: 023118  PROJECT#: 023118	2,703.33 3,736.67		06/11/19 06/11/19
ACCOUNT TOTAL	6,440.00	.00	6,440.00
FUND TOTAL	6,440.00	.00	6,440.00

FUND 437 2018 BOND FUND 438 2006 BOND FUND FUND 439 2008 BOND FUND

### PREPARED 06/13/2019, 12:10:46 ACCOUNT ACTIVITY LISTING PAGE 30 PROGRAM GM360L ACCOUNTING PERIOD 11/2019

CITY OF CEDAR FALLS GROUP PO ACCTG ----TRANSACTION----DEBITS NBR NBR PER. CD DATE NUMBER DESCRIPTION \_\_\_\_\_ POST DT ----FUND 443 CAPITAL PROJECTS FUND 472 PARKADE RENOVATION FUND 473 SIDEWALK ASSESSMENT FUND 483 ECONOMIC DEVELOPMENT FUND 484 ECONOMIC DEVELOPMENT LAND FUND 541 2018 STORM WATER BONDS FUND 544 2008 SEWER BONDS FUND 545 2006 SEWER BONDS FUND 546 SEWER IMPROVEMENT FUND FUND 547 SEWER RESERVE FUND FUND 548 1997 SEWER BOND FUND FUND 549 1992 SEWER BOND FUND FUND 550 2000 SEWER BOND FUND FUND 551 REFUSE FUND 551-0000-213.00-00 CURRENT LIABILITY / SALES TAX PAYABLE 06/04/19 192.04 11/19 AP 05/07/19 0004398 IOWA DEPT.OF REVENUE SEMI MONTHLY SALES TAX COMMERCIAL GARBAGE A/R .00 192.04 192.04 ACCOUNT TOTAL 551-7775-436.64-02 INSURANCE / HEALTH INS. REIMBURSEMENT 06/04/19 11/19 AP 05/17/19 0004383 ADVANTAGE ADMIN-SECT.105 17.02 HEALTH INS. REIMBURSEMENT 06/04/19 11/19 AP 05/10/19 0004382 ADVANTAGE ADMIN-SECT.105 22,00 1847 HEALTH INS. REIMBURSEMENT 39.02 .00 39.02 ACCOUNT TOTAL 551-7785-436.72-01 OPERATING SUPPLIES / OPERATING SUPPLIES 06/04/19 11/19 AP 05/02/19 0004406 PROFESSIONAL SOLUTIONS 260.65 APRIL CREDIT CARD FEES 06/04/19 11/19 AP 05/02/19 0004410 PROFESSIONAL SOLUTIONS 13.52 1847 APRIL CREDIT CARD FEES .00 274.17 274.17 ACCOUNT TOTAL 551-7785-436.85-01 UTILITIES / UTILITIES 06/07/19 1,577.68 12/19 AP 05/16/19 0393017 CEDAR FALLS UTILITIES UTILITIES THRU 05/16/19 .00 1,577.68 1,577.68 ACCOUNT TOTAL 551-7785-436.86-34 REPAIR & MAINTENANCE / BILLING & COLLECTING 06/07/19 12/19 AP 05/16/19 0393017 CEDAR FALLS UTILITIES 1977 5,366.67 UTILITIES THRU 05/16/19

ACCOUNT TOTAL

.00

5,366.67

5.366.67

# PREPARED 06/13/2019, 12:10:46 ACCOUNT ACTIVITY LISTING PAGE 31 PROGRAM GM360L ACCOUNTING PERIOD 11/2019

CITY OF CEDAR FALLS GROUP PO ACCTG ----TRANSACTION----CREDITS DEBITS NBR NBR PER. CD DATE NUMBER DESCRIPTION POST DT ----FUND 551 REFUSE FUND 551-7785-436.87-02 RENTALS / MATERIAL DISPOSAL/HANDLIN 12/19 AP 05/31/19 0393024 BLACK HAWK CO.LANDFILL 26,825.44 06/11/19 2003 LANDFILL SRV:5/16-5/31/19 ...00 26,825.44 26,825,44 ACCOUNT TOTAL 551-7785-436.89-04 MISCELLANEOUS SERVICES / SALES TAX 06/04/19 79.53 11/19 AP 05/22/19 0004399 IOWA DEPT.OF REVENUE 1847 SEMI MONTHLY SALES TAX COMMERCIAL GARBAGE 06/04/19 11/19 AP 05/07/19 0004398 IOWA DEPT.OF REVENUE 75.69 1847 SEMI MONTHLY SALES TAX COMMERCIAL GARBAGE .00 155.22 155.22 ACCOUNT TOTAL .00 34,430.24 34,430.24 FUND TOTAL FUND 552 SEWER RENTAL FUND 552-2265-436.83-04 TRANSPORTATION&EDUCATION / DUES & MEMBERSHIPS 06/07/19 60.00 12/19 AP 03/23/18 0393022 TOMETICH, PATRICIA RMB:OPER.LICENSE RENEWAL 60.00 .00 60.00 ACCOUNT TOTAL 552-2265-436.86-33 REPAIR & MAINTENANCE / SLUDGE REMOVAL 06/11/19 290.61 12/19 AP 05/31/19 0393024 BLACK HAWK CO.LANDFILL 2003 LANDFILL SRV:5/16-5/31/19 . 00 290.61 290.61 ACCOUNT TOTAL 552-2265-436.86-34 REPAIR & MAINTENANCE / BILLING & COLLECTING 12/19 AP 05/16/19 0393017 CEDAR FALLS UTILITIES 06/07/19 5,366.67 1977 UTILITIES THRU 05/16/19 .00 5,366.67 5,366.67 ACCOUNT TOTAL 552-2265-436.89-04 MISCELLANEOUS SERVICES / SALES TAX 06/04/19 11/19 AP 05/22/19 0004399 IOWA DEPT.OF REVENUE 1,502.69 1847 SEMI MONTHLY SALES TAX COMMERCIAL SEWER 6,207.07 06/04/19 11/19 AP 05/07/19 0004398 IOWA DEPT.OF REVENUE 1847 COMMERCIAL SEWER SEMI MONTHLY SALES TAX 7,709.76 .00 7,709.76 ACCOUNT TOTAL

# PREPARED 06/13/2019, 12:10:46 ACCOUNT ACTIVITY LISTING PAGE 32 PROGRAM GM360L ACCOUNTING PERIOD 11/2019

CITY OF CEDAR FALLS GROUP PO ACCTG ----TRANSACTION----NBR NBR PER. CD DATE NUMBER DESCRIPTION \_\_\_\_\_ POST DT ----FUND 552 SEWER RENTAL FUND 552-7755-436.85-01 UTILITIES / UTILITIES 12/19 AP 05/16/19 0393017 CEDAR FALLS UTILITIES 3,420.48 06/07/19 UTILITIES THRU 05/16/19 3,420.48 ACCOUNT TOTAL 16,847.52 .. 00 16,847.52 FUND TOTAL FUND 553 2004 SEWER BOND FUND 555 STORM WATER UTILITY 555-2230-432.86-34 REPAIR & MAINTENANCE / BILLING & COLLECTING 06/07/19 5,366.66 12/19 AP 05/16/19 0393017 CEDAR FALLS UTILITIES UTILITIES THRU 05/16/19 . 00 5,366.66 ACCOUNT TOTAL 5,366.66 . 00 5,366.66 FUND TOTAL 5,366.66 FUND 570 SEWER ASSESSMENT FUND 606 DATA PROCESSING FUND 606-1078-441.64-02 INSURANCE / HEALTH INS. REIMBURSEMENT 100.00 06/04/19 11/19 AP 05/10/19 0004382 ADVANTAGE ADMIN-SECT.105 HEALTH INS. REIMBURSEMENT .. 00 100.00 100.00 ACCOUNT TOTAL 606-1078-441.81-43 PROFESSIONAL SERVICES / LIBRARY COMPUTER SERVICES 05/31/19 702.91 12/19 AP 04/30/19 0393004 OCLC, INC. 1882 CATLG & METADTA MNTLY SUB 05/31/19 12/19 AP 04/26/19 0392992 DEMCO, INC 4,217.00 1882 SECURITYGATE SUB 5/21/19- 5/20/20 4,919.91 4,919,91 .00 ACCOUNT TOTAL 606-1078-441.82-10 COMMUNICATION / TELEPHONE HOLDING ACCOUNT 06/03/19 12/19 AP 05/19/19 0392969 VERIZON WIRELESS 840.27 1930 WIRELESS SRV:5/20-6/19/19 840.27 . 00 ACCOUNT TOTAL 840.27 .00 5,860.18 5,860.18 FUND TOTAL

### PREPARED 06/13/2019, 12:10:46 ACCOUNT ACTIVITY LISTING PAGE 33 PROGRAM GM360L ACCOUNTING PERIOD 11/2019

CITY OF CEDAR FALLS \_\_\_\_\_\_ GROUP PO ACCTG ----TRANSACTION----CREDITS DEBITS BALANCE NBR NBR PER, CD DATE NUMBER DESCRIPTION POST DT ----FUND 680 HEALTH INSURANCE FUND 680-1902-457.51-01 INSURANCE / HEALTH INSURANCE 06/04/19 70,912.53 11/19 AP 05/31/19 0004417 WELLMARK IOWA HEALTH CLAIMS PROCESSING 06/04/19 WELLMARK IOWA 38,328.54 1847 11/19 AP 05/24/19 0004426 HEALTH CLAIMS PROCESSING 06/04/19 22,045.09 1847 11/19 AP 05/22/19 0004390 EXPRESS SCRIPTS, INC. RX CLAIMS PROCESSING 06/04/19 WELLMARK IOWA 61,554.54 11/19 AP 05/17/19 0004425 1847 HEALTH CLAIMS PROCESSING 33,940.12 06/04/19 WELLMARK IOWA 1847 11/19 AP 05/10/19 0004424 HEALTH CLAIMS PROCESSING 06/04/19 21,592.53 11/19 AP 05/07/19 0004389 EXPRESS SCRIPTS, INC. 1847 RX CLAIMS PROCESSING WELLMARK IOWA 47,121.86 06/04/19 1847 11/19 AP 05/03/19 0004423 HEALTH CLAIMS PROCESSING 06/04/19 31,872.97 11/19 AP 05/02/19 0004422 WELLMARK IOWA 1847 HEALTH CLAIMS PROCESSING .00 327,368,18 327,368.18 ACCOUNT TOTAL 680-1902-457.51-06 INSURANCE / DENTAL INSURANCE 06/04/19 851.61 11/19 AP 05/02/19 0004418 WELLMARK IOWA MAY 2019 DENTAL POLICE UNION 06/04/19 221.11 11/19 AP 05/02/19 0004419 WELLMARK IOWA 1847 FIRE UNION MAY 2019 DENTAL 06/04/19 WELLMARK IOWA 2,574.77 11/19 AP 05/02/19 0004420 1847 NON-UNION MAY 2019 DENTAL 06/04/19 11/19 AP 05/02/19 0004421 WELLMARK IOWA 990.95 1847 PUBLIC WORKS/PARKS UNION MAY 2019 DENTAL 4,638.44 .00 4,638,44 ACCOUNT TOTAL 332.006.62 332,006,62 .00 FUND TOTAL FUND 681 HEALTH SEVERANCE 681-1902-457.51-10 INSURANCE / HEALTH SEVERANCE PAYMENTS 06/11/19 102.80 12/19 AP 06/10/19 0393031 LUX, JOSH 2003 RMB:HEALTH SEV.1/2 MAY'19 212.21 06/05/19 REGENOLD, SHARON K. 1955 12/19 AP 06/03/19 0392978 RMB:APR.2019 HEALTH SEV. 06/05/19 212.21 1955 12/19 AP 06/03/19 0392978 REGENOLD, SHARON K. RMB: MAY 2019 HEALTH SEV. 06/05/19 LUX, JOSH 102.80 1955 12/19 AP 05/24/19 0392976 RMB: HEALTH SEV. 1/2 MAY'19 630.02 a 0 0 630.02 ACCOUNT TOTAL

### PREPARED 06/13/2019, 12:10:46 ACCOUNT ACTIVITY LISTING PAGE 34 PROGRAM GM360L ACCOUNTING PERIOD 11/2019

CITY OF CEDAR FALLS GROUP PO ACCTG ----TRANSACTION----DEBITS CREDITS NBR NBR PER. CD DATE NUMBER DESCRIPTION \_\_\_\_\_\_ POST DT ----FUND 681 HEALTH SEVERANCE 630.02 630.02 . 00 FUND TOTAL FUND 682 HEALTH INSURANCE - FIRE FUND 685 VEHICLE MAINTENANCE FUND FUND 686 PAYROLL FUND 686-0000-222.01-00 PAYROLL LIABILITY / FEDERAL TAXES 06/04/19 11/19 AP 05/28/19 0004413 UNITED STATES TREASURY 56,108.05 1847 FEDERAL WITHHOLDING TAX 05/24/19 PAYROLL 11/19 AP 05/13/19 0004412 UNITED STATES TREASURY 53.982.91 06/04/19 1847 FEDERAL WITHHOLDING TAX 05/10/19 PAYROLL 110,090.96 .00 110,090.96 ACCOUNT TOTAL 686-0000-222.02-00 PAYROLL LIABILITY / STATE WITHHOLDING 06/04/19 11/19 AP 05/24/19 0004401 IOWA DEPT.OF REVENUE 26,002.11 05/24/19 PAYROLL STATE WITHHOLDING TAX 11/19 AP 05/13/19 0004400 IOWA DEPT.OF REVENUE 06/04/19 25,262,50 1847 STATE WITHHOLDING TAX 05/10/19 PAYROLL .00 51,264,61 51,264.61 ACCOUNT TOTAL 686-0000-222.03-00 PAYROLL LIABILITY / FICA 11/19 AP 05/28/19 0004413 UNITED STATES TREASURY 64.428.60 06/04/19 1847 05/24/19 PAYROLL SS & MQGE/MEDICARE TAX 06/04/19 11/19 AP 05/13/19 0004412 UNITED STATES TREASURY 62,227.90 1847 SS & MQGE/MEDICARE TAX 05/10/19 PAYROLL 126,656.50 .00 126,656.50 ACCOUNT TOTAL 686-0000-222.04-00 PAYROLL LIABILITY / IPERS 06/04/19 114,386.18 11/19 AP 05/31/19 0004397 I.P.E.R.S. IPERS MAY 2019 114,386.18 .00 114,386.18 ACCOUNT TOTAL 686-0000-222.05-00 PAYROLL LIABILITY / OTHER DEDUCTIONS PAYABLE 06/05/19 12/19 AP 06/05/19 0392971 ADVANTAGE ADMINISTRATORS 6,769,13 CAFETERIA PLAN: 06/07/19 06/05/19 12/19 AP 06/05/19 0392973 BLACK HAWK CO.SHERIFF 494.74 1958 GARNISHMENT #SCSC008196 06/04/19 11/19 AP 05/28/19 0004387 COLLECTION SERVICES CENTER 1,325.26 1847 05/24/19 PAYROLL CHILD SUPPORT PAYMENTS VOYA FINANCIAL 10,658.97 06/04/19 1847 11/19 AP 05/22/19 0004416

1,325.26

05/24/19 PAYROLL

11/19 AP 05/13/19 0004386 COLLECTION SERVICES CENTER

EMPLOYEE 457 CONTRIBUTION

1847

06/04/19

### PREPARED 06/13/2019, 12:10:46 ACCOUNT ACTIVITY LISTING PAGE 35 PROGRAM GM360L ACCOUNTING PERIOD 11/2019

CITY OF CEDAR FALLS \_\_\_\_\_\_ GROUP PO ACCTG ----TRANSACTION----DEBITS CREDITS BALANCE NBR NBR PER. CD DATE NUMBER DESCRIPTION FUND 686 PAYROLL FUND 686-0000-222.05-00 PAYROLL LIABILITY / OTHER DEDUCTIONS PAYABLE continued CHILD SUPPORT PAYMENTS 05/10/19 PAYROLL 06/04/19 11/19 AP 05/08/19 0004415 VOYA FINANCIAL 10,658.97 1847 EMPLOYEE 457 CONTRIBUTION 05/10/19 PAYROLL .00 31,232.33 31,232.33 ACCOUNT TOTAL 686-0000-222.14-00 PAYROLL LIABILITY / POLICE & FIRE RETIREMENT 11/19 AP 05/31/19 0004402 MUNICIPAL FIRE & POLICE RETIR 119,313.75 06/04/19 1847 POLICE RETIREMENT 06/04/19 11/19 AP 05/31/19 0004402 MUNICIPAL FIRE & POLICE RETIR 34,420.10 1847 FIRE RETIREMENT .00 153,733.85 ACCOUNT TOTAL 153,733.85 .00 587,364.43 FUND TOTAL 587,364.43 FUND 687 WORKERS COMPENSATION FUND 687-1902-457.51-02 INSURANCE / WORKERS COMP INSURANCE 12/19 AP 03/05/19 0392958 CEDAR VALLEY MEDICAL SPECIALI 1,723.80 06/03/19 1930 W/C:K.TEGTMEIER-03/05/19 390.10 06/03/19 EASTERN IOWA THERAPEUTICS-ALI 1930 12/19 AP 01/29/19 0392959 W/C:K.LEWIS-01/29/19 390.10 06/03/19 EASTERN IOWA THERAPEUTICS-ALI 1930 12/19 AP 01/28/19 0392959 W/C:K.LEWIS-01/28/19 386.34 06/03/19 12/19 AP 01/24/19 0392959 EASTERN IOWA THERAPEUTICS-ALI 1930 W/C:K.LEWIS-01/24/19 06/03/19 386.34 1930 12/19 AP 01/22/19 0392959 EASTERN IOWA THERAPEUTICS-ALI W/C:K.LEWIS-01/22/19 EASTERN IOWA THERAPEUTICS-ALI 457.78 06/03/19 1930 12/19 AP 01/21/19 0392959 W/C:K.LEWIS-01/21/19 EASTERN IOWA THERAPEUTICS-ALI 386.34 06/03/19 1930 12/19 AP 01/16/19 0392959 W/C:K.LEWIS-01/16/19 06/03/19 426.76 1930 12/19 AP 01/15/19 0392959 EASTERN IOWA THERAPEUTICS-ALI W/C:K.LEWIS-01/15/19 661.19 06/11/19 12/19 AP 08/23/18 0393035 STONERIVER PHARMACY SOLUTIONS 2003 W/C:D.ADAMS-8/6-8/23/18 5,208.75 .00 5,208.75 ACCOUNT TOTAL 5,208,75 .00 5,208.75 FUND TOTAL

# PREPARED 06/13/2019, 12:10:46 ACCOUNT ACTIVITY LISTING PAGE 36 PROGRAM GM360L ACCOUNTING PERIOD 11/2019

CITY OF CEDAR FALLS GROUP PO ACCTG ----TRANSACTION----DEBITS NBR NBR PER. CD DATE NUMBER DESCRIPTION \_\_\_\_\_ POST DT ----FUND 688 LTD INSURANCE FUND FUND 689 LIABILITY INSURANCE FUND 689-1902-457.51-05 INSURANCE / LIABILITY INSURANCE 420.25 06/07/19 12/19 AP 04/15/19 0393020 JACOB MARTIN RMB:SIDEWALK REPAIR 2703 CEDAR HEIGHTS 12/19 AP 04/15/19 0393018 GARRETT MOSES 522.75 06/07/19 1977 RMB:SIDEWALK REPAIR 2619 CEDAR HEIGHTS 12/19 AP 03/20/19 0393036 WITHAM AUTO CENTERS 86.80 06/11/19 2003 DAMAGED PD14-STRUCK CURB CHECK & CORRECT ALIGNMENT 12/19 AP 03/14/19 0393032 MICHAEL AND LLONNA JENSEN 06/11/19 17,155.96 2003 LIAB:SEWER BACKUP 3/14/19 3508 CYPRESS AVENUE ACCOUNT TOTAL 18,185.76 .00 18,185.76 .00 18,185.76 18,185.76 FUND TOTAL FUND 724 TRUST & AGENCY FUND 727 GREENWOOD CEMETERY P-CARE FUND 728 FAIRVIEW CEMETERY P-CARE FUND 729 HILLSIDE CEMETERY P-CARE FUND 790 FLOOD LEVY

GRAND TOTAL

1,220,209.80

7.90

1,220,201.90

# Council Invoices for Council Meeting 6/17/19 ACCOUNT ACTIVITY LISTING PAGE 1

PREPARED 06/13/2019, 12:04:54 PROGRAM GM360L

CITY OF CEDAR FALLS

ACCOUNTING PERIOD 11/2019

GROUP PO NBR NBR	ACCTGTRANSACTION PER. CD DATE NUMBER		DEBITS	CREDITS	CURRENT BALANCE
FUND 101 GE	MEDAI DINI				1051 51
	NERAL FUND 41.71-01 OFFICE SUPPLIES / OF	FICE SUDDITES			
1959	12/19 AP 05/23/19 0000000	STOREY KENWORTHY	1.85		06/13/19
1959	POST ITS, COR. TAPE, STAPLES 12/19 AP 05/15/19 0000000	STOREY KENWORTHY	20.02		06/13/19
1959	COPY PAPER 12/19 AP 05/09/19 0000000	STOREY KENWORTHY	16.19		06/13/19
1959	PKT FOLDERS, LEGAL PAD, PEN 12/19 AP 05/01/19 0000000	STOREY KENWORTHY	20.02		06/13/19
	COPY PAPER				
1959	12/19 AP 05/01/19 0000000 TAPE,PENS	STOREY KENWORTHY	5.99		06/13/19
	ACCOUNT TOTAL		64.07	00	64.07
101-1028-4	41.71-01 OFFICE SUPPLIES / OF	FICE SUPPLIES			
1959	12/19 AP 05/23/19 0000000 POST ITS,COR.TAPE,STAPLES	STOREY KENWORTHY SCANNED STAMP	13,38		06/13/19
1959	12/19 AP 05/16/19 0000000	STOREY KENWORTHY	2.50		06/13/19
1959	PEN INK REFILLS 12/19 AP 05/15/19 0000000	STOREY KENWORTHY	48.61		06/13/19
1959	COPY PAPER 12/19 AP 05/09/19 0000000	STOREY KENWORTHY	20.24		06/13/19
1959	PKT FOLDERS, LEGAL PAD, PEN 12/19 AP 05/01/19 0000000	STOREY KENWORTHY	48.61		06/13/19
1959	COPY PAPER 12/19 AP 05/01/19 0000000	STOREY KENWORTHY	7.49		06/13/19
	TAPE, PENS				
	ACCOUNT TOTAL		140.83	.00	140.83
101-1028-4	41.81-53 PROFESSIONAL SERVICE	S / JOB NOTICES			
1959	12/19 AP 06/02/19 0000000 PAPER STATEMENT FEE	COURIER COMMUNICATIONS	5.00		06/13/19
1959	12/19 AP 06/02/19 0000000 JUNE 30K IMPRESSIONS	COURIER COMMUNICATIONS ONLINE	450.00		06/13/19
1959	12/19 AP 05/28/19 0000000 ONLINE SEARCH BOOST	COURIER COMMUNICATIONS	39.00		06/13/19
1959	12/19 AP 05/14/19 0000000	COURIER COMMUNICATIONS	400.47		06/13/19
	JOB AD:RESERVE POLICE	CLASSIFIED PACKAGE			
	ACCOUNT TOTAL		894,47	.00	894.47
101-1028-4	41.83-04 TRANSPORTATION&EDUCA	TION / DUES & MEMBERSHIPS			
1952	12/19 AP 05/03/19 0131191 SHRM*MEMBER601041606	US BANK MEMBERSHIP-B BALVANZ	189.00		06/06/19
	ACCOUNT TOTAL		189.00	. 00	189.00

# PREPARED 06/13/2019, 12:04:54 ACCOUNT ACTIVITY LISTING PAGE 2 PROGRAM GM360L ACCOUNTING PERIOD 11/2019

PREPARED 06/13/2019, 12:04:54
PROGRAM GM360L
CITY OF CEDAR FALLS
GROUP PO ACCTG ---TRANSACTION--NBR NBR PER. CD DATE NUMBE

ROUP F	PO ACCTGTRANSACTION BR PER. CD DATE NUMB		DEBITS	CREDITS	CURRENT BALANCE
101	COMPONE DININ				TOBY DI
	GENERAL FUND 3-441.83-06 TRANSPORTATION&EDU	CATION / EDUCATION			
	12/19 AP 04/25/19 0131191		50.00		06/06/19
	EB IAPELRA 2019 SPRIN	SPRING CONF'19 B BALVANZ			
	ACCOUNT TOT	AL	50.00	.00	50.00
101-1048	3-441.71-01 OFFICE SUPPLIES /	OFFICE SUPPLIES			
1959	12/19 AP 05/23/19 0000000		.31		06/13/19
	POST ITS, COR. TAPE, STAPLES				
1959	12/19 AP 05/15/19 0000000	STOREY KENWORTHY	3.57		06/13/19
1959	COPY PAPER 12/19 AP 05/09/19 0000000	STOREY KENWORTHY	2.70		06/13/19
1333	PKT FOLDERS, LEGAL PAD, PEN	BIOREI REMORINI	2,70		00/10/13
1959	12/19 AP 05/01/19 0000000	STOREY KENWORTHY	3.57		06/13/19
	COPY PAPER	GEODEN VENNODENV	1,00		06/13/19
1959	12/19 AP 05/01/19 0000000 TAPE,PENS	STOREY KENWORTHY	1.00		06/13/19
	ACCOUNT TOTA	AL	11.15	. 00	11.15
		/ DURG BOOKS MAGNETINES			
2012	3-441.72-11 OPERATING SUPPLIES 12/19 AP 06/01/19 0000000		572.45		06/13/19
5012	WESTLAW INFORMATION		0.212		
			550 45	0.0	EEO 45
	ACCOUNT TOTA	AL	572.45	. 00	572.45
101-1048	3-441.81-29 PROFESSIONAL SERVI	CES / LEGAL CONSULTANTS			
2012	12/19 AP 06/05/19 0000000	SWISHER & COHRT, P.L.C.	19.00		06/13/19
	LGL:MISC MATTERS	05/03/19	660,00		06/13/19
2012	12/19 AP 06/01/19 0000000 LGL:QUICKEN LOANS	REDFERN, MASON, LARSEN & MOORE, 05/03/19-05/09/19	660.00		06/13/19
2012	12/19 AP 06/01/19 0000000		300.00		06/13/19
	LGL:GENERAL MATTERS	05/01/19-05/29/19			
2012	12/19 AP 06/01/19 0000000		1,083.00		06/13/19
PROJECT	LGL:GREENHILL VILL.9TH AD F#: 023006	04/08/19-05/29/19			
11100201					
	ACCOUNT TOT.	AL	2,062.00	.00	2,062.00
101-1049	3-441.83-06 TRANSPORTATION&EDU	CATTON / EDUCATION			
1952	12/19 AP 04/25/19 0131191		75.00		06/06/19
	EB IAPELRA 2019 SPRIN	SPRING CONF'19 C SOLE			
	ACCOUNT TOT.	λī.	75.00		75.00
	ACCOUNT TOTA	20	73.00		,5.00

ACCOUNT ACTIVITY LISTING PAGE 3 PREPARED 06/13/2019, 12:04:54 ACCOUNTING PERIOD 11/2019 PROGRAM GM360L CITY OF CEDAR FALLS

GROUP I	O ACCTGTRANSACTION R PER. CD DATE NUMBER	DESCRIPTION	DEBITS	CREDITS	CURRENT BALANCE - POST DT
	GENERAL EVIND				
	,,,	JS BANK	54.16		06/06/19
1953	AMZN MKTP US*MN00A0B41 AM 12/19 AP 05/01/19 0131191 U AMZN MKTP US*MZ6IO92W0 AM		12.67		06/06/19
	ACCOUNT TOTAL		66.83	.00	66.83
101-106	-423.89-20 MISCELLANEOUS SERVICES	/ ADULT BOOKS			
1953	12/19 AP 05/09/19 0131191 U AMZN MKTP US*MN2LU2J81		21.17		06/06/19
	ACCOUNT TOTAL		21.17	<b>∷≟ 0 0</b>	21.17
101-106	-423.89-33 MISCELLANEOUS SERVICES	/ FRIENDS SUPPORTED PROGRAM			
1953		JS BANK FOTL:YOUTH ZIPLOC BAGS	19.92		06/06/19
1953	12/19 AP 05/20/19 0131191 U	JS BANK	19.39		06/06/19
1953	AMZN MKTP US*MN9H905V1 12/19 AP 05/17/19 0131191 U	FOTL:ADULT-CUPS US BANK	26.83		06/06/19
1953	AMZN MKTP US*MN4NL60F0 AM 12/19 AP 05/13/19 0131191 U	FOTL:ADULT CRYSTAL LIGHT IS BANK	18.74		06/06/19
	LIMITED EDITION COMICS	FOTL: YA STRANGER THINGS			
1953	12/19 AP 05/06/19 0131191 U	JS BANK FOTL:YTH BEADS	49.95		06/06/19
1953	12/19 AP 05/06/19 0131191 U	JS BANK	113.55		06/06/19
1953	LULU 12/19 AP 05/06/19 0131191	FOTL:ADULT CEDAR VALLEY JS BANK	39.52		06/06/19
1953	WM SUPERCENTER #1496 12/19 AP 05/02/19 0131191 U	FOTL:YA CUPCAKES & IS BANK	110.75		06/06/19
	FITNESS FINDERS INC	FOTL: YOUTH BOOK CHARMS	24.00		06/06/10
1953	12/19 AP 05/01/19 0131191 U AMZN MKTP US*MZ20H4Q52 AM	JS BANK FOTL:YOUTH BUBBLE JUICE 4	24.99		06/06/19
1953	12/19 AP 04/29/19 0131191 ULULU	JS BANK FOTL:ADULT WRITERS OF THE	251,84		06/06/19
1953	12/19 AP 04/26/19 0131191 U	JS BANK	239.26		06/06/19
1953	4IMPRINT 12/19 AP 04/25/19 0131191 U	FOTL:OUTREACH PENS 4 JS BANK	99.99		06/06/19
	HY VEE 1052	FOTL:YOUTH COOKIES 4 CVYR	39.90		06/06/19
1953	12/19 AP 04/24/19 0131191 U HOBBY-LOBBY #0135	FOTL:YOUTH PLATES, CUPS,			
1953	12/19 AP 04/23/19 0131191 U AMZN MKTP US*MZ31T4162 AM	JS BANK FOTL:YOUTH CLOTHESPINS 4	9.99		06/06/19
1953	12/19 AP 04/23/19 0131191 U	JS BANK		9.99	06/06/19
1953	AMZN MKTP US AMZN.COM/BIL 12/19 AP 04/23/19 0131191 U HY VEE 1052	FOTL: YOUTH REFUND FOR US BANK FOTL: YOUTH PUNCH & SNACK	24.16		06/06/19
			1,088.78	9.99	1,078.79
	ACCOUNT TOTAL		1,000.70	2.22	1,0/0./9

#### PREPARED 06/13/2019, 12:04:54 ACCOUNT ACTIVITY LISTING PAGE 4 PROGRAM GM360L ACCOUNTING PERIOD 11/2019

CITY OF CEDAR FALLS GROUP PO ACCTG ----TRANSACTION----NBR NBR PER. CD DATE NUMBER DESCRIPTION POST DT ----FUND 101 GENERAL FUND 101-1060-423.89-34 MISCELLANEOUS SERVICES / ENDOWMENT SUPPORTED PROG. 114.00 06/06/19 12/19 AP 05/14/19 0131191 US BANK SP \* MYINTENT.ORG FOTL: CO-LAB WASHERS AND PROJECT#: 032025 971.00 06/06/19 12/19 AP 05/14/19 0131191 US BANK 1953 BERG 2 RMB SLP 19: JIMMY JIMMY JOHNS - 496 153.00 06/06/19 1953 12/19 AP 05/13/19 0131191 US BANK GOOGLE \*RWGC BERG 2 RMB SLP 19: CHIPS 12/19 AP 05/13/19 0131191 US BANK 8.19 06/06/19 1953 AMZN MKTP US\*MN87X2ZV0 FOTL CO-LAB: BIC LIGHTER PROJECT#: 032025 06/06/19 12/19 AP 05/10/19 0131191 US BANK 105.64 1953 FOTL: CO-LAB THREAD, CABLE AMZN MKTP US\*MN4G81490 AM PROJECT#: 032025 318.21 06/06/19 12/19 AP 05/07/19 0131191 US BANK UNIVERSAL MERC EXCHNGE BERG 2 RMB SLP: DOG TAG 29.62 06/06/19 1953 12/19 AP 05/06/19 0131191 US BANK FOTL: CO-LAB DESKTOP AMZN MKTP US\*MZ2YJ4IB0 PROJECT#: 032025 12/19 AP 05/03/19 0131191 US BANK 128.40 06/06/19 1953 AMZN MKTP US\*MZ22Z69E0 AM FOTL: CO-LAB SEWING MCHNE PROJECT#: 032025 12/19 AP 05/03/19 0131191 US BANK 6.59 06/06/19 1953 AMZN MKTP US\*MZ1CV89A0 FOTL: CO-LAB SCHMETZ PROJECT#: 032025 12/19 AP 05/02/19 0131191 US BANK 157.50 06/06/19 1953 FOTL: CO-LAB SHIELD 3D PTR REGAL PLASTIC / REGAL GRA PROJECT#: 032025 12/19 AP 05/01/19 0131191 US BANK 198.00 06/06/19 1953 FOTL: CO-LAB AUTODSK MEDIA TECHSOUP PROJECT#: 032025 381.47 06/06/19 12/19 AP 04/29/19 0131191 US BANK 1953 FOTL: CO-LAB ADOBE CREATVE ADOBE \*CREATIVE CLOUD PROJECT#: 032025 12/19 AP 04/26/19 0131191 US BANK 599.88 06/06/19 1953 FOTL: CO-LAB ADOBE CREATVE ADOBE \*CREATIVE CLOUD PROJECT#: 032025 60.98 06/06/19 12/19 AP 04/24/19 0131191 US BANK 1953 AMZN MKTP US\*MZ5YY5P22 FOTL: CO-LAB EQUIP: 3DPRNTR PROJECT#: 032025 3,232.48 ACCOUNT TOTAL 3,232,48 . 00 101-1061-423.89-20 MISCELLANEOUS SERVICES / ADULT BOOKS 06/06/19 13.56 12/19 AP 05/13/19 0131191 US BANK AMAZON.COM\*MN0I76ZE2 AMZN ADULT BOOKS 12/19 AP 05/09/19 0131191 US BANK 12.59 06/06/19 1953

29.77

06/06/19

AMAZON COM\*MNONW10J2 AMZN

12/19 AP 05/07/19 0131191 US BANK

1953

ADULT BOOKS

#### PREPARED 06/13/2019, 12:04:54 ACCOUNT ACTIVITY LISTING PAGE 5 PROGRAM GM360L ACCOUNTING PERIOD 11/2019

CITY OF CEDAR FALLS GROUP PO ACCTG ----TRANSACTION----NBR NBR PER. CD DATE NUMBER DESCRIPTION DEBITS \_\_\_\_\_ POST DT ----FUND 101 GENERAL FUND continued 101-1061-423.89-20 MISCELLANEOUS SERVICES / ADULT BOOKS AMAZON.COM\*MZ8JF7YS0 AMZN ADULT BOOKS 17.37 06/06/19 12/19 AP 04/30/19 0131191 US BANK 1953 ADULT BOOKS AMAZON.COM\*MZ9HL1SK0 AMZN 12/19 AP 04/29/19 0131191 US BANK 8.99 06/06/19 1953 ADULT BOOKS AMAZON.COM\*MZ37S5H62 AMZN 82,28 .00 82.28 ACCOUNT TOTAL 101-1061-423.89-22 MISCELLANEOUS SERVICES / YOUTH BOOKS 06/06/19 9.71 12/19 AP 05/20/19 0131191 US BANK 1953 AMAZON.COM\*MN8JN0521 AMZN YOUTH BOOKS 06/06/19 20.56 1953 12/19 AP 05/14/19 0131191 US BANK YOUTH BOOKS AMZN MKTP US\*MN4WJ9TQ2 US BANK 27.99 06/06/19 1953 12/19 AP 05/10/19 0131191 AMAZON, COM\*MN95S6LP0 AMZN YOUTH BOOKS 06/06/19 4.99 1953 12/19 AP 04/23/19 0131191 US BANK YOUTH BOOKS AMAZON.COM\*MZ9MK0V90 AMZN US BANK 11.98 06/06/19 1953 12/19 AP 04/23/19 0131191 AMAZON.COM\*MZ02301J2 AMZN YOUTH BOOKS 75.23 .00 75.23 ACCOUNT TOTAL 101-1061-423.89-24 MISCELLANEOUS SERVICES / ADULT AUDIO 06/06/19 13.98 12/19 AP 04/29/19 0131191 US BANK ADULT CD MUSIC AMAZON.COM\*MZ1LY4HE2 AMZN 18.98 06/06/19 1953 12/19 AP 04/29/19 0131191 US BANK AMAZON.COM\*MZ37S5H62 AMZN ADULT CD MUSIC 32.96 ...00 32.96 ACCOUNT TOTAL 101-1061-423.89-25 MISCELLANEOUS SERVICES / ADULT VIDEO 20.06 06/06/19 12/19 AP 05/17/19 0131191 US BANK 1953 ADULT VIDEOS AMAZON.COM\*MN2KH5MA1 AMZN 37.39 06/06/19 1953 12/19 AP 05/10/19 0131191 US BANK AMZN MKTP US\*MN2BN7TR1 ADULT VIDEOS 30.04 06/06/19 1953 12/19 AP 05/09/19 0131191 US BANK ADULT VIDEOS AMAZON.COM\*MN3J42CK2 AMZN 57.84 06/06/19 1953 12/19 AP 05/09/19 0131191 US BANK ADULT VIDEOS AMAZON.COM\*MN0FQ5FX0 AMZN 39.96 06/06/19 1953 12/19 AP 05/07/19 0131191 US BANK AMAZON.COM\*MZ8JF7YS0 AMZN ADULT VIDEOS 13.99 06/06/19 1953 12/19 AP 05/06/19 0131191 US BANK ADULT VIDEOS AMAZON.COM\*MN8VF2CP1 AMZN .00 199.28 ACCOUNT TOTAL 199.28

#### ACCOUNT ACTIVITY LISTING PAGE 6 ACCOUNTING PERIOD 11/2019

19.27

06/06/19

PROGRAM GM360L CITY OF CEDAR FALLS

1952

12/19 AP 05/02/19 0131191

US BANK

PREPARED 06/13/2019, 12:04:54

GROUP PO ACCTG ---TRANSACTION----DEBITS CREDITS BALANCE NBR NBR PER. CD DATE NUMBER DESCRIPTION \_\_\_\_\_ POST DT ----FUND 101 GENERAL FUND 101-1061-423.89-36 MISCELLANEOUS SERVICES / YOUTH VIDEO 21.84 06/06/19 12/19 AP 05/16/19 0131191 US BANK AMZN MKTP US\*MN7JT3EL2 AM YOUTH VIDEOS 54.70 06/06/19 12/19 AP 05/13/19 0131191 US BANK 1953 YOUTH VIDEOS AMZN MKTP US\*MN1WK03K2 AM 15,00 06/06/19 US BANK 1953 12/19 AP 05/09/19 0131191 YOUTH VIDEOS AMAZON.COM\*MN8KW6OX2 AMZN 15.00 06/06/19 1953 12/19 AP 04/26/19 0131191 US BANK YOUTH VIDEOS AMAZON.COM\*MZ3KU4DJ1 06/06/19 1953 12/19 AP 04/23/19 0131191 US BANK 46.74 AMZN MKTP US\*MZ5FP3MD0 AM YOUTH VIDEOS ACCOUNT TOTAL 153.28 .00 153.28 101-1118-441.71-01 OFFICE SUPPLIES / OFFICE SUPPLIES 10.00 06/13/19 12/19 AP 06/04/19 0000000 KIRK GROSS COMPANY NAME PLATE-A HUISMAN STOREY KENWORTHY 6.01 06/13/19 12/19 AP 05/28/19 0000000 1929 SCISSORS .31 06/13/19 1959 12/19 AP 05/23/19 0000000 STOREY KENWORTHY POST ITS, COR. TAPE, STAPLES STOREY KENWORTHY 12.49 06/13/19 12/19 AP 05/16/19 0000000 1959 STAPLER, STAPLE REMOVER 3.57 06/13/19 STOREY KENWORTHY 1959 12/19 AP 05/15/19 0000000 COPY PAPER 06/13/19 STOREY KENWORTHY 2.70 12/19 AP 05/09/19 0000000 1959 PKT FOLDERS, LEGAL PAD, PEN STOREY KENWORTHY 3.57 06/13/19 12/19 AP 05/01/19 0000000 1959 COPY PAPER 06/13/19 1.00 12/19 AP 05/01/19 0000000 STOREY KENWORTHY 1959 TAPE, PENS .00 39.65 39.65 ACCOUNT TOTAL 101-1118-441.83-05 TRANSPORTATION&EDUCATION / TRAVEL (FOOD/MILEAGE/LOD) 06/06/19 12/19 AP 05/10/19 0131191 US BANK 29.88 1952 MEAL: ENGINEER CANDIDATE MULLIGAN S BRICK OVEN GRI 06/06/19 US BANK 1,203.54 1952 12/19 AP 05/03/19 0131191 HOTEL: GAINES-CV COALITION LIAISON CAPITOL HILL HOT 06/06/19 1952 12/19 AP 05/03/19 0131191 US BANK 12.57 MEAL: GAINES-CV COALITION GAB TERM B DCA 30.00 06/06/19 US BANK 1952 12/19 AP 05/03/19 0131191 UNITED 0162604475657 BAGGAGE: GAINES-CV COALITI 12,00 06/06/19 1952 12/19 AP 05/03/19 0131191 US BANK PARKING: GAINES-CV COALITI RPS CEDAR RAPIDS AIRPORT 06/06/19 12/19 AP 05/02/19 0131191 US BANK 10.58 1952 AU BON PAIN HO20089611 MEAL: GAINES-CV COALITION

#### ACCOUNT ACTIVITY LISTING PAGE 7 ACCOUNTING PERIOD 11/2019

PROGRAM GM360L

PREPARED 06/13/2019, 12:04:54

ROUP F	PO ACCTGTRANSACTION BR PER. CD DATE NUMBER	DESCRIPTION	DEBITS	CREDITS	CURRENT BALANCE POST DT
PUND 101	GENERAL FUND				
		TION / TRAVEL (FOOD/MILEAGE/LOD) TAXI:GAINES-CV COALITION	continued		
1952	12/19 AP 05/01/19 0131191	US BANK	29.88		06/06/19
1952	CLYDE'S GALLERY PLACE 12/19 AP 05/01/19 0131191	MEAL:GAINES-CV COALITION US BANK	5.78		06/06/19
1952	STARBUCKS STORE 10439 12/19 AP 04/30/19 0131191	MEAL:GAINES-CV COALITION US BANK	18.34		06/06/19
1952	DUBLINER 12/19 AP 04/30/19 0131191	MEAL:GAINES-CV COALITION US BANK	11.02		06/06/19
1952	CASEYS CEDAR FALLS 12/19 AP 04/30/19 0131191	FUEL:GAINES-CV COALITION US BANK	5.91		06/06/19
1952	SQ *H2O GLOBAL INVE 12/19 AP 04/30/19 0131191	TAXI:GAINES-CV COALITION US BANK	6.35		06/06/19
1952	SQ *UVC 12/19 AP 04/30/19 0131191	TAXI:GAINES-CV COALITION US BANK	30.00		06/06/19
1952	UNITED 0162604210356 12/19 AP 04/30/19 0131191	BAGGAGE:GAINES-CV COALITI US BANK	14.97		06/06/19
1952	CID JV CEDAR RIDGE 12/19 AP 04/30/19 0131191	MEAL:GAINES CV COALITION US BANK	2.00		06/06/19
1952	RPS CEDAR RAPIDS AIRPORT 12/19 AP 04/29/19 0131191	PARKING: GAINES CV COALITI US BANK	10.25		06/06/19
	SQ *UVC  ACCOUNT TOTAL	TAXI:GAINES CV COALITION	1,452.34	.00	1,452.34
101-1158	3-441.71-01 OFFICE SUPPLIES / OF	FICE SUPPLIES			
1959	12/19 AP 05/23/19 0000000 POST ITS,COR.TAPE,STAPLES	STOREY KENWORTHY	.31		06/13/19
1959	12/19 AP 05/15/19 0000000 COPY PAPER	STOREY KENWORTHY	3.57		06/13/19
1959	12/19 AP 05/09/19 0000000 PKT FOLDERS, LEGAL PAD, PEN	STOREY KENWORTHY	2.70		06/13/19
1959	12/19 AP 05/01/19 0000000 COPY PAPER	STOREY KENWORTHY	3.57		06/13/19
1959	12/19 AP 05/01/19 0000000 TAPE, PENS	STOREY KENWORTHY	1.00		06/13/19
	ACCOUNT TOTAL		11.15	4.00	11.15
101 1150	O AAI OO AE TEANGEOCHATIONSEDIICA	TION / TRAVEL (FOOD/MILEAGE/LOD)			
1952	12/19 AP 05/03/19 0131191	US BANK HOTEL:BROWN-CV COALITION	1,213.44		06/06/19
1952	LIAISON CAPITOL HILL HOT 12/19 AP 05/03/19 0131191	US BANK MEAL: BROWN-CV COALITION	12.58		06/06/19
1952	GAB TERM B DCA 12/19 AP 05/03/19 0131191	US BANK	30.00		06/06/19
	UNITED 0162604475659 12/19 AP 05/03/19 0131191	BAGGAGE:BROWN-CV COALITIO US BANK	12.00		06/06/19

#### PREPARED 06/13/2019, 12:04:54 ACCOUNT ACTIVITY LISTING PAGE 8 PROGRAM GM360L ACCOUNTING PERIOD 11/2019

CITY OF CEDAR FALLS GROUP PO ACCTG ----TRANSACTION----CREDITS NBR NBR PER. CD DATE NUMBER DESCRIPTION POST DT ---FUND 101 GENERAL FUND 101-1158-441.83-05 TRANSPORTATION&EDUCATION / TRAVEL (FOOD/MILEAGE/LOD) continued 06/06/19 12/19 AP 05/02/19 0131191 US BANK 10.58 MEAL: BROWN-CV COALITION AU BON PAIN HO20089611 19.27 06/06/19 12/19 AP 05/02/19 0131191 US BANK 1952 TAXI: BROWN-CV COALITION SO \*UVC 29.88 06/06/19 US BANK 12/19 AP 05/01/19 0131191 1952 CLYDE'S GALLERY PLACE MEAL: BROWN-CV COALITION 5.77 06/06/19 1952 12/19 AP 05/01/19 0131191 US BANK MEAL:BROWN-CV COALITION STARBUCKS STORE 10439 06/06/19 12/19 AP 04/30/19 0131191 US BANK 18.34 1952 DUBLINER MEAL: BROWN-CV COALITION 06/06/19 12/19 AP 04/30/19 0131191 11.02 US BANK 1952 FUEL: BROWN-CV COALITION CASEYS CEDAR FALLS 06/06/19 5.91 1952 12/19 AP 04/30/19 0131191 US BANK TAXI:BROWN-CV COALITION SQ \*H2O GLOBAL INVE 6.36 06/06/19 12/19 AP 04/30/19 0131191 US BANK 1952 SO \*UVC TAXI: BROWN-CV COALITION 30.00 06/06/19 1952 12/19 AP 04/30/19 0131191 US BANK BAGGAGE: BROWN CV COALITIO UNITED 0162604210358 2.00 06/06/19 1952 12/19 AP 04/30/19 0131191 RPS CEDAR RAPIDS AIRPORT PARKING: BROWN CV COALITIO 06/06/19 10.24 US BANK 1952 12/19 AP 04/29/19 0131191 TAXI:BROWN-CV COALITION SO \*UVC 1,417.39 1,417.39 · 00 ACCOUNT TOTAL 101-1199-411.32-90 COMM PROTECTION GRANTS / GRANTS - POLICE EQUIPMENT 12/19 AP 05/14/19 0000000 MIDWEST DEFENSE SOLUTIONS, LL 2,860.00 06/13/19 1988 8 BALLISTIC VESTS 50% REIMBURSED BY GRANT 12/19 AP 04/30/19 0131191 US BANK 06/06/19 55.95 1952 GLENDALE PARADE STORE HONOR GUARD UNIFORM 2,915,95 .00 2,915.95 ACCOUNT TOTAL 101-1199-421.31-40 HUMAN DEVELOPMENT GRANTS / GRANTS - PARKS 2,557.00 06/13/19 12/19 AP 05/14/19 0000000 OUTDOOR RECREATION PROD 1957 BENCH .00 2,557.00 2,557.00 ACCOUNT TOTAL 101-1199-441.72-19 OPERATING SUPPLIES / PRINTING 12/19 AP 05/24/19 0000000 COURIER LEGAL COMMUNICATIONS 27.03 06/13/19 1959 PH NTC-DA&CONVEYANCE TO OWEN 5 27.03 . 00 27,03 ACCOUNT TOTAL

#### PREPARED 06/13/2019, 12:04:54 ACCOUNT ACTIVITY LISTING PAGE 9 PROGRAM GM360L ACCOUNTING PERIOD 11/2019

CITY OF CEDAR FALLS GROUP PO ACCTG ----TRANSACTION----NBR NBR PER, CD DATE NUMBER DESCRIPTION DEBITS BALANCE POST DT ----FUND 101 GENERAL FUND 101-1199-441.81-09 PROFESSIONAL SERVICES / HUMAN RIGHTS COMMISSION .15 06/13/19 12/19 AP 05/23/19 0000000 STOREY KENWORTHY POST ITS, COR. TAPE, STAPLES 2.86 06/13/19 STOREY KENWORTHY 1959 12/19 AP 05/15/19 0000000 COPY PAPER 1.35 06/13/19 STOREY KENWORTHY 12/19 AP 05/09/19 0000000 1959 PKT FOLDERS, LEGAL PAD, PEN 2.86 06/13/19 1959 12/19 AP 05/01/19 0000000 STOREY KENWORTHY COPY PAPER 06/13/19 12/19 AP 05/01/19 0000000 STOREY KENWORTHY .50 1959 TAPE, PENS ACCOUNT TOTAL 7.72 .00 7.72 101-2205-432.71-01 OFFICE SUPPLIES / OFFICE SUPPLIES 06/13/19 12/19 AP 05/09/19 0000000 STOREY KENWORTHY 6.81 HANGING FOLDERS & TABS 12/19 AP 05/01/19 0000000 STOREY KENWORTHY 7.77 06/13/19 1929 STENO PADS, PENS, POST-ITS 14.58 .00 14.58 ACCOUNT TOTAL 101-2205-432.72-19 OPERATING SUPPLIES / PRINTING 06/13/19 7.15 1959 12/19 AP 05/15/19 0000000 STOREY KENWORTHY COPY PAPER 06/13/19 7.15 12/19 AP 05/01/19 0000000 STOREY KENWORTHY 1959 COPY PAPER . 00 14.30 14.30 ACCOUNT TOTAL 101-2225-432.71-01 OFFICE SUPPLIES / OFFICE SUPPLIES 06/13/19 27.00 12/19 AP 06/04/19 0000000 KIRK GROSS COMPANY 1959 NAME PLATE-M TOLAN 76.00 06/13/19 12/19 AP 06/04/19 0000000 KIRK GROSS COMPANY 1959 ARMSTRONG NAME PLATES-CLAYPOOL, 06/13/19 STOREY KENWORTHY 14.54 1929 12/19 AP 05/30/19 0000000 LGL FOLDERS, SHEET PROTECT PEN 27.92 06/13/19 STOREY KENWORTHY 12/19 AP 05/28/19 0000000 1929 FRIXION GEL PENS 12.77 06/13/19 1929 12/19 AP 05/22/19 0000000 STOREY KENWORTHY POST-ITS FILE FOLDERS, BATTERIES, STOREY KENWORTHY 28.92 06/13/19 1929 12/19 AP 05/01/19 0000000 COPY PAPER, GEL PENS 63.00 06/06/19 1952 12/19 AP 04/30/19 0131191 US BANK 36"PAPER ROLL-ENGINEERING AMZN MKTP US\*MZ2BU4842 250.15 . 00 250.15 ACCOUNT TOTAL

#### PREPARED 06/13/2019, 12:04:54 ACCOUNT ACTIVITY LISTING PAGE 10 PROGRAM GM360L ACCOUNTING PERIOD 11/2019

CITY OF CEDAR FALLS GROUP PO ACCTG ----TRANSACTION----CREDITS DEBITS NBR NBR PER. CD DATE NUMBER DESCRIPTION POST DT ----FUND 101 GENERAL FUND 101-2225-432.72-60 OPERATING SUPPLIES / SAFETY SUPPLIES 06/13/19 177.20 12/19 AP 06/05/19 0000000 R & R INDUSTRIES, INC. SWEATSHIRTS HI-VIS RAINWEAR, JACKETS, 06/13/19 1959 12/19 AP 06/04/19 0000000 THOMPSON SHOES 160.00 SAFETY SHOES-B CLAYPOOL P.O. 56378 151.30 06/13/19 1959 12/19 AP 06/04/19 0000000 THOMPSON SHOES SAFETY SHOES-B ARMSTRONG P.O. 56377 488.50 . 00 488.50 ACCOUNT TOTAL 101-2225-432.81-01 PROFESSIONAL SERVICES / PROFESSIONAL SERVICES 06/13/19 1,350.05 12/19 AP 05/28/19 0000000 CLAPSADDLE-GARBER ASSOCIATES, 1929 3138-SANDS ADDITION SERVICES THRU 5/18/19 PROJECT#: 023138 992.80 06/13/19 12/19 AP 05/28/19 0000000 CLAPSADDLE-GARBER ASSOCIATES, 1929 3134-PR.WINDS 4TH ADD. SERVICES THRU 5/18/19 PROJECT#: 023134 12/19 AP 05/28/19 0000000 CLAPSADDLE-GARBER ASSOCIATES, 3,763.90 06/13/19 1929 1904-GATEWAY BUS. PARK'18 SERVICES THRU 5/18/19 021904 PROJECT#: .00 6,106,75 ACCOUNT TOTAL 6,106.75 101-2235-412.71-01 OFFICE SUPPLIES / OFFICE SUPPLIES 06/13/19 12/19 AP 05/30/19 0000000 STOREY KENWORTHY 6.05 1929 LGL FOLDERS, SHEET PROTECT 06/13/19 12/19 AP 05/22/19 0000000 STOREY KENWORTHY 12.77 1929 FILE FOLDERS BATTERIES. POST-ITS 06/13/19 12/19 AP 05/01/19 0000000 STOREY KENWORTHY 28.92 1929 COPY PAPER, GEL PENS .00 47.74 ACCOUNT TOTAL 47.74 101-2245-442.71-01 OFFICE SUPPLIES / OFFICE SUPPLIES 06/13/19 12/19 AP 05/09/19 0000000 STOREY KENWORTHY 7.57 1929 HANGING FOLDERS & TABS 06/13/19 12/19 AP 05/01/19 0000000 STOREY KENWORTHY 8.63 1929 STENO PADS, PENS, POST-ITS ...00 16.20 ACCOUNT TOTAL 16.20 101-2245-442.72-19 OPERATING SUPPLIES / PRINTING 06/13/19 12/19 AP 05/15/19 0000000 STOREY KENWORTHY 14.30 1959 CODY DADER 06/13/19 12/19 AP 05/01/19 0000000 STOREY KENWORTHY 14.30 1959 COPY PAPER

# PREPARED 06/13/2019, 12:04:54 ACCOUNT ACTIVITY LISTING PAGE 11 PROGRAM GM360L ACCOUNTING PERIOD 11/2019

ITY OF CE	DAR FALLS				
	ACCTGTRANSACTION	- R DESCRIPTION	DEBITS	CREDITS	CURRENT BALANCE
					POST DT
	ENERAL FUND	/ DRINGING	continued		
101-2245-	442.72-19 OPERATING SUPPLIES	/ PRINTING			
	ACCOUNT TOTA	AL.	28.60	00	28.60
101-2245-	442.81-16 PROFESSIONAL SERVI				
2007	12/19 AP 06/12/19 0000000 3184-DWNTWN.VISION & ZONE	CEDAR FALLS WOMAN'S CLUB VENUE 6/1-6/6/19, COFFEE	1,322.00		06/13/19
PROJECT# 1929	: 023184 12/19 AP 06/10/19 0000000	FERRELL MADDEN	70,000.00		06/13/19
PROJECT#	3184-DWNTWN.VISION & ZONE	ZONING ORDINANCE			
1929	12/19 AP 06/01/19 0000000		100.00		06/13/19
PROJECT#	3184-DWNTWN.VISION & ZONE : 023184	COFFEE-PUB. DESIGN WRKSHP			
1952	12/19 AP 05/20/19 0131191 BANNER STAND NEXT DAY	US BANK VINYL BANNERS	442.45		06/06/19
PROJECT#					
	ACCOUNT TOTA	AL.	71,864.45	.00	71,864.45
101-2245-	442.83-06 TRANSPORTATION&EDUC	CATION / EDUCATION			
1952	12/19 AP 05/16/19 0131191 ACT*CITY OF NEWTON		55.00		06/06/19
1952	12/19 AP 05/16/19 0131191	US BANK	55.00		06/06/19
	ACT*CITY OF NEWTON	JEANINE JOHNSON REGIST	5		
	ACCOUNT TOTA	AL .	110.00	· 00	110.00
101-4511-	414.71-01 OFFICE SUPPLIES / (	OFFICE SUPPLIES			
1991	12/19 AP 06/03/19 0000000 PENS; PAPER CLIPS; SHARPIES	STOREY KENWORTHY POST-ITS;DRYERASE MARKERS	113.90		06/13/19
1959	12/19 AP 05/23/19 0000000	STOREY KENWORTHY	. 62		06/13/19
1959	POST ITS, COR. TAPE, STAPLES 12/19 AP 05/15/19 0000000	STOREY KENWORTHY	7.15		06/13/19
1959	COPY PAPER 12/19 AP 05/09/19 0000000	STOREY KENWORTHY	5,40		06/13/19
	PKT FOLDERS, LEGAL PAD, PEN				06/13/19
1959	12/19 AP 05/01/19 0000000 COPY PAPER	STOREY KENWORTHY	7.15		
1959	12/19 AP 05/01/19 0000000 TAPE,PENS	STOREY KENWORTHY	2.00		06/13/19
	ACCOUNT TOTA	NL	136.22	· • 0 0	136.22
101-4511-	414.72-02 OPERATING SUPPLIES	/ LAUNDRY			
1991	12/19 AP 06/10/19 0000000	ARAMARK	6.00		06/13/19

# PREPARED 06/13/2019, 12:04:54 ACCOUNT ACTIVITY LISTING PAGE 12 PROGRAM GM360L ACCOUNTING PERIOD 11/2019

ROGRAM ITY OF								ACCOUNTING	FERIOD II/201
ROUP NBR N		ACCTG PER.			CTION NUMBER	DESCRIPTION	DEBITS	CREDITS	CURRENT BALANCE POST DT
UND 101 101-451	1-414	72-02	OPER		UPPLIES /	LAUNDRY	continued		
1991	:	12/19 A	P 06	STATION 5/03/19 STATION	0000000	ARAMARK	6.00		06/13/1
				ACCO	UNT TOTAL		12.00	. 00	12.0
.01-451 .991		12/19 A	P 06		UPPLIES /	SCBA SUPPLIES SANDRY FIRE SUPPLY, L.L.C.	7,484.30		06/13/1
				ACCO	UNT TOTAL		7,484.30	<sub>7</sub> 00	7,484.3
101-451 1991			P 05	5/24/19		EMS/RESCUE SUPPLIES EMERGENCY MEDICAL PRODUCTS, I	17.05		06/13/1
				ACCO	UNT TOTAL		17.05	.00	17.0
101-4511-414.72-10 OPERATING SUPPLIES / FIRE PREVENTION 1952 12/19 AP 05/16/19 0131191 US BANK NFPA NATL FIRE PROTECT FIRE PREVENTION MATERIALS				19.55		06/06/1			
952	;	12/19 A	P 05		0131191		68.60		06/06/1
				ACCO	UNT TOTAL		88.15	. 00	88.1
.01-451 .991	:	12/19 A	P 06		UPPLIES / 0000000 EPAIRS	POSTAGE SANDRY FIRE SUPPLY, L.L.C.	7.00		06/13/1
				ACCO	UNT TOTAL		7.00	. 00	7.0
01-451 991	- :		P 05	5/28/19	IES / HEAD 0000000	QUARTER SUPPLIES EAST CENTRAL IOWA CO-OP HAZMAT CLEANUP	15.73		06/13/1
.952		12/19 A	P 05	5/15/19	0131191 903	US BANK	8.00		06/06/1
952	:				0131191	US BANK WATER-STATION #1	10.76		06/06/1
952		12/19 A			0131191	US BANK HIGH REACH SCRUBBERS	52.10		06/06/3
				ACCO	UNT TOTAL		86.59	e 00	86.5

PREPARED 06/13/2019, 12:04:54 ACCOUNT ACTIVITY LISTING PAGE 13 ACCOUNTING PERIOD 11/2019 PROGRAM GM360L CITY OF CEDAR FALLS \_\_\_\_\_\_ GROUP PO ACCTG ----TRANSACTION----

NBR	NBR PER. CD DATE NUMBER	DESCRIPTION	DEBITS	CREDITS	BALANCE
EIMD 1	101 GENERAL FUND				
	4511-414.81-01 PROFESSIONAL SERVICE	S / PROFESSIONAL SERVICES			
1952		US BANK	21.00		06/06/19
	FACEBK *BNLC4LNHV2	PUBLIC SAFETY AD CAMPAIGN			
	ACCOUNT TOTAL		21.00	<sub>@</sub> 00	21.00
101-4	4511-414.83-05 TRANSPORTATION&EDUCA	TION / TRAVEL (FOOD/MILEAGE/LOD)			
1952		US BANK	21.03		06/06/19
	KWIK STAR 72600007260	SODAS-FIRE PERSONNEL	076 07		06/06/19
1952	,	US BANK PIZZAS FOR FIRE PERSONNEL	276.97		06/06/19
1952	THE OTHER PLACE 12/19 AP 05/14/19 0131191	US BANK	56.00		06/06/19
1752	MERCYONE CEDAR FALLS FOUN	HEROES AMONG US TICKETS-8			
1952		US BANK	22.54		06/06/19
	OHSO TATUM & SHEA	MEAL-IAFC CONFERENCE	5.00		05/05/10
1952		US BANK MEAL-IAFC CONFERENCE	6.29		06/06/19
1952	WENDYS 12/19 AP 05/07/19 0131191	US BANK	30.00		06/06/19
1752	UNITED 0162604823633	BAG FEE-IAFE CONFERENCE			, ,
1952	12/19 AP 05/07/19 0131191	US BANK	40.00		06/06/19
	RPS CEDAR RAPIDS AIRPORT	PARKING-IAFC CONFERENCE			06/06/10
1952		US BANK HOTEL/MEALS-IAFC CONF.	490.02		06/06/19
1952	EMBASSY HOTELS 12/19 AP 05/06/19 0131191	US BANK	1.57		06/06/19
1752	HERTZ RENT-A-CAR	RENTAL CAR BALIAFC CONF			
1952		US BANK	12.16		06/06/19
	CHIPOTLE 1595	MEAL-IAFC CONFERENCE			06/06/10
1952		US BANK	7.78		06/06/19
1952	DUNKIN #358055 12/19 AP 05/06/19 0131191	MEAL-IAFC CONFERENCE US BANK	11.15		06/06/19
1932	CIRCLE K 05194	FUEL-IAFC CONFERENCE			
1952		US BANK	21.14		06/06/19
	VALLE LUNA CAVE CREEK	MEAL-IAFC CONFERENCE			05/05/10
1952		US BANK MEAL-IAFC CONFERENCE	27.06		06/06/19
1952	PP*CLASSICCRUST 12/19 AP 05/03/19 0131191	US BANK	30.00		06/06/19
1752	UNITED 0162604461009	BAG FEE-IAFC CONFERENCE			
1952		US BANK	10.83		06/06/19
	KWIK STAR 72600007260	SODAS FOR FIRE PERSONNEL			06/06/10
1952		US BANK	104.86		06/06/19
	THE OTHER PLACE	PIZZAS FOR FIRE PERSONNEL			
	ACCOUNT TOTAL	ii	1,169.40	. 00	1,169.40
101-	4511-414.83-06 TRANSPORTATION&EDUCA	TION / EDUCATION			
1952		US BANK	187.49		06/06/19
	HAWKEYE BOOKSTORE ONLINE	EMT COURSE SUPPLIES			
1991	12/19 AP 05/20/19 0000000	FIRE SERVICE TRNG. BUREAU	100.00		06/13/19

#### PREPARED 06/13/2019, 12:04:54 ACCOUNT ACTIVITY LISTING PAGE 14 PROGRAM GM360L ACCOUNTING PERIOD 11/2019

CITY OF CEDAR FALLS

GROUP PO ACCTG ----TRANSACTION----DEBITS CREDITS NBR NBR PER. CD DATE NUMBER DESCRIPTION POST DT ----FUND 101 GENERAL FUND continued 101-4511-414.83-06 TRANSPORTATION&EDUCATION / EDUCATION 1 CERT.FEE-FF1& HM-RETEST BROOKE HELGESON-4TH 06/06/19 203.66 12/19 AP 05/13/19 0131191 US BANK EMT COURSE SUPPLIES HAWKEYE BOOKSTORE ONLINE 06/06/19 12/19 AP 05/09/19 0131191 US BANK 200.44 1952 HAWKEYE BOOKSTORE ONLINE EMT COURSE SUPPLIES 200.44 06/06/19 US BANK 1952 12/19 AP 05/09/19 0131191 EMT COURSE SUPPLIES HAWKEYE BOOKSTORE ONLINE 200.44 06/06/19 1952 12/19 AP 05/09/19 0131191 US BANK EMT COURSE SUPPLIES HAWKEYE BOOKSTORE ONLINE 06/06/19 US BANK 507.00 1952 12/19 AP 04/24/19 0131191 FIRE PROTECTION PUB ESSENTIALS-FIRE FIGHTING 92.70 06/06/19 12/19 AP 04/23/19 0131191 US BANK 1952 COMPANY OFFICER & EXAM FIRE PROTECTION PUB 1,692.17 .00 1,692.17 ACCOUNT TOTAL 101-4511-414.86-01 REPAIR & MAINTENANCE / REPAIR & MAINTENANCE 198.14 06/06/19 12/19 AP 05/17/19 0131191 US BANK 1952 METHANE-CALIBRATE METERS NORCO INC 06/06/19 15.00 12/19 AP 05/16/19 0131191 US BANK 1952 PROP SHOP OF CEDAR FALLS PLUGS FOR 571/572 ...00 213.14 213.14 ACCOUNT TOTAL 101-4511-414.89-40 MISCELLANEOUS SERVICES / UNIFORM ALLOWANCE 06/06/19 533.70 12/19 AP 05/10/19 0131191 US BANK FIRE T-SHIRTS-FF1 CLASS THE SHIRT SHACK 533.70 ...00 533.70 ACCOUNT TOTAL 101-4511-414.93-01 EQUIPMENT / EQUIPMENT 06/13/19 521.01 SANDRY FIRE SUPPLY, L.L.C. 1991 12/19 AP 06/07/19 0000000 EQUIPMENT FOR NEW 501 06/13/19 359.90 SANDRY FIRE SUPPLY, L.L.C. 1991 12/19 AP 06/06/19 0000000 EQUIPMENT FOR NEW 501 06/13/19 12/19 AP 06/06/19 0000000 SANDRY FIRE SUPPLY, L.L.C. 764.75 1991 EQUIPMENT FOR NEW 501 88.27 06/13/19 SANDRY FIRE SUPPLY, L.L.C. 1991 12/19 AP 06/06/19 0000000 EOUIPMENT FOR NEW 501 06/13/19 292.90 1991 12/19 AP 05/24/19 0000000 SANDRY FIRE SUPPLY, L.L.C. HOSE FOR NEW 501 06/13/19 TOYNE, INC. 797.17 1991 12/19 AP 05/10/19 0000000 HANDLE LOK-501 80.27 06/11/19 11/19 AP 05/07/19 0131052 1999 TOYNE, INC. SHELF NUTS FD#501 06/06/19 US BANK 183.74 1952 12/19 AP 04/29/19 0131191

#### PREPARED 06/13/2019, 12:04:54 ACCOUNT ACTIVITY LISTING PAGE 15 PROGRAM GM360L ACCOUNTING PERIOD 11/2019

CITY OF CEDAR FALLS GROUP PO ACCTG ----TRANSACTION----DEBITS CREDITS NBR NBR PER. CD DATE NUMBER DESCRIPTION POST DT ----FUND 101 GENERAL FUND continued 101-4511-414.93-01 EQUIPMENT / EQUIPMENT EOUIPMENT FOR NEW 501 WPSG 06/06/19 57.61 12/19 AP 04/26/19 0131191 US BANK NYLON WEBBING-NEW 501 STRAPWORKS 06/06/19 253.92 1952 12/19 AP 04/25/19 0131191 US BANK FARM & FLT OF CEDAR FLS EOUIPMENT FOR NEW 501 12/19 AP 04/24/19 0131191 US BANK 9.49 06/06/19 1952 NEW NOZZLE FOR 561 MENARDS CEDAR FALLS IA 3,409.03 ..00 3,409.03 ACCOUNT TOTAL 101-5521-415.71-01 OFFICE SUPPLIES / OFFICE SUPPLIES 06/13/19 12/19 AP 06/03/19 0000000 STOREY KENWORTHY 207.70 1988 BUBBLE MAILERS: ENVELOPES 7.15 06/13/19 12/19 AP 05/15/19 0000000 STOREY KENWORTHY 1959 COPY PAPER 06/06/19 177.90 1952 12/19 AP 05/06/19 0131191 US BANK AMZN MKTP US\*MZ3Y22UY2 AM PRINTER RIBBON/PAPER STOREY KENWORTHY 7.15 06/13/19 1959 12/19 AP 05/01/19 0000000 COPY PAPER 06/06/19 52.98 12/19 AP 04/29/19 0131191 US BANK 1952 ARROW FASTENER STAPLES AMZN MKTP US\*MZ3R242A1 .00 452.88 452.88 ACCOUNT TOTAL 101-5521-415.71-07 OFFICE SUPPLIES / CODE ENFORCEMENT SUPPLIES 213.75 06/13/19 PROFESSIONAL LAWN CARE, LLC 12/19 AP 05/31/19 0000000 CODE ENF.MOW.-1704 PARKER 06/13/19 12/19 AP 05/31/19 0000000 213.75 PROFESSIONAL LAWN CARE, LLC 1988 CODE ENF.MOW.-2040 W'LOO 06/13/19 190.00 PROFESSIONAL LAWN CARE, LLC 1988 12/19 AP 05/31/19 0000000 CODE ENF.MOW.-1016 W.2ND 06/13/19 261.25 PROFESSIONAL LAWN CARE, LLC 1988 12/19 AP 05/31/19 0000000 CODE ENF.MOW-1804 TREMONT 06/13/19 95.00 12/19 AP 05/31/19 0000000 PROFESSIONAL LAWN CARE, LLC 1988 CODE ENF-3815 SPRUCE HILL MOWING PROFESSIONAL LAWN CARE, LLC 142.50 06/13/19 1988 12/19 AP 05/29/19 0000000 CODE ENF.MOW.-929 NEWMAN 237.50 06/13/19 PROFESSIONAL LAWN CARE, LLC 1988 12/19 AP 05/29/19 0000000 MOWING CODE ENF-1202-8 ALGONQUIN 1,353,75 ...00 1,353.75 ACCOUNT TOTAL 101-5521-415.72-01 OPERATING SUPPLIES / OPERATING SUPPLIES 335.40 06/13/19 12/19 AP 06/11/19 0000000 CINTAS FIRST AID & SAFETY 1988 RESTOCK PD FIRST AID KIT 06/13/19 12/19 AP 06/07/19 0000000 SHRED-IT USA 48.07 1988

# PREPARED 06/13/2019, 12:04:54 ACCOUNT ACTIVITY LISTING PAGE 16 PROGRAM GM360L ACCOUNTING PERIOD 11/2019

GROUP PO NBR NBR		TRANSA	CTION NUMBER	DESCRIPTION	DEBITS	CREDITS	CURRENT BALANCE POST DT
							1001 01
	ENERAL FUNI		IDDITEC /	OPERATING SUPPLIES	continued		
101-5521-				TICKET #8050543694	continued		
1988	12/19 A	06/05/19 PD FIRST AI	0000000		302.87		06/13/19
1988	12/19 A	06/01/19 ATIVE SOFTWA	0000000	THOMSON REUTERS - WEST 05/01/19-05/31/19	269.25		06/13/19
1988	12/19 A	P 05/31/19 DRE-DEKOCK	0000000	L & M TRANSMISSION CODE ENF112NNE	185.00		06/13/19
1988	12/19 A	P 05/31/19 ORE-HONDA C	0000000	L & M TRANSMISSION GREY-HEM715	22.00		06/13/19
1988	12/19 A	P 05/31/19 ORE-CADILLA	0000000	L & M TRANSMISSION WHITE	56.00		06/13/19
1988	12/19 AF	05/29/19 S-MIKE HAYE	0000000	ABC EMBROIDERY, INC.	21.50		06/13/19
1988		05/23/19		GIBSON SPECIALTY CO. BECKNER/HAISLET/HINES	14.45		06/13/19
1988	12/19 A	05/16/19 WASH CARDS-1		KWIK TRIP, INC.	630.00		06/13/19
1952	12/19 A	05/14/19 CENTER #753	0131191	US BANK BATTERIES	14.94		06/06/19
1952	12/19 A	9 05/08/19	0131191		191.04		06/06/19
		ACCO	UNT TOTAL		2,090.52	00	2,090.52
101-5521- 1988	12/19 A	05/15/19	0000000	POLICE AUXILIARY PROGRAM WERTJES UNIFORMS MARK KELLEY	17,00		06/13/19
		ACCO	UNT TOTAL		17.00	. 00	17.00
101-5521- 1988	12/19 A	05/15/19	0000000	/ PROFESSIONAL SERVICES IOWA LAW ENFORCEMENT ACADEMY SCHMIDT/TUCKER	300.00		06/13/19
		ACCO	UNT TOTAL		300.00	0.0	300.00
101-5521- 2012	12/19 A	PROFESSIONAL P 06/04/19 FIC CASES	L SERVICES	/ WITNESS FEES/SUBPOENAS SWISHER & COHRT, P.L.C. 04/05/19-05/31/19	147.52		06/13/19
		ACCO	UNT TOTAL		147.52	.00	147.52
101-5521- 1952	12/19 A	FRANSPORTAT P 05/20/19 EE HOTEL SG	0131191		612.72		06/06/19

#### PAGE 17 ACCOUNT ACTIVITY LISTING PREPARED 06/13/2019, 12:04:54 ACCOUNTING PERIOD 11/2019

225.00

225.00

06/06/19

06/06/19

CITY OF CEDAR FALLS ...... GROUP PO ACCTG ----TRANSACTION----DEBITS CREDITS BALANCE NBR NBR PER. CD DATE NUMBER DESCRIPTION POST DT ----FUND 101 GENERAL FUND 101-5521-415.83-05 TRANSPORTATION&EDUCATION / TRAVEL (FOOD/MILEAGE/LOD) continued 06/06/19 12/19 AP 05/20/19 0131191 US BANK 97.68 SUBWAY 00356345 IN-SERVICE TRNG, MEALS 107.25 06/06/19 US BANK 12/19 AP 05/20/19 0131191 1952 FAIRFIELD INN & SUITES HOTEL-MGIA CONFERENCE 11.97 06/06/19 1952 12/19 AP 05/13/19 0131191 US BANK MEAL-RIFLE INST. SCHOOL SUBWAY 04115176 11.76 06/06/19 12/19 AP 05/13/19 0131191 IIS BANK 1952 SUBWAY 04115176 MEAL-RIFLE INST. SCHOOL 12.45 06/06/19 12/19 AP 05/13/19 0131191 1952 US BANK MEAL-RIFLE INST. SCHOOL BANDIT BURRITO 06/06/19 1952 12/19 AP 05/13/19 0131191 US BANK 5.98 KUM & GO #570 MEAL-RIFLE INST. SCHOOL 9.27 06/06/19 12/19 AP 05/13/19 0131191 1952 US BANK MEAL-RIFLE INST. SCHOOL CASEYS GEN STORE 2816 06/06/19 180.84 1952 12/19 AP 05/13/19 0131191 US BANK IN-SERVICE TRNG, MEALS SUBWAY 00356345 6.28 06/06/19 1952 12/19 AP 05/10/19 0131191 US BANK CASEYS GEN STORE 2816 MEAL-RIFLE INST. SCHOOL 06/06/19 15.53 1952 12/19 AP 05/09/19 0131191 US BANK MEAL-RIFLE INST. SCHOOL JETHROS BBQ N PORK CHOP G 06/06/19 US BANK 22.14 1952 12/19 AP 05/09/19 0131191 MEAL-RIFLE INST. SCHOOL PAGLIAIS PIZZA - JOHNSTON 14.80 06/06/19 US BANK 1952 12/19 AP 05/08/19 0131191 MEAL-RIFLE INST. SCHOOL PANERA BREAD #203216 06/06/19 5.15 1952 12/19 AP 05/08/19 0131191 US BANK MEAL-RIFLE INST. SCHOOL CASEYS GEN STORE 2816 14.18 06/06/19 1952 12/19 AP 05/08/19 0131191 US BANK MEAL-RIFLE INST. SCHOOL PLANET SUB 20.09 06/06/19 1952 12/19 AP 05/07/19 0131191 US BANK MEAL-RIFLE INST. SCHOOL CACTUS BOBS BBO CORAL 14,18 06/06/19 1952 12/19 AP 05/07/19 0131191 US BANK MEAL-RIFLE INST. SCHOOL PLANET SUB 06/06/19 21.64 1952 12/19 AP 05/06/19 0131191 PAGLIAIS PIZZA - JOHNSTON MEAL-RIFLE INST. SCHOOL .00 ACCOUNT TOTAL 1,183.91 1,183.91 101-5521-415.83-06 TRANSPORTATION&EDUCATION / EDUCATION 225.00 06/06/19 12/19 AP 05/15/19 0131191 US BANK ILEA UNIFORM-M. ABBOTT TMS\*IOWA PRISON INDUST US BANK 225.00 06/06/19 1952 12/19 AP 05/15/19 0131191 TMS\*IOWA PRISON INDUST ILEA UNIFORM-TYLER PUTNEY 225.00 06/06/19

PROGRAM GM360L

1952

1952

1952

12/19 AP 05/15/19 0131191

TMS\*IOWA PRISON INDUST

12/19 AP 05/15/19 0131191 TMS\*IOWA PRISON INDUST

12/19 AP 05/15/19 0131191

TMS\*IOWA PRISON INDUST

US BANK

US BANK

ILEA UNIFORM-TYLER LENOX

ILEA UNIFORM-K.BRUGGEMAN

ILEA UNIFORM-T. BALTES

# PREPARED 06/13/2019, 12:04:54 ACCOUNT ACTIVITY LISTING PAGE 18 PROGRAM GM360L ACCOUNTING PERIOD 11/2019 CITY OF CEDAR FALLS

GROUP NBR		ACCTG PER.	TRANSAC	TION NUMBER	DESCRIPTION	DEBITS	CREDITS	CURRENT BALANCE
NDK	NDK	PER.	CD DATE					POST DT
EIIND 1	01 05	NERAL FU	TND					
				ON&EDUCAT	ION / EDUCATION	continued		
1952			AP 05/08/19 0		US BANK	295.00		06/06/19
		WPY*COV	VERT MEDIA CON	SULTI	REG:SOCIAL MEDIA INVEST.			
1952			AP 05/03/19 0		US BANK		550.00	06/06/19
1952			MANUFACTURING AP 04/30/19 0		CREDIT-ARMORER CSE.CANCLD US BANK	258.00		06/06/19
1322			DING WITHOUT R		REG:LEADING W/O RANK	230.00		00,00,25
1952			AP 04/26/19 0		US BANK	301.78		06/06/19
		PAYPAL	*MGIAMISSOUR		REG: MGIA CONF MADSEN			
1952			AP 04/26/19 0	131191	US BANK	301.78		06/06/19
			*MGIAMISSOUR	101101	REG:MGIA CONFBARRON	125.00		06/06/19
1952			AP 04/24/19 0 E COMMUNITY CO		US BANK TRNG.MODULE E-N.ERICKSON	125.00		08/08/19
1952			AP 04/23/19 0		US BANK	550.00		06/06/19
1,7,2			MANUFACTURING		REG:ARMORER CSEMCNAMARA	223,133		,,
			ACCOU	NT TOTAL		2,956.56	550.00	2,406.56
101-5	521-4	15.89-40	MISCELLANEOU	S SERVICE	S / UNIFORM ALLOWANCE			
1988			AP 05/17/19 0		WERTJES UNIFORMS	50.99		06/13/19
			ALLOWANCE-SH		SAM SHAFER	61.00		06/13/19
1988			AP 05/17/19 0 LLOWPANTS;ST		WERTJES UNIFORMS MIKE HAYES	61.00		06/13/19
1988			AP 05/07/19 0		WERTJES UNIFORMS	14.00		06/13/19
1000			LLOWANCE-NAME		BROOKE HELGESON			
			ACCOU	NT TOTAL		125.99	00	125.99
101-5	521-4	15.93-01	1 EQUIPMENT /	EQUIPMENT				
1988			AP 05/30/19 0	000000	O'DONNELL ACE HARDWARE	38.99		06/13/19
		BOLT CU	JTTER					
			A CCOIT	NT TOTAL		38,99	.00	38.99
			ACCOU	NI IOIAL		33133	15	
	521-4				/ HUMANE SOCIETY	2 105 50		06/33/30
1988		,	AP 06/07/19 0		CEDAR BEND HUMANE SOCIETY	3,187.50		06/13/19
		MAI 119	ANIMAL SURREN	DEK				
			ACCOU	NT TOTAL		3,187.50	.00	3,187.50
101 7		22 80 2	ODEDAMING CO	DDI TEG	ODERATING GUDDITES			
101-7	1113-4		AP 06/05/19 0		OPERATING SUPPLIES O'DONNELL ACE HARDWARE	14.69		06/13/19
19/9		POST D		00000	O DONNELL ACE HARDWARE	14.03		00/13/19
1959			AP 06/04/19 0	000000	THOMPSON SHOES	151.30		06/13/19
		SAFETY	SHOES-J SIRES		P.O. 56355			
1959		12/19	AP 06/04/19 0	000000	THOMPSON SHOES	151.30		06/13/19

# PREPARED 06/13/2019, 12:04:54 ACCOUNT ACTIVITY LISTING PAGE 19 PROGRAM GM360L ACCOUNTING PERIOD 11/2019

CITY OF CEDAR FALLS GROUP PO ACCTG ----TRANSACTION----CREDITS NBR NBR PER. CD DATE NUMBER DESCRIPTION \_\_\_\_\_\_POST DT ----FUND 101 GENERAL FUND continued 101-7713-433.72-01 OPERATING SUPPLIES / OPERATING SUPPLIES SAFETY SHOES-T JOHNSON P.O. 56356 12/19 AP 05/31/19 0000000 CULLIGAN WATER CONDITIONING 19.50 06/13/19 1957 BOTTLED WATER GREENWOOD CEMETERY 31.35 06/13/19 12/19 AP 05/23/19 0000000 O'DONNELL ACE HARDWARE 1954 PLUMBING PARTS-GREENWOOD CEMETERY 06/13/19 OLESON SOD COMPANY 100.00 1957 12/19 AP 05/23/19 0000000 GRAVE SOD 12/19 AP 05/22/19 0000000 06/13/19 OLESON SOD COMPANY 230.00 1957 GRAVE SOD 06/13/19 30.13 1970 12/19 AP 05/15/19 0000000 STOREY KENWORTHY PENS, CALENDAR, PLANNER 728.27 .00 728.27 ACCOUNT TOTAL 101-7716-446.72-01 OPERATING SUPPLIES / OPERATING SUPPLIES 139.19 06/13/19 12/19 AP 06/06/19 0000000 MARTIN BROS.DISTRIBUTING 1989 TOWELS, TISSUE, GLOVES BOWL CLEANER, SOAP, LINERS, PROJECT#: 062501 615.47 06/13/19 12/19 AP 06/06/19 0000000 MARTIN BROS.DISTRIBUTING BOWL CLEANER, SOAP, LINERS, TOWELS, TISSUE, GLOVES PROJECT#: 062503 100.20 06/13/19 12/19 AP 06/06/19 0000000 MARTIN BROS.DISTRIBUTING 1989 BOWL CLEANER, SOAP, LINERS, TOWELS, TISSUE, GLOVES PROJECT#: 062506 06/13/19 12/19 AP 06/06/19 0000000 MARTIN BROS.DISTRIBUTING 280.26 1989 TOWELS, TISSUE, GLOVES BOWL CLEANER, SOAP, LINERS, PROJECT# : 062507 37.04 06/13/19 12/19 AP 06/06/19 0000000 MARTIN BROS.DISTRIBUTING 1989 TOWELS, TISSUE, GLOVES BOWL CLEANER, SOAP, LINERS, PROJECT#: 062508 282,32 06/13/19 12/19 AP 06/06/19 0000000 MARTIN BROS.DISTRIBUTING 1989 TOWELS, TISSUE, GLOVES BOWL CLEANER, SOAP, LINERS, PROJECT#: 062514 12/19 AP 05/31/19 0000000 MENARDS-CEDAR FALLS 11.98 06/13/19 1989 SCREWS FOR TV MOUNTS 190.17 06/13/19 12/19 AP 05/30/19 0000000 MARTIN BROS.DISTRIBUTING 1970 TISSUE, TOWELS, DETERGENT AIR FRESHNER, SOAP, LINERS, PROJECT#: 12/19 AP 05/30/19 0000000 MARTIN BROS.DISTRIBUTING 992.38 06/13/19 1970 TISSUE, TOWELS, DETERGENT AIR FRESHNER, SOAP, LINERS, PROJECT#: 062507 12/19 AP 05/23/19 0000000 MARTIN BROS.DISTRIBUTING 245.09 06/13/19 1957 TOWELS, TISSUE BOWL CLEANER, SOAP, LINERS, PROJECT#: 130.44 06/13/19 MARTIN BROS.DISTRIBUTING 1957 12/19 AP 05/23/19 0000000 BOWL CLEANER, SOAP, LINERS, TOWELS, TISSUE PROJECT#: 062507 12/19 AP 05/23/19 0000000 MARTIN BROS.DISTRIBUTING 50.10 06/13/19 1957

#### PREPARED 06/13/2019, 12:04:54 ACCOUNT ACTIVITY LISTING PAGE 20 PROGRAM GM360L ACCOUNTING PERIOD 11/2019

CITY OF CEDAR FALLS GROUP PO ACCTG ----TRANSACTION----CREDITS NBR NBR PER. CD DATE NUMBER DESCRIPTION POST DT ----FUND 101 GENERAL FUND 101-7716-446.72-01 OPERATING SUPPLIES / OPERATING SUPPLIES continued BOWL CLEANER, SOAP, LINERS, TOWELS, TISSUE 062510 12/19 AP 05/22/19 0000000 MENARDS-CEDAR FALLS 17.97 06/13/19 1957 TV MOUNT HARDWARE PROJECT#: 062511 12/19 AP 05/21/19 0000000 MENARDS-CEDAR FALLS 06/13/19 28.87 1957 TV MOUNT HARDWARE PROJECT#: 062511 3,121.48 .00 3.121.48 ACCOUNT TOTAL 101-7716-446.73-06 OTHER SUPPLIES / BUILDING REPAIR 14.69 06/13/19 12/19 AP 06/07/19 0000000 O'DONNELL ACE HARDWARE FUSES PROJECT#: 062501 15.38 06/13/19 12/19 AP 06/04/19 0000000 O'DONNELL ACE HARDWARE 1970 SANDPAPER PROJECT#: 062501 99.55 06/13/19 12/19 AP 06/03/19 0000000 MENARDS-CEDAR FALLS 1989 TV MOUNTS PROJECT#: 062511 57.91 06/13/19 12/19 AP 05/31/19 0000000 ECHO GROUP, INC. 1989 LIGHT BALLAST PROJECT#: 062511 170.63 06/13/19 12/19 AP 05/29/19 0000000 CHRISTIE DOOR COMPANY 1970 CRANK HANDLES-SECURITY DOOR PROJECT#: 062509 15.42 06/13/19 12/19 AP 05/28/19 0000000 MENARDS-CEDAR FALLS 1970 PLUMBING REPAIR PARTS 12/19 AP 05/23/19 0000000 O'DONNELL ACE HARDWARE 4.78 06/13/19 1.970 DOOR STOP TIPS PROJECT#: 062507 06/13/19 12/19 AP 05/23/19 0000000 PLUMB SUPPLY COMPANY, LLC 10.64 1970 PLUMBING REPAIR-SD KIT PROJECT#: 062507 06/13/19 12/19 AP 05/16/19 0000000 GRAINGER PARTS 171.68 1970 FLOAT SWITCH 560.68 .00 560.68 ACCOUNT TOTAL 101-7716-446.81-08 PROFESSIONAL SERVICES / PEST CONTROL 06/13/19 12/19 AP 05/06/19 0000000 PLUNKETT'S PEST CONTROL, INC 168.50 1989 PEST CONTROL PUBLIC WORKS PROJECT#: 062506 .00 168.50 168.50 ACCOUNT TOTAL

# PREPARED 06/13/2019, 12:04:54 ACCOUNT ACTIVITY LISTING PAGE 21 PROGRAM GM360L CITY OF CEDAR FALLS

ROUP PO NBR NBR	ACCTCTDANSACTION	- R DESCRIPTION		CURREN
UND 101 GE	NERAL FUND			
1989	46.86-02 REPAIR & MAINTENANC 12/19 AP 06/05/19 0000000 MATS - COMMUNITY CENTER	E / BUILDINGS & GROUNDS ARAMARK	9.12	06/13/1
PROJECT#: 1989	062508 12/19 AP 06/05/19 0000000 MATS - LIBRARY	ARAMARK	54.50	06/13/1
PROJECT#:	062503			
1970	12/19 AP 06/04/19 0000000 MATS - PW CPMPLEX	ARAMARK	119.00	06/13/1
PROJECT#:				05/12/1
1989	12/19 AP 06/04/19 0000000 MATS - WELCOME CENTER	ARAMARK	45.00	06/13/1
PROJECT#:		PARCE COLUMN CLEANING COLUMNON	1 600 00	06/13/1
1989	12/19 AP 06/03/19 0000000  JANITORIAL SERV PUB WORKS	FRESH START CLEANING SOLUTION	1,600.00	00/13/1
PROJECT#:		EDECH CHART CLEANING COLUMNON	600.00	06/13/1
1989	12/19 AP 06/03/19 0000000 JANITORIAL SERV- V & T	FRESH START CLEANING SOLUTION CENTER	800.00	00/13/1
PROJECT#:		FRESH START CLEANING SOLUTION	4,500.00	06/13/1
1989	12/19 AP 06/03/19 0000000 JANITORIAL SERV-CITY HALL 062501	FRESH START CLEANING SOLUTION	4,500.00	00/13/1
PROJECT#:		FRESH START CLEANING SOLUTION	3,142.16	06/13/1
1989 PROJECT#:	12/19 AP 06/03/19 0000000 JANITORIAL SERV- LIBRARY 062503	FRESH START CLEANING SOLUTION	3,142.10	00, 10, 1
1989	12/19 AP 06/03/19 0000000	FRESH START CLEANING SOLUTION	742.76	06/13/1
PROJECT#:	JANITORIAL SERV-COMM CTR	FRESH START CHEATING BOLDTION	7.121.70	,
1989	12/19 AP 06/03/19 0000000 JANITORIAL SERV- HEARST	FRESH START CLEANING SOLUTION CENTER	1,200.00	06/13/1
PROJECT#:	062505			05/10/1
1989	12/19 AP 06/03/19 0000000 JANITORIAL SERV-REC CTR	FRESH START CLEANING SOLUTION	6,800.00	06/13/1
	062507		60 50	06/13/1
1970	12/19 AP 05/29/19 0000000 MATS - CITY HALL	ARAMARK	62.50	06/13/1
PROJECT#:	062501		97.80	06/13/1
1970	12/19 AP 05/29/19 0000000 LIGHT BULBS	ECHO GROUP, INC.	97.80	06/13/1
PROJECT#:			9,12	06/13/1
1954	12/19 AP 05/22/19 0000000 MATS - COMMUNITY CENTER	ARAMARK	9.12	00/13/1
PROJECT#:	: 062508 12/19 AP 05/22/19 0000000 MATS - LIBRARY	ARAMARK	54.50	06/13/1
PROJECT#:				
1954	12/19 AP 05/21/19 0000000 MATS - WELCOME CENTER	ARAMARK	45.00	06/13/1
PROJECT#:	: 062509 12/19 AP 05/21/19 0000000	PROSHIELD FIRE & SECURITY	9.00	06/13/1

# PREPARED 06/13/2019, 12:04:54 ACCOUNT ACTIVITY LISTING PAGE 22 PROGRAM GM360L ACCOUNTING PERIOD 11/2019

GROUP P		TRANSA	CTION				CURRENT
NBR NB	R PER.	CD DATE	NUMBER	DESCRIPTION		CREDITS	
	GENERAL FU		***********	/ DUTI DINGS & CROUNDS	continued		
101-7716		Z REPAIR & MA. KTINGUISHERS	INTENANCE	/ BUILDINGS & GROUNDS	Continued		
PROJECT	#: 00	52509					
1957				STICKFORT ELECTRIC CO., INC.	2,464.00		06/13/19
	WIRING	OUTLETS CITY	HALL				
		ACCO	UNT TOTAL		21,554.46	.00	21,554.46
01-7716	-116 R6-1	1 DEDATE & MA	TNTENANCE	/ MECH EQUIPMENT SERVICING			
L970	12/19	AP 05/22/19	0000000	AIRE SERV.OF THE CEDAR VALLEY	1,073.91		06/13/19
	HVAC R	EPAIR					
	#: 00			PLUNKETT'S PEST CONTROL, INC	100.00		06/13/19
.957		AP 05/17/19 ONTROL - WAST		PLUNKEIT'S PEST CONTROL, INC	100.00		00/15/15
PROJECT		52506					
1957		AP 05/16/19		PLUNKETT'S PEST CONTROL, INC	25.00		06/13/19
	PEST CO	ONTROL-304 W	SEERLE				
PROJECI	#: 0	52505					
		ACCO	UNT TOTAL		1,198.91	-, 00	1,198.91
01-7716	-446.86-30	REPAIR & MA	INTENANCE	/ MAINTENANCE & UPKEEP			
970	12/19	AP 05/15/19		CHRISTIE DOOR COMPANY	177.00		06/13/19
	DOOR RI						
PROJECT	#: 00	52506					
		ACCO	UNT TOTAL		177.00	.00	177.00
01-7723	-423.72-0	OPERATING S	UPPLIES /	OPERATING SUPPLIES			
957	12/19	AP 05/20/19		MIDWEST IRRIGATION, LLC	290.00		06/13/19
	PUMP RI	EPAIR					
		ACCO	UNT TOTAL		290.00	. 00	290.00
01 7722	122 72 0	I ODEDATING SI	IIDDI.TEG /	OPERATING SUPPLIES			
.989		AP 06/07/19		BUILDERS SELECT LLC	3.87		06/13/19
	BATH K	EYS - ORCHARD					/ /
.979		AP 06/06/19	0000000	STOKES WELDING	1,151.90		06/13/19
.970	CHAIN :	SAWS AP 06/04/19	0000000	O'DONNELL ACE HARDWARE	35.74		06/13/19
570		NG PARTS-PFEI		PARK BATH			
959		AP 06/04/19		THOMPSON SHOES	160.00		06/13/19
050		SHOES-H RUNK		P.O. 56353 THOMPSON SHOES	156.40		06/13/19
959	, .	SHOES-T SIRE		P.O. 56352	150.40		00/15/15
959		AP 06/04/19		THOMPSON SHOES	160.00		06/13/19

### PREPARED 06/13/2019, 12:04:54 ACCOUNT ACTIVITY LISTING PAGE 23 PROGRAM GM360L ACCOUNTING PERIOD 11/2019

PROGRAM GM360L CITY OF CEDAR FALLS

GROUP I NBR NE	DED ON DATE MIMBED	DESCRIPTION	DEBITS	CREDITS	CURRENT BALANCE POST DT
מואוזק 101	GENERAL FUND				
	3-423.72-01 OPERATING SUPPLIES / SAFETY SHOES-R RIEGER	OPERATING SUPPLIES P.O. 56370	continued		
1979	12/19 AP 06/03/19 0000000		167.03		06/13/19
1979	TREE ROPE - SLINGS 12/19 AP 05/31/19 0000000 AUGER ATTACHMENT RENTAL	ALL STATE RENTAL	120.00		06/13/19
1979	12/19 AP 05/31/19 0000000 POST POUNDER, UTILITY	O'DONNELL ACE HARDWARE KNIVES	66.89		06/13/19
1954	12/19 AP 05/30/19 0000000	BUILDERS SELECT LLC	77.94		06/13/19
1954	WOOD LATH TREE PLANTING 12/19 AP 05/28/19 0000000	WAPSIE PINES LAWN CARE/LANDSC	160.33		06/13/19
1954	PLANTINGS 12/19 AP 05/28/19 0000000	WAPSIE PINES LAWN CARE/LANDSC	119.72		06/13/19
1954	PLANTINGS 12/19 AP 05/24/19 0000000	MENARDS-CEDAR FALLS	9.40		06/13/19
1957	TIE WIRE 12/19 AP 05/24/19 0000000	BUILDERS SELECT LLC	6.45		06/13/19
1957	KEYS 12/19 AP 05/24/19 0000000	MILLER FENCE CO., INC.	509.99		06/13/19
1954	FLAGS 12/19 AP 05/20/19 0000000	BENTON BUILDING CENTER	11.94		06/13/19
1957	S HOOKS - ISLAND PARK 12/19 AP 05/15/19 0000000	TABLES JORDAN'S NURSERY, INC.	27.50		06/13/19
1957	PLANTINGS 12/19 AP 05/13/19 0000000	PARKADE PRINTER, INC.	58.47		06/13/19
1957	PRINTING - LETTERHEAD 12/19 AP 05/09/19 0000000	PARKADE PRINTER, INC.	22.16		06/13/19
1954	PRINTING-PAYABLE TO TAGS 12/19 AP 05/06/19 0000000	BENTON BUILDING CENTER	9.76		06/13/19
1970	WOOD LATH 12/19 AP 05/06/19 0000000	STOREY KENWORTHY	37.60		06/13/19
1954	ORGANIZER-SEASONAL EMPL 12/19 AP 04/29/19 0000000	BENTON BUILDING CENTER	20.25		06/13/19
1954	LAG SCREWS 12/19 AP 04/29/19 0000000 WOODLATH	BENTON BUILDING CENTER	9.76		06/13/19
	ACCOUNT TOTAL		3,103.10	. 00	3,103.10
101-7733	-423.86-01 REPAIR & MAINTENANCE	/ REPAIR & MAINTENANCE			
1954	12/19 AP 05/10/19 0000000 DROP TOILETS EL DORADO	COOLEY PUMPING, LLC	105.00		06/13/19
1954	12/19 AP 05/10/19 0000000 DROP TOILETS TONDO PRAY	COOLEY PUMPING, LLC	85.00		06/13/19
	ACCOUNT TOTAL		190.00	00	190.00

101-7733-423.92-01 STRUCTURE IMPROV & BLDGS / STRUCTURE IMPROV & BLDGS

#### PREPARED 06/13/2019, 12:04:54 ACCOUNT ACTIVITY LISTING PAGE 24 PROGRAM GM360L ACCOUNTING PERIOD 11/2019

CITY OF CEDAR FALLS \_\_\_\_\_\_ GROUP PO ACCTG ----TRANSACTION----DEBITS CREDITS NBR NBR PER. CD DATE NUMBER DESCRIPTION POST DT ----FUND 101 GENERAL FUND 101-7733-423.92-01 STRUCTURE IMPROV & BLDGS / STRUCTURE IMPROV & BLDGS continued 06/13/19 1,707.26 12/19 AP 06/03/19 0000000 MILLER FENCE CO., INC. FENCE REPAIR-BESS STR.PRK ... 00 1,707.26 1,707.26 ACCOUNT TOTAL 101-7753-423.71-01 OFFICE SUPPLIES / OFFICE SUPPLIES 06/13/19 80.02 12/19 AP 05/28/19 0000000 STOREY KENWORTHY HAND SANITIZER, PKG TAPE 06/13/19 12/19 AP 05/28/19 0000000 STOREY KENWORTHY 1992 21.50 THERMAL PAPER 12/19 AP 05/09/19 0000000 STOREY KENWORTHY 104.31 06/13/19 1992 BINDER CLIPS, HEADPHONES EARBUDS 06/06/19 12/19 AP 05/06/19 0131191 US BANK 6.09 1952 ZIPLOCK BAGS O DONNELL ACE HARDWARE 06/13/19 12/19 AP 05/01/19 0000000 STOREY KENWORTHY 14.38 1992 BINDER CLIPS, PENCILS 226.30 .. 00 226.30 ACCOUNT TOTAL 101-7753-423.72-30 OPERATING SUPPLIES / DROP IN EQUIP & SUPPLIES 06/13/19 12/19 AP 06/03/19 0000000 PETTY CASH 4.00 DRY REC TOWELS BROKEN DRYER 4.00 06/13/19 12/19 AP 06/03/19 0000000 PETTY CASH 1992 BROKEN DRYER DRY REC TOWELS 74.64 06/06/19 12/19 AP 04/29/19 0131191 US BANK 1952 WAL-MART #0753 SE2 RETURN-LAUNDRY BASKETS 12/19 AP 04/24/19 0131191 69.76 06/06/19 1952 US BANK LAUNDRY BASKETS WAL-MART #0753 74.64 06/06/19 12/19 AP 04/24/19 0131191 US BANK 1952 LAUNDRY BASKETS WM SUPERCENTER #753 152.40 74.64 77.76 ACCOUNT TOTAL 101-7753-423.72-31 OPERATING SUPPLIES / YOUTH SPORTS/ACTIVE EQUIP 12/19 AP 05/28/19 0000000 CEDAR FALLS KARATE CLUB 06/13/19 427.50 1992 KARATE INSTRUCTION 5/28-6/27/19 XPRESSIONS 28.50 06/13/19 12/19 AP 05/23/19 0000000 1992 SHORTSTOPS JERSEYS CF POLICE ASSOCIATION 06/13/19 12/19 AP 05/19/19 0000000 483.60 1992 XPRESSIONS CF FIREFIGHTERS TBALL TSHIRTS XPRESSIONS 390.00 06/13/19 12/19 AP 05/19/19 0000000 1992 TBALL TSHIRTS CF AMVETS 06/13/19 327.60 1992 12/19 AP 05/19/19 0000000 XPRESSIONS LATTIN SOFTBALL SOFTBALL TSHIRTS 280.80 06/13/19 12/19 AP 05/19/19 0000000 XPRESSIONS 1992 BASEBALL TSHIRTS CF POLICE ASSOCIATION

#### PREPARED 06/13/2019, 12:04:54 ACCOUNT ACTIVITY LISTING PAGE 25 PROGRAM GM360L ACCOUNTING PERIOD 11/2019

CITY OF CEDAR FALLS GROUP PO ACCTG ----TRANSACTION----DEBITS NBR NBR PER, CD DATE NUMBER DESCRIPTION POST DT ---FUND 101 GENERAL FUND 101-7753-423.72-31 OPERATING SUPPLIES / YOUTH SPORTS/ACTIVE EQUIP continued 06/13/19 634.40 12/19 AP 05/19/19 0000000 XPRESSIONS CAMP CEDAR FALLS TSHIRTS 12/19 AP 05/10/19 0000000 COOLEY PUMPING, LLC 85.00 06/13/19 1992 PORTABLE TOILET-LIONS 06/13/19 12/19 AP 05/10/19 0000000 COOLEY PUMPING, LLC 85.00 1992 PORTABLE TOILET-UNI CRTS 06/06/19 79.32 1952 12/19 AP 04/30/19 0131191 US BANK BALL BAGS WAL-MART #0753 .00 2,821.72 2,821.72 ACCOUNT TOTAL 101-7753-423.72-32 OPERATING SUPPLIES / ADULT SPORTS SUPPLIES 27.13 06/06/19 12/19 AP 04/29/19 0131191 US BANK CABLE TIES FASTENAL COMPANY01 06/06/19 1952 12/19 AP 04/29/19 0131191 US BANK 37.52 O DONNELL ACE HARDWARE SPRING SNAPS 508.54 06/06/19 12/19 AP 04/25/19 0131191 US BANK 1952 BUILDERS SELECT LLC 5258 JOIST HANGER, TORX DRIVER, 573.19 .00 573.19 ACCOUNT TOTAL 101-7753-423.72-41 OPERATING SUPPLIES / POOL CONCESSIONS 640.00 06/13/19 12/19 AP 06/10/19 0000000 JUST DOUGH 1992 CONCESSIONS 06/13/19 48.00 12/19 AP 06/09/19 0000000 CHAD'S PIZZA AND RESTAURANT 1992 PIZZA 32.00 06/13/19 12/19 AP 06/09/19 0000000 CHAD'S PIZZA AND RESTAURANT 1992 PIZZA 48.00 06/13/19 12/19 AP 06/09/19 0000000 CHAD'S PIZZA AND RESTAURANT 1992 PIZZA 06/13/19 CHAD'S PIZZA AND RESTAURANT 24.00 12/19 AP 06/09/19 0000000 1992 PIZZA 06/13/19 CHAD'S PIZZA AND RESTAURANT 48,00 1992 12/19 AP 06/08/19 0000000 PIZZA 06/13/19 CHAD'S PIZZA AND RESTAURANT 32.00 12/19 AP 06/08/19 0000000 1992 PIZZA 40.00 06/13/19 1992 12/19 AP 06/08/19 0000000 CHAD'S PIZZA AND RESTAURANT PIZZA 06/13/19 12/19 AP 06/08/19 0000000 CHAD'S PIZZA AND RESTAURANT 48.00 1992 PIZZA 144.40 06/13/19 12/19 AP 06/07/19 0000000 MYERS-COX COMPANY 1992 CONCESSIONS 48.00 06/13/19 1992 12/19 AP 06/07/19 0000000 CHAD'S PIZZA AND RESTAURANT CHAD'S PIZZA AND RESTAURANT 40.00 06/13/19 12/19 AP 06/07/19 0000000 1992 PTZZA 48.00 06/13/19 12/19 AP 06/07/19 0000000 1992 CHAD'S PIZZA AND RESTAURANT

#### PAGE 26 ACCOUNT ACTIVITY LISTING ACCOUNTING PERIOD 11/2019

PREPARED 06/13/2019, 12:04:54 PROGRAM GM360L CITY OF CEDAR FALLS

NBR NBI		ANSACTION FE NUMBER	DESCRIPTION	DEBITS	CREDITS	CURRENT BALANCE POST DT
JND 101 (	GENERAL FUND					
101-7753		NG SUPPLIES /	POOL CONCESSIONS	continued		
1992	PIZZA 12/19 AP 06/07,	/19 0000000	CHAD'S PIZZA AND RESTAURANT	40.00		06/13/19
1992	PIZZA 12/19 AP 06/06,	/19 0000000	ATLANTIC COCA-COLA	884.38		06/13/19
1992	CONCESSIONS 12/19 AP 06/06		CHAD'S PIZZA AND RESTAURANT	48.00		06/13/1
	PIZZA		CHAD'S PIZZA AND RESTAURANT	48.00		06/13/1
1992	12/19 AP 06/06, PIZZA					06/13/1
1992	12/19 AP 06/05, PIZZA	/19 0000000	CHAD'S PIZZA AND RESTAURANT	40.00		
L992	12/19 AP 06/05, PIZZA	/19 0000000	CHAD'S PIZZA AND RESTAURANT	8.00		06/13/1
1992	12/19 AP 06/04, CONCESSIONS	/19 0000000	MYERS-COX COMPANY	1,138.07		06/13/1
1992	12/19 AP 06/04,	/19 0000000	CHAD'S PIZZA AND RESTAURANT	24.00		06/13/1
1992	PIZZA 12/19 AP 06/02,	/19 0000000	CHAD'S PIZZA AND RESTAURANT	48.00		06/13/1
1992	PIZZA 12/19 AP 06/02,	/19 0000000	CHAD'S PIZZA AND RESTAURANT	40.00		06/13/1
1992	PIZZA 12/19 AP 06/02,	/19 0000000	CHAD'S PIZZA AND RESTAURANT	32.00		06/13/1
1992	PIZZA 12/19 AP 06/01,	/19 0000000	CHAD'S PIZZA AND RESTAURANT	24.00		06/13/1
1992	PIZZA 12/19 AP 06/01,		CHAD'S PIZZA AND RESTAURANT	24.00		06/13/1
	PIZZA		MYERS-COX COMPANY	772.32		06/13/2
1992	12/19 AP 05/31, CONCESSIONS					06/13/
1992	12/19 AP 05/31, PIZZA	/19 0000000	CHAD'S PIZZA AND RESTAURANT	48.00		
1992	12/19 AP 05/31, PIZZA	/19 0000000	CHAD'S PIZZA AND RESTAURANT	32.00		06/13/
1992	12/19 AP 05/30, PIZZA	/19 0000000	CHAD'S PIZZA AND RESTAURANT	24.00		06/13/
1992	12/19 AP 05/27, PIZZA	/19 0000000	CHAD'S PIZZA AND RESTAURANT	24.00		06/13/
1992	12/19 AP 05/26	/19 0000000	CHAD'S PIZZA AND RESTAURANT	48.00		06/13/1
1992	PIZZA 12/19 AP 05/26	/19 0000000	CHAD'S PIZZA AND RESTAURANT	32.00		06/13/
1992	PIZZA 12/19 AP 05/26,	/19 0000000	CHAD'S PIZZA AND RESTAURANT	32.00		06/13/
1992	PIZZA 12/19 AP 05/26	/19 0000000	CHAD'S PIZZA AND RESTAURANT	40.00		06/13/
1992	PIZZA 12/19 AP 05/25		CHAD'S PIZZA AND RESTAURANT	48.00		06/13/
	PIZZA		CHAD'S PIZZA AND RESTAURANT	16.00		06/13/
1992	12/19 AP 05/25, PIZZA	, 15 0000000	CHAD D FIEDR AND REGIACION	20.00		/

#### PREPARED 06/13/2019, 12:04:54 ACCOUNT ACTIVITY LISTING PAGE 27 PROGRAM GM360L ACCOUNTING PERIOD 11/2019

CITY OF CEDAR FALLS GROUP PO ACCTG ----TRANSACTION----DEBITS NBR NBR PER. CD DATE NUMBER DESCRIPTION POST DT ----FUND 101 GENERAL FUND continued 101-7753-423.72-41 OPERATING SUPPLIES / POOL CONCESSIONS 06/13/19 12/19 AP 05/25/19 0000000 CHAD'S PIZZA AND RESTAURANT 24.00 12/19 AP 05/25/19 0000000 CHAD'S PIZZA AND RESTAURANT 06/13/19 32.00 1992 PIZZA 06/13/19 12/19 AP 05/25/19 0000000 CHAD'S PIZZA AND RESTAURANT 40.00 1992 PIZZA ....00 4,851.17 4,851.17 ACCOUNT TOTAL 101-7753-423.72-44 OPERATING SUPPLIES / EQUIPMENT REPAIRS 201.43 06/06/19 12/19 AP 05/17/19 0131191 US BANK 1952 JOHNSON HLTH TECH-CRP ROWER PEDAL SET 201.43 .00 201.43 ACCOUNT TOTAL 101-7753-423.72-50 OPERATING SUPPLIES / SPECIAL EVENT SUPPLIES 06/06/19 12/19 AP 05/13/19 0131191 US BANK 133.93 1952 BIRTHDAY PARTY SUPPLIES HY VEE 1052 06/06/19 86.94 12/19 AP 05/06/19 0131191 US BANK 1952 BIRTHDAY PARTY SUPPLIES HY VEE 1052 220.87 220.87 - 00 ACCOUNT TOTAL 101-7753-423.73-17 OTHER SUPPLIES / POOL CHEMICALS 1,381,60 06/13/19 12/19 AP 05/29/19 0000000 ACCO UNLIMITED CORPORATION 1992 POOL CHEMICALS 1,381.60 .00 1,381.60 ACCOUNT TOTAL 101-7753-423.81-01 PROFESSIONAL SERVICES / PROFESSIONAL SERVICES 12/19 AP 05/30/19 0000000 WATERLOO-C.F. UMPIRES ASSOC. 06/13/19 2,184,00 1992 UMPIRE ADULT SBALL LEAGUE MAY 2019 .00 2,184.00 2,184.00 ACCOUNT TOTAL 101-7753-423.86-30 REPAIR & MAINTENANCE / MAINTENANCE & UPKEEP 58.00 06/13/19 12/19 AP 06/01/19 0000000 IOWA WATER MANAGEMENT CORP. ( WATER MANAGEMENT SERVICE 12/19 AP 05/24/19 0000000 WOODMAN CONTROLS COMPANY 1,200.00 06/13/19 1992 TECH SUPPORT-PUMP STATUS 06/06/19 3.71 12/19 AP 05/16/19 0131191 US BANK 1952 NUTS & BOLTS O DONNELL ACE HARDWARE 06/06/19 38.62 12/19 AP 05/15/19 0131191 US BANK 1952 PLUMB SUPPLY CO WL PVC VALVE KIT

# PREPARED 06/13/2019, 12:04:54 ACCOUNT ACTIVITY LISTING PAGE 28 PROGRAM GM360L ACCOUNTING PERIOD 11/2019

CITY OF	F CEDAR FALLS				
GROUP NBR			DEBITS		CURRENT
					1031 D1
FUND 1	01 GENERAL FUND				
101-77	753-423.86-30 REPAIR & MAINTENANC	CE / MAINTENANCE & UPKEEP	continued 7.48		06/06/19
1952	12/19 AP 05/14/19 0131191 FERGUSON ENT 1699	US BANK PVC UNION	7.40		00/00/13
1952	12/19 AP 05/13/19 0131191		48.14		06/06/19
1752	O DONNELL ACE HARDWARE	SCRUB BRUSH, ANTISLIP TAPE			
1952	12/19 AP 05/09/19 0131191		2.72		06/06/19
	O DONNELL ACE HARDWARE	NUTS & BOLTS	8.00		06/06/19
1952	12/19 AP 05/07/19 0131191 O DONNELL ACE HARDWARE	US BANK NUTS & BOLTS	8.00		00/00/15
1952	12/19 AP 05/07/19 0131191		10.69		06/06/19
1,00	O DONNELL ACE HARDWARE	SPORTS LOCK			
1952	12/19 AP 04/29/19 0131191			404.45	06/06/19
	MENARDS CEDAR FALLS IA	RETURN-GLUE, BOLTS, LUMBER,		102 68	06/06/10
1952	12/19 AP 04/29/19 0131191			103.67	06/06/19
1952	MENARDS CEDAR FALLS IA 12/19 AP 04/29/19 0131191	RETURN-HARDBOARD, CORNER, US BANK	404.45		06/06/19
1302	MENARDS CEDAR FALLS IA	GLUE, BOLTS, FLANGE, ELBOW,	101115		,,
1952	12/19 AP 04/29/19 0131191		20.99		06/06/19
	O DONNELL ACE HARDWARE	HEX TAP BOLT			
1952	12/19 AP 04/24/19 0131191		31.56		06/06/19
	O DONNELL ACE HARDWARE	HEX KEY SET, COMPRESSION			
	ACCOUNT TOTA	AL	1,834.36	508.12	1,326.24
101-75	753-423.86-31 REPAIR & MAINTENANG	TE / SWIM POOL REPAIR & MAINT			
1992	12/19 AP 06/04/19 0000000		490.97		06/13/19
	REPAIR-CONCESSIONS PIPE				
1992	12/19 AP 05/28/19 0000000	KEYSTONE LABORATORIES, INC.	46.50		06/13/19
	WATER TESTING - FALLS		20.60		06/06/19
1952	12/19 AP 05/20/19 0131191	US BANK PVC VALVE W/EXTENSION KIT	38.62		00/00/13
1952	PLUMB SUPPLY CO WL 12/19 AP 05/17/19 0131191		145.32		06/06/19
1772	MENARDS CEDAR FALLS IA	MOWER BLADE, CUTTER BLADE			, ,
1952	12/19 AP 05/15/19 0131191		286.37		06/06/19
	MC CROMETER CORP	LITHIUM BATTERIES			06/06/10
1952	12/19 AP 05/14/19 0131191	US BANK	25.96		06/06/19
1952	O DONNELL ACE HARDWARE 12/19 AP 05/14/19 0131191	BATTERIES, PRIMER, CEMENT US BANK	5.69		06/06/19
1952	O DONNELL ACE HARDWARE	PVC UNION	3.03		***************************************
1952	12/19 AP 05/13/19 0131191		47.97		06/06/19
	MENARDS CEDAR FALLS IA	FLOOD GUARD, MASKS			
1952	12/19 AP 05/13/19 0131191		2.25		06/06/19
	O DONNELL ACE HARDWARE	NUTS & BOLTS	22.45		06/06/19
1952	12/19 AP 05/13/19 0131191 MENARDS CEDAR FALLS IA	US BANK METAL NOZZLE	22.45		00/00/13
1952	12/19 AP 05/03/19 0131191		16.14		06/06/19
1,7,72	O DONNELL ACE HARDWARE	SPRAYER			
1952	12/19 AP 04/29/19 0131191	US BANK	79.35		06/06/19
	O DONNELL ACE HARDWARE	HANDLE, WRENCH, WASHERS			

# PREPARED 06/13/2019, 12:04:54 ACCOUNT ACTIVITY LISTING PAGE 29 PROGRAM GM360L ACCOUNTING PERIOD 11/2019

	OF CED	AR FALLS	3						
GROUP NBR		ACCTG PER.		TRANSA	CTION NUMBER	DESCRIPTION	DEBITS	CREDITS	CURRENT BALANCE
									FOSI DI
		NERAL FU		ATD E. MA	TMTENANCE	/ SWIM POOL REPAIR & MAINT.	continued		
1952	1155-4	12/19	AP 0	4/25/19	0131191	US BANK	10.69		06/06/19
1952					ARE 0131191	VALVES US BANK	81.88		06/06/19
1702				CE HARDW		HANDLE, O-RING, SPRAYER			
				ACCO	UNT TOTAL		1,300.16	.00	1,300.16
101-7	7753-4	23 89-14	L MTS	CELLANEC	US SERVICE	S / REFUNDS			
1992		12/19	AP 0	6/06/19	0000000	SOPPE, JACOB	275.00		06/13/19
		REFUND-	SOFT	BALL LEA	GUE	ADULT			
				ACCC	UNT TOTAL		275.00	.00	275.00
	7780-4					TICE SUPPLIES	166.67		06/13/19
1993		12/19 PENS, 0			0000000	STOREY KENWORTHY	100.07		
1993		12/19	AP 0	5/20/19	0000000	STOREY KENWORTHY	133.83		06/13/19
1952				EETING F 5/15/19	0131191	US BANK	16.97		06/06/19
		AMAZON.	. COM*1	MN7G13GA	.1	KITCHEN BRUSHES			
				ACCO	UNT TOTAL		317.47	· 00	317.47
101-7	7780-4	23.72-70	OPE	RATING S	UPPLIES /	CLASSROOM SUPPLIES			05/12/10
1993				6/06/19 FOR DAZ	0000000	O'DONNELL ACE HARDWARE HOUR JUNE	24.00		06/13/19
1993		12/19	AP 0	6/03/19	0000000	O'DONNELL ACE HARDWARE	29.36		06/13/19
1952				ES,GLUE 5/20/19		CERAMICS LAB US BANK	63.67		06/06/19
		WAL-MAF	RT #0	753		CUPS, SNACKS, CANDY TAPE	61.30		06/06/19
1952				5/15/19 OR <b>ES 1</b> 24		US BANK TAPE, CANVAS, BELLS, FRAMES	01.30		
1952				5/13/19 NTPRODUC		US BANK POMPOMS, EYES, PIPECLEANERS	130.28		06/06/19
1952				5/06/19		US BANK	53.50		06/06/19
1952		WAL-MAR		753 5/03/19	0131191	TAPE AND GLUE US BANK	15.95		06/06/19
		MICHAEI	LS ST	ORES 124	.6	NOTEBOOKS SOFT & HARD			06/06/19
1952				5/02/19 ORES 124	0131191	US BANK PIPE CLEANERS, POMPOMS	44.27		06/06/19
1952		12/19	AP 0	4/25/19		US BANK	50.99		06/06/19
1999			AP 0		0130824 ALS	NEWSPRINT PAPER ECHEVERRIA, FRJE 4/18-5/9/19	200.00		06/11/19
					OUNT TOTAL		673.32	· 00	673.32

#### PREPARED 06/13/2019, 12:04:54 ACCOUNT ACTIVITY LISTING PAGE 30 PROGRAM GM360L ACCOUNTING PERIOD 11/2019

CITY OF CEDAR FALLS \_\_\_\_\_\_\_ GROUP PO ACCTG ----TRANSACTION----NBR NBR PER. CD DATE NUMBER DESCRIPTION DEBITS POST DT ----FUND 101 GENERAL FUND 101-7780-423.72-73 OPERATING SUPPLIES / GROUNDS SUPPLIES 367.99 06/13/19 12/19 AP 05/29/19 0000000 WAPSIE PINES LAWN CARE/LANDSC GARDEN GRASS, FLOWERS FOR HEARST 367.99 ...00 367.99 ACCOUNT TOTAL 101-7780-423.72-74 OPERATING SUPPLIES / SERVICE/VOLUNTEER SUPP. 06/06/19 75.93 12/19 AP 05/16/19 0131191 US BANK COFFEE AND SCONES FOR PANERA BREAD #203210 06/06/19 12/19 AP 05/03/19 0131191 US BANK 12,46 1952 CUPS, TEA, TOOTHPICS AND HY VEE 1052 12/19 AP 04/29/19 0131191 118.57 06/06/19 1952 US BANK 00999912 CATERED LUNCH FOR MODELS SUBWAY 06/06/19 290.00 12/19 AP 04/23/19 0131191 US BANK 1952 STICKERS FOR SUMMER PASS-BUSY BEAVER BUTTON CO. 06/06/19 12/19 AP 04/23/19 0131191 US BANK 31.67 1952 FIG BARS, COOKIES, FRUIT HY VEE 1052 .00 528.63 528.63 ACCOUNT TOTAL 101-7780-423.72-99 OPERATING SUPPLIES / POSTAGE 06/06/19 75.56 12/19 AP 05/08/19 0131191 US BANK 1952 RETURN SHIPPING FOR UNI BOOKSTORE 75.56 75.56 .00 ACCOUNT TOTAL 101-7780-423.81-61 PROFESSIONAL SERVICES / PROMOTIONS 06/13/19 336.00 12/19 AP 05/20/19 0000000 SIGNS BY TOMORROW COLLABORATIONS EXHIBIT VINYL WINDOW DECALS FOR 06/06/19 12/19 AP 05/03/19 0131191 14.96 1952 US BANK FACEBK L44LWLAYN2 MODELS TO MAIN PROMOTION 06/06/19 12/19 AP 04/23/19 0131191 US BANK 18.00 1952 HEARST.ORG SITE HOSTING WORDPRESS SLLXJCU8ND 368.96 .00 368.96 ACCOUNT TOTAL 101-7780-423.83-05 TRANSPORTATION&EDUCATION / TRAVEL (FOOD/MILEAGE/LOD) 06/06/19 12/19 AP 05/06/19 0131191 US BANK 55.47 1952 CASEYS GEN STORE 3434 GAS FOR MINNEAPOLIS TRIP 14.00 06/06/19 US BANK 1952 12/19 AP 05/06/19 0131191 PARKING FEES FOR TRIP INTERSTATE PARKING 20 06/06/19 146.90 12/19 AP 05/06/19 0131191 1952 HYATT PLACE ST. PAUL EMILY HOTEL ROOM FOR TRIP 146.90 06/06/19 IIS BANK 1952 12/19 AP 05/06/19 0131191 HEATHER ROOM FOR TRIP TO HYATT PLACE ST. PAUL 06/06/19 69.17 12/19 AP 05/06/19 0131191 US BANK 1952

## PREPARED 06/13/2019, 12:04:54 ACCOUNT ACTIVITY LISTING PAGE 31 PROGRAM GM360L ACCOUNTING PERIOD 11/2019

	EDAR FALLS			
GROUP P NBR NB		DEBITS	CREDITS	CURRENT BALANCE POST DT
	GENERAL FUND -423.83-05 TRANSPORTATION&EDUCATION / TRAVEL (FOOD/MILEAGE/LOD)	continued		
	GRAY GOOSE TAVERN MEAL DURING MINNEAPOLIS			
	ACCOUNT TOTAL	432.44	∞ 0 0	432.44
101-7780 1952	-423.83-06 TRANSPORTATION&EDUCATION / EDUCATION 12/19 AP 04/29/19 0131191 US BANK	25.00		06/06/19
1952	12/19 AP 04/29/19 0131191 US BANK 12/19 AP 04/29/19 0131191 US BANK 1A CULTURAL AFFAIRS CONFERENCE REGISTRATION	25.00		06/06/19
	ACCOUNT TOTAL	50.00	.00	50.00
101-7780 1993	-423.88-21 OUTSIDE AGENCIES / PUBLIC ART COMMITTEE 12/19 AP 05/20/19 0000000 VAN METER, INC.	1,171.71		06/13/19
1993	NEST LIGHTING 12/19 AP 05/02/19 0000000 CRESCENT ELECTRIC MAIN ST LIGHTING REPAIR	635.24		06/13/19
	ACCOUNT TOTAL	1,806.95	· 00	1,806.95
101-7780 1952 1952	-423.89-01 MISCELLANEOUS SERVICES / MISCELLANEOUS 12/19 AP 05/01/19 0131191 US BANK AMAZON PRIME ACCIDENTAL PRIME PURCHASE 12/19 AP 04/24/19 0131191 US BANK	12.99	12.99	06/06/19 06/06/19
1999	AMAZON PRIME ACCIDENTAL PRIME PURCHASE 11/19 AP 04/12/19 0130824 ECHEVERRIA, FRJE ACCOUNT CORRECTION REIMB:CLASS MATERIALS		200.00	06/11/19
	ACCOUNT TOTAL	12.99	212.99	200.00-
101-7780 1952	-423.92-01 STRUCTURE IMPROV & BLDGS / STRUCTURE IMPROV & BLDGS 12/19 AP 05/20/19 0131191 US BANK	294.66		06/06/19
1952	DIAMOND VOGEL PAINT #210 PAINT FOR GALLERIES  12/19 AP 05/09/19 0131191 US BANK  DIAMOND VOGEL PAINT #210 TEST PAINT FOR MAE LATTA	130.84		06/06/19
	ACCOUNT TOTAL	425.50	· 00	425.50
	402 02 01 FOULDMENT / HOULDMENT			
1993	-423.93-01 EQUIPMENT / EQUIPMENT 12/19 AP 06/05/19 0000000 TIM GRAVES CONSTRUCTION LLC FLOATING SHELVES FOR HEARST CENTER	2,100.00		06/13/19
	ACCOUNT TOTAL	2,100.00	.00	2,100.00

# PREPARED 06/13/2019, 12:04:54 ACCOUNT ACTIVITY LISTING PAGE 32 PROGRAM GM360L ACCOUNTING PERIOD 11/2019

PROGRAM GM360L CITY OF CEDAR FALLS		ACCOUNTING	F PERIOD 11/2019
GROUP PO ACCTGTRANSACTION NBR NBR PER. CD DATE NUMBER DESCRIPTION	DEBITS	CREDITS	CURRENT BALANCE POST DT
FUND 101 GENERAL FUND FUND TOTAL	179,086.80	1,355.74	177,731.06
FUND 203 TAX INCREMENT FINANCING FUND 206 STREET CONSTRUCTION FUND			
206-7737-436.71-01 OFFICE SUPPLIES / OFFICE SUPPLIES 1970 12/19 AP 05/22/19 0000000 STOREY KENWORTHY	7.17		06/13/19
HIGHLIGHTERS  1957 12/19 AP 05/09/19 0000000 PARKADE PRINTER, INC. PRINTING-PAYABLE TO TAGS	22.17		06/13/19
ACCOUNT TOTAL	29.34	,,00	29.34
206-7737-436.71-06 OFFICE SUPPLIES / OFFICE EQUIPMENT SUPPLIES 1970 12/19 AP 05/06/19 0000000 STOREY KENWORTHY ORGANIZER-SEASONAL EMPL.	37.61		06/13/19
ACCOUNT TOTAL	37.61	÷00	37.61
206-7737-436.72-16 OPERATING SUPPLIES / TOOLS 1970 12/19 AP 05/30/19 0000000 CAMPBELL SUPPLY WATERLOO HAMMER DRILL BIT	18.95		06/13/19
1979 12/19 AP 05/22/19 0000000 O'DONNELL ACE HARDWARE SCRAPER	19.38		06/13/19
ACCOUNT TOTAL	38.33	.00	38.33
206-7737-436.72-19 OPERATING SUPPLIES / PRINTING 1957 12/19 AP 05/15/19 0000000 PARKADE PRINTER, INC.	63.18		06/13/19
PRINTING - ENVELOPES  1957 12/19 AP 05/13/19 0000000 PARKADE PRINTER, INC. PRINTING - LETTERHEAD	58.49		06/13/19
ACCOUNT TOTAL	121.67	.00	121.67
206-7737-436.72-60 OPERATING SUPPLIES / SAFETY SUPPLIES 1959	142.80		06/13/19
ACCOUNT TOTAL	142.80	.00	142.80
206-7737-436.73-05 OTHER SUPPLIES / OPERATING EQUIPMENT 1979 12/19 AP 06/03/19 0000000 MENARDS-CEDAR FALLS	22.40		06/13/19
WHEELS FOR ROUTER 1970 12/19 AP 05/23/19 0000000 O'DONNELL ACE HARDWARE	4.39		06/13/19

### PREPARED 06/13/2019, 12:04:54 ACCOUNT ACTIVITY LISTING PAGE 33 PROGRAM GM360L ACCOUNTING PERIOD 11/2019

CITY OF CEDAR FALLS GROUP PO ACCTG ----TRANSACTION----DEBITS CREDITS NBR NBR PER. CD DATE NUMBER DESCRIPTION POST DT ----FUND 206 STREET CONSTRUCTION FUND 206-7737-436.73-05 OTHER SUPPLIES / OPERATING EQUIPMENT continued PROPANE .00 26.79 26.79 ACCOUNT TOTAL 206-7737-436.73-32 OTHER SUPPLIES / STREETS 17.88 06/13/19 12/19 AP 05/31/19 0000000 BUILDERS SELECT LLC LUMBER FOR STREET FORMS 06/13/19 12/19 AP 05/31/19 0000000 ASPRO, INC. 6,334.24 1979 ASPHALT PATCH PROJECT#: 062374 06/13/19 2,475.44 1979 12/19 AP 05/31/19 0000000 ASPRO, INC. ASPHALT PATCH PROJECT#: 062374 06/13/19 12/19 AP 05/30/19 0000000 BITUMINOUS MATERIALS & SUPPLY 401.20 1970 CRS-2 SPRAY PATCH 389.37 06/13/19 12/19 AP 05/28/19 0000000 BITUMINOUS MATERIALS & SUPPLY 1954 CRS-2 SPRAY PATCH 06/13/19 95.04 12/19 AP 05/25/19 0000000 ASPRO, INC. 1954 ASPHALT PROJECT#: 062374 06/13/19 10,109.93 12/19 AP 05/25/19 0000000 ASPRO, INC. 1954 ASPHALT FOR WEST VIKING 062374 PROJECT#: 06/13/19 12/19 AP 05/18/19 0000000 ASPRO, INC. 631.27 1957 ASHPALT PROJECT#: 062374 06/13/19 ASPRO, INC. 11,012.32 12/19 AP 05/18/19 0000000 1957 ASPHALT WEST VIKING PROJECT#: 062374 06/13/19 12/19 AP 05/10/19 0000000 BMC AGGREGATES L.C. 2,186.09 1957 ROADSTONE, CLEAN ROCK, CHIP 06/13/19 140.26 1957 12/19 AP 05/10/19 0000000 BMC AGGREGATES L.C. 3/8" CHIPS .00 33,793.04 33,793.04 ACCOUNT TOTAL 206-7747-436.72-01 OPERATING SUPPLIES / OPERATING SUPPLIES 06/13/19 12/19 AP 05/29/19 0000000 ECHO GROUP, INC. 91.43 1957 ELECTRICAL SUPPLIES 123.52 06/13/19 ECHO GROUP, INC. 12/19 AP 05/24/19 0000000 1954 ELECTRICAL SUPPLIES 06/13/19 ECHO GROUP, INC. 49.96 12/19 AP 05/23/19 0000000 1954 ELECTRICAL CONDUIT 06/13/19 ECHO GROUP, INC. 153.36 12/19 AP 05/23/19 0000000 1954 ELECTRICAL SUPPLIES 418.27 .00 418.27 ACCOUNT TOTAL

# PREPARED 06/13/2019, 12:04:54 ACCOUNT ACTIVITY LISTING PAGE 34 PROGRAM GM360L ACCOUNTING PERIOD 11/2019

				-TRANSA	CTION			annare.	CURRENT
NBR NE		PER.	CD	DATE	NUMBER	DESCRIPTION	DEBITS	CREDITS	BALANCE POST DT
					_				
				TION FUI	ND IES / TRAF	FIC SIGNS			
1957						IOWA PRISON INDUSTRIES	5,194.75		06/13/19
	SI	GNS							
				ACCO	UNT TOTAL		5,194.75	. 00	5,194.75
206-7747	7-436.	83-05	TRAN	SPORTAT:	ION&EDUCAT	ION / TRAVEL (FOOD/MILEAGE/LOD)			
1952	1	2/19 A	AP 05	/03/19 (	0131191	US BANK	251.85		06/06/19
1952				RIA PERI /03/19 (	Е М 0131191	HOTEL: IMSA-PEORIA-WILLETT US BANK	251.85		06/06/19
1702		,		RIA PERI		HOTEL: IMSA PEORIA-GRAHAM			/ /
1952				/03/19 (	0131191	US BANK	10.75		06/06/19
1952		RICHS		LLION /03/19 (	01.31191	MEAL: IMSA PEORIA-WILLETT US BANK	10.75		06/06/19
	UL	RICHS	REBE	LLION		MEALS: IMSA PEORIA-GRAHAM			06/06/10
1952				/02/19 ( WA 80 TI		US BANK FUEL:IMSA-WILLETT, GRAHAM	26.68		06/06/19
1952				/02/19		US BANK	151.80		06/06/19
	MA	RRIOTI	PEO	RIA PERI	E M	HOTEL: IMSA PEORIA-WILLETT	8.50		06/06/19
1952		.2/19 <i>P</i> .RICHS		/02/19 (	0131191	US BANK MEAL:IMSA PEORIA-WILLETT	8.50		00/00/19
1952				/02/19	0131191	US BANK	151.80		06/06/19
				RIA PERI		HOTEL: IMSA PEORIA-GRAHAM	8.50		06/06/19
1952		.2/19 F .RICHS			0131191	US BANK MEAL:IMSA PEORIA-GRAHAM	8.30		00,00,23
	0.2					•		0.0	070 40
				ACCO	UNT TOTAL		872.48	a. 00	872.48
				FUND	TOTAL		40,675.08	.00	40,675.08
UND 215 UND 216				AND DINI	D				
UND 216									
217-2214	4-432.	71-01	OFFI	CE SUPPI	LIES / OFF	ICE SUPPLIES	25 84		06/13/19
1929		2/19 A PY PAE		/14/19	0000000	STOREY KENWORTHY	35.74		06/13/13
L929	1		AP 05	/01/19	0000000	STOREY KENWORTHY	6.89		06/13/19
				ACCO	UNT TOTAL		42.63	.00	42.63
				FUND	TOTAL		42.63	.00	42.63
				- 5.45	_ 3				

# PREPARED 06/13/2019, 12:04:54 ACCOUNT ACTIVITY LISTING PAGE 35 PROGRAM GM360L ACCOUNTING PERIOD 11/2019

CITY OF C	EDAR FALLS				
	O ACCTGTRANSACTION	•	DEBITS	CREDITS	CURRENT BALANCE
					POSI DI
	COMMUNITY BLOCK GRANT	/ DD THEETNO			
1959	-432.72-19 OPERATING SUPPLIES / 12/19 AP 05/15/19 0000000	STOREY KENWORTHY	3.57		06/13/19
1959	COPY PAPER 12/19 AP 05/01/19 0000000	CTODEV VENWORTHV	3.57		06/13/19
1323	COPY PAPER	STORET REMOVERNI	3.37		,,
	ACCOUNT TOTAL		7.14	00	7.14
	FUND TOTAL		7.14	. 00	7.14
י 224 חותווי	TRUST & AGENCY				
'UND 242 S	STREET REPAIR FUND				
242-1240- 1929	-431.92-44 STRUCTURE IMPROV & F 12/19 AP 06/06/19 0000000	BLDGS / STREET RECONSTRUCTION PETERSON CONTRACTORS	25,813.88		06/13/19
	3141-STREET CONSTRUCTION	121212911 00111111111	,		
PROJECT:	#: 023141 12/19 AP 06/06/19 0000000	PETERSON CONTRACTORS	489,676.41		06/13/19
1929	3153-2019 STREET CONST.	THIRDON CONTROLOND	,		
PROJECT:	#: 023153				
	ACCOUNT TOTAL		515,490.29	.00	515,490.29
	FUND TOTAL		515,490.29	.00	515,490.29
TIND 254 (	CABLE TV FUND				
254-1088	-431.72-01 OPERATING SUPPLIES /				06/12/10
1959	12/19 AP 05/23/19 0000000 POST ITS,COR.TAPE,STAPLES	STOREY KENWORTHY	.31		06/13/19
1952	12/19 AP 05/17/19 0131191	US BANK	74.67		06/06/19
1959	AMZN MKTP US*MN7V70160 AM 12/19 AP 05/15/19 0000000	EARBUDS, GEL PENS STOREY KENWORTHY	7.15		06/13/19
	COPY PAPER		150.04		06/06/19
1952	12/19 AP 05/14/19 0131191 AMZN MKTP US*MN9119T60 AM	US BANK PORTABLE HARD DRIVE	159.94		06/06/19
1952	12/19 AP 05/14/19 0131191	US BANK	108.00		06/06/19
1952	B&H PHOTO 800-606-6969 12/19 AP 05/09/19 0131191	POWER COILED CABLES US BANK	147.97		06/06/19
	AMAZON.COM*MN6ZR10Q2 AMZN	SDXC UHS CARDS, BATTERIES			05/05/10
1952	12/19 AP 05/09/19 0131191 AMZN MKTP US*MN0QR70T0	US BANK CABLES	71.98		06/06/19
1959	12/19 AP 05/09/19 0000000	STOREY KENWORTHY	2.70		06/13/19
1952	PKT FOLDERS, LEGAL PAD, PEN 12/19 AP 05/03/19 0131191	US BANK	312.32		06/06/19
- / / 2	B&H PHOTO 800-606-6969	SONY MICROPHONE			
1959	12/19 AP 05/01/19 0000000 COPY PAPER	STOREY KENWORTHY	7.15		06/13/19

#### PREPARED 06/13/2019, 12:04:54 ACCOUNT ACTIVITY LISTING PAGE 36 PROGRAM GM360L ACCOUNTING PERIOD 11/2019

CITY OF CEDAR FALLS GROUP PO ACCTG ----TRANSACTION----CREDITS NBR NBR PER. CD DATE NUMBER DESCRIPTION DEBITS POST DT ----FIND 254 CABLE TV FIND continued 254-1088-431.72-01 OPERATING SUPPLIES / OPERATING SUPPLIES 06/13/19 12/19 AP 05/01/19 0000000 STOREY KENWORTHY 1.00 1959 TAPE, PENS 06/06/19 9.99 1952 12/19 AP 04/29/19 0131191 US BANK HIGH SPEED HDMI CABLE AMZN MKTP US\*MZ5LI35K2 AM 06/06/19 12/19 AP 04/26/19 0131191 US BANK 25.85 1952 CABLE, HEADPHONE ADAPTORS MARKERTEK VIDEO SUPPLY ... 00 929.03 929.03 ACCOUNT TOTAL 254-1088-431.73-01 OTHER SUPPLIES / REPAIR & MAINT. SUPPLIES 06/06/19 228.00 12/19 AP 05/13/19 0131191 US BANK 1952 MICRO CONVRTRS-HDMI/SDI B&H PHOTO 800-606-6969 -00 228.00 228.00 ACCOUNT TOTAL 254-1088-431.92-01 STRUCTURE IMPROV & BLDGS / STRUCTURE IMPROV & BLDGS 06/13/19 1,109.50 12/19 AP 06/10/19 0000000 STICKFORT ELECTRIC CO., INC. ROBINSON DRESSER INSTALL 50 AMP RECEPTACLE 06/06/19 12/19 AP 04/30/19 0131191 US BANK 749.95 1952 ANLG AUD EMBEDDER B&H PHOTO 800-606-6969 37.99 06/06/19 12/19 AP 04/30/19 0131191 US BANK 1952 B&H PHOTO 800-606-6969 HDMI 2-PORT SLIM SPLITTER 1,897,44 .00 1,897.44 ACCOUNT TOTAL 254-1088-431.93-01 EQUIPMENT / EQUIPMENT 06/13/19 1,650.00 12/19 AP 05/29/19 0000000 FULL COMPASS SYSTEMS, LTD. 1959 6-DESKTOP MIC 18"GOOSENEK 1,650.00 1,650.00 .00 ACCOUNT TOTAL 4,704.47 4,704.47 ...00 FUND TOTAL FUND 258 PARKING FUND 258-5531-435.71-01 OFFICE SUPPLIES / OFFICE SUPPLIES 06/13/19 7.15 1959 12/19 AP 05/15/19 0000000 STOREY KENWORTHY 06/13/19 12/19 AP 05/01/19 0000000 STOREY KENWORTHY 1959 7.15 COPY PAPER 14.30 14.30 .00 ACCOUNT TOTAL

258-5531-435.81-22 PROFESSIONAL SERVICES / PARKING STUDY

# PREPARED 06/13/2019, 12:04:54 ACCOUNT ACTIVITY LISTING PAGE 37 PROGRAM GM360L ACCOUNTING PERIOD 11/2019

GROUP P NBR NB	R PER, CD DATE NUMBER		DEBITS	CREDITS	CURRENT BALANCE
					1001 01
	PARKING FUND -435.81-22 PROFESSIONAL SERVICE	S / PARKING STUDY	continued		
2002	12/19 AP 06/11/19 0000000 CH PARKING STUDY-PMT #3	WANTMAN GROUP INC	4,427.50		06/13/19
	ACCOUNT TOTAL		4,427.50	⊕ 00	4,427.50
	FUND TOTAL		4,441.80	·* 00	4,441.80
	TOURISM & VISITORS	ODED METING GUIDDI THE			
1952	-423.72-01 OPERATING SUPPLIES / 12/19 AP 05/15/19 0131191	US BANK	6.06		06/06/19
1952	MARTIN BROTHERS CEDAR FAL 12/19 AP 05/07/19 0131191	GUEST COFFEE SUPPLIES US BANK	15.10		06/06/19
1952	WM SUPERCENTER #753 12/19 AP 05/03/19 0131191	CARDS/PLATES US BANK	11.08		06/06/19
1952	AMZN MKTP US*MZ3GC9K62 12/19 AP 05/02/19 0131191	BLACK TABLE CLOTH US BANK	47.44		06/06/19
1952	WM SUPERCENTER #753 12/19 AP 04/26/19 0131191 WM SUPERCENTER #753	TOTES FOR STORAGE US BANK PLUNGER	2.87		06/06/19
	ACCOUNT TOTAL		82.55	<b>a</b> 00	82.55
261-7791 1952	-423.72-99 OPERATING SUPPLIES / 12/19 AP 05/20/19 0131191 USPS PO 1814940913		10.35		06/06/19
	ACCOUNT TOTAL		10.35	. 00	10.35
261-7791	-423.73-55 OTHER SUPPLIES / MED	IA			
1996	12/19 AP 07/01/19 0000000 JUN/JUL 19 1/4 PG AD	OUR IOWA MAGAZINE	650.00		06/13/19
1996	12/19 AP 06/10/19 0000000 FY19 IA TOURISM CO-OP ADS	IOWA ECONOMIC DEV.AUTHORITY F	14,675.00		06/13/19
1996	12/19 AP 05/31/19 0000000	IOWA PUBLIC RADIO, INC.	76.00		06/13/19
1996	3 SPOTS IN MAY 12/19 AP 05/31/19 0000000	ZLR IGNITION	1,404.55		06/13/19
1996	FACEBOOK/INSTAGRAM BIKING 12/19 AP 05/31/19 0000000	ZLR IGNITION	677.92		06/13/19
1952	GOOGLE PAID SEARCH 12/19 AP 05/01/19 0131191 FACEBK *BXL7VJJBB2	US BANK RODCON-\$150/EASTER-\$20	170.00		06/06/19
	ACCOUNT TOTAL		17,653.47	.00	17,653.47

#### PREPARED 06/13/2019, 12:04:54 ACCOUNT ACTIVITY LISTING PAGE 38 PROGRAM GM360L ACCOUNTING PERIOD 11/2019

CITY OF CEDAR FALLS GROUP PO ACCTG ----TRANSACTION----DEBITS CREDITS NBR NBR PER. CD DATE NUMBER DESCRIPTION POST DT ----FUND 261 TOURISM & VISITORS 261-7791-423.73-57 OTHER SUPPLIES / GIFT SHOP 06/06/19 9.16 12/19 AP 05/02/19 0131191 US BANK WM SUPERCENTER #753 SODA FOR GIFT SHOP 9.16 . 00 9.16 ACCOUNT TOTAL 261-7791-423.83-05 TRANSPORTATION&EDUCATION / TRAVEL (FOOD/MILEAGE/LOD) 06/06/19 12/19 AP 05/16/19 0131191 US BANK 14.37 1952 FUEL: IDMA MEETING-MANNING CASEYS GEN STORE2896 PROJECT#: 06/06/19 12/19 AP 04/30/19 0131191 US BANK 40.92 1952 CASEYS GEN STORE 3265 FUEL: MIDWEST EXPO-MANNING PROJECT#: 032420 06/06/19 2.89 12/19 AP 04/30/19 0131191 US BANK 1952 COURTYARD BY MARRIOTT MEAL:MIDWEST EXPO-MANNING PROJECT#: 032420 06/06/19 369.88 12/19 AP 04/30/19 0131191 US BANK 1952 COURTYARD BY MARRIOTT HOTEL/PRK-MW EXPO-MANNING PROJECT#: 032420 06/06/19 6.04 1952 12/19 AP 04/29/19 0131191 US BANK MEAL: MIDWEST EXPO-MANNING CULVER'S OF ROCHES PROJECT#: 032420 06/06/19 14.95 1952 12/19 AP 04/29/19 0131191 US BANK SQ \*GASTROTRUCK MEAL:MIDWEST EXPO-MANNING PROJECT#: 032420 06/06/19 2.89 12/19 AP 04/29/19 0131191 US BANK MEAL:MIDWEST EXPO-MANNING COURTYARD BY MARRIOTT PROJECT#: 032420 451.94 451.94 .00 ACCOUNT TOTAL 261-7791-423.83-07 TRANSPORTATION&EDUCATION / REGISTRATIONS 06/13/19 2,195.00 12/19 AP 05/03/19 0000000 SMALL MARKET MEETINGS CONFERE 1996 SMALL MARKET MEETINGS CON 9/24-9/26/19 PROJECT#: 032423 .00 2,195.00 2,195.00 ACCOUNT TOTAL 261-7791-423.85-50 UTILITIES / COMMUNITY AWARENESS 06/13/19 12/19 AP 05/29/19 0000000 EXPERIENCE WATERLOO 231.13 NEW JOINT BACKDROP 40.00 06/06/19 1952 12/19 AP 05/14/19 0131191 EIGHT OVER EIGHTY WATERLOO CEDAR FALLS COUR 06/06/19 3.48 1952 12/19 AP 05/02/19 0131191 US BANK REFUND TAX SUPPLIES FOR AMAZON.COM AMZN.COM/BILL 267.65 271.13 3.48 ACCOUNT TOTAL

#### PAGE 39 ACCOUNT ACTIVITY LISTING PREPARED 06/13/2019, 12:04:54 ACCOUNTING PERIOD 11/2019 PROGRAM GM360L

CITY OF CEDAR FALLS GROUP PO ACCTG ----TRANSACTION----NBR NBR PER. CD DATE NUMBER DESCRIPTION DEBITS \_\_\_\_\_ POST DT ----FUND 261 TOURISM & VISITORS 261-7791-423.88-43 OUTSIDE AGENCIES / COMMUNITY BETTERMENT GRTS 06/13/19 12/19 AP 06/11/19 0000000 CEDAR FALLS COMMUNITY THEATRE 1,000.00 GRANT: FY19-WIRELESS MICS MICROPHONES 12/19 AP 06/11/19 0000000 BEAU'S BEAUTIFUL BLESSINGS IN 06/13/19 5,000.00 1996 GRANT: FY19-INCLUSIVE PLAY GROUND EQUIPMENT .. 00 6,000.00 6,000.00 ACCOUNT TOTAL 261-7791-423.92-01 STRUCTURE IMPROV & BLDGS / STRUCTURE IMPROV & BLDGS 12/19 AP 05/19/19 0000000 STEVE FORD LANDSCAPE ARCHITEC 06/13/19 2,400.00 ADDITION 3D RENDERING IN SEPT 2018 63.78 06/06/19 1952 12/19 AP 05/10/19 0131191 US BANK PLANTS FOR PATIO POTS WAL-MART #0753 · 00 2,463.78 2,463.78 ACCOUNT TOTAL 29,137.38 3.48 29,133.90 FUND TOTAL FUND 262 SENIOR SERVICES & COMM CT FUND 291 POLICE FORFEITURE FUND 291-5521-415.89-41 MISCELLANEOUS SERVICES / POLICE EQUIPMENT 06/13/19 12/19 AP 05/14/19 0000000 MIDWEST DEFENSE SOLUTIONS, LL 2,860.00 1988 50% REIMBURSED BY GRANT 8 BALLISTIC VESTS 06/06/19 1,049.00 US BANK 1952 12/19 AP 05/01/19 0131191 CHALLENGE COINS LOGOTAGS 06/06/19 1.500.00 12/19 AP 04/29/19 0131191 US BANK 1952 CHALLENGE COINS LOGOTAGS .00 5,409.00 5.409.00 ACCOUNT TOTAL .00 5,409.00 5,409.00 FUND TOTAL FUND 292 POLICE RETIREMENT FUND FUND 293 FIRE RETIREMENT FUND FUND 294 LIBRARY RESERVE FUND 295 SOFTBALL PLAYER CAPITAL FUND 296 GOLF CAPITAL FUND 297 REC FACILITIES CAPITAL FUND 298 HEARST CAPITAL 298-7780-423.89-39 MISCELLANEOUS SERVICES / ITEMS PURCHASED-DONATIONS 06/13/19 12/19 AP 05/29/19 0000000 KAREN'S PRINT-RITE 77.00 1993 POSTCARDS-FRIENDS ANN.MTG 95.76 06/06/19 12/19 AP 05/09/19 0131191 US BANK 1952 CHOCOLATERIE STAM CEDAR F CHOCOLATES FOR RECEPTION 172.76 .00 172.76

ACCOUNT TOTAL

# PREPARED 06/13/2019, 12:04:54 ACCOUNT ACTIVITY LISTING PAGE 40 PROGRAM GM360L ACCOUNTING PERIOD 11/2019

ROUP PO		TRA	NSACTION				CURRENT
NBR NBR	PER.	CD DAT	E NUMBER	DESCRIPTION	DEBITS	CREDITS	BALANCE POST DT
JND 298 HE	ARST CAL		UND TOTAL		172.76	· 00	172.76
JND 311 DE							
JND 402 WA		PARK FUN	D				
JND 404 FE				DOG / DIWOVE DENOITETONS			
				DGS / BUYOUT DEMOLITIONS	425.00		06/13/19
1929			19 0000000	RALLY APPRAISAL, LLC	425.00		00/15/15
			BUYOUT	APPRAISAL-1824 COTTAGE RW			
PROJECT#:		3198	10 0000000	RALLY APPRAISAL, LLC	375.00		06/13/19
1929			19 0000000	APPRAISAL-121 HOWE ST	373.00		00, -0,
DDO TEGM#			BUYOUT	AFFRAISAD-121 NOWE 51			
PROJECT#: 1929		3198	19 0000000	RALLY APPRAISAL, LLC	375.00		06/13/19
1323		19 FLOOD		APPRAISAL-215 MCKINLEY ST	•		
PROJECT#:		3198	B01001	HIIMIDIII 215 MULLIIII 67			
1929			19 0000000	RALLY APPRAISAL, LLC	375.00		06/13/19
1323		19 FLOOD		APPRAISAL-421 LINCOLN ST			
PROJECT#:		3198	501001				
1929			19 0000000	RALLY APPRAISAL, LLC	375.00		06/13/19
1,2,		19 FLOOD		APPRAISAL-627 CLAIR ST			
PROJECT#:		3198					
1929			19 0000000	RALLY APPRAISAL, LLC	375.00		06/13/19
		19 FLOOD		APPRAISAL-628 LONGVIEW ST			
PROJECT#:	02	3198					
1929		AP 05/28/	19 0000000	RALLY APPRAISAL, LLC	375.00		06/13/19
	3198-20	19 FLOOD	BUYOUT	APPRAISAL-705 CLAIR ST			
PROJECT#:	02	3198					
1929	12/19	AP 05/28/	19 0000000	RALLY APPRAISAL, LLC	375.00		06/13/19
	3198-20	19 FLOOD	BUYOUT	APPRAISAL-1027 CLAIR ST			
PROJECT#:		3198					06/12/12
1929	12/19	AP 05/28/	19 0000000	RALLY APPRAISAL, LLC	375.00		06/13/19
	3198-20	19 <b>FLOOD</b>	BUYOUT	APPRAISAL-2027 CENTER ST			
PROJECT#:					405.00		06/13/19
1929			19 0000000	RALLY APPRAISAL, LLC	425.00		06/13/13
		19 FLOOD	BUYOUT	APPRAISAL-2126W.LONE TREE			
PROJECT#:					425.00		06/13/19
1929			19 0000000	RALLY APPRAISAL, LLC	425,00		00/13/13
		19 FLOOD	BOACO.T.	APPRAISAL-824 COTTAGE ROW			
PROJECT#:		3198	10 000000	DALLY ADDDATENT. I.C.	425.00		06/13/19
1929			19 0000000	RALLY APPRAISAL, LLC APPRAISAL-1020 COTTAGE RW	423.00		00, 25,
DD0 75 65 #		19 FLOOD	B01001	APPRAISAB-1020 COTTAGE KW			
PROJECT#: 1929		23198	19 0000000	RALLY APPRAISAL, LLC	600.00		06/13/19
1929				APPRAISAL-1618 N COTTAGE	000.50		,,
DBO.TECM#.		3198	BUYOUT	AFFRAIDALI-1010 N COTTAGE			
PROJECT#: 1929			19 0000000	RALLY APPRAISAL, LLC	425.00		06/13/19
エガムブ			BUYOUT	APPRAISAL-1218 COTTAGE RW	223.00		,,
PROJECT#:		3198	POIOOI	AFFRAIDAD-1210 COTTAGE NO			
PROJECT#:			19 0000000	RALLY APPRAISAL, LLC	425.00		06/13/19
	12/13	AF 03/24/	12 0000000	TANDEL TO FIRST DESIGNATION OF THE PARTY OF			

#### PREPARED 06/13/2019, 12:04:54 ACCOUNT ACTIVITY LISTING PAGE 41 PROGRAM GM360L ACCOUNTING PERIOD 11/2019

CITY OF CEDAR FALLS GROUP PO ACCTG ----TRANSACTION----CREDITS NBR NBR PER. CD DATE NUMBER DESCRIPTION DEBITS POST DT ----FUND 404 FEMA 404-1220-431.92-37 STRUCTURE IMPROV & BLDGS / BUYOUT DEMOLITIONS continued 3198-2019 FLOOD BUYOUT APPRSL-2504-2506 COTTAGE PROJECT#: 023198 ACCOUNT TOTAL 6,150.00 .00 6,150.00 6,150.00 6,150.00 .00 FUND TOTAL FUND 405 FLOOD RESERVE FUND FUND 407 VISION IOWA PROJECT FUND 408 STREET IMPROVEMENT FUND 408-1240-431.92-63 STRUCTURE IMPROV & BLDGS / UNIV AVE RECONSTRUCTION 06/13/19 66.00 12/19 AP 05/29/19 0000000 AHLERS AND COONEY, P.C. 1929 LAND ACQST/EMINENT DOMAIN 3114-UNIV.AVE.RECON.PH.II PROJECT#: 023114 06/13/19 12/19 AP 05/29/19 0000000 AHLERS AND COONEY, P.C. 110.00 1929 3114-UNIV.AVE.RECON.PH.II JAMES LOWN PROP. V. CITY PROJECT#: 023114 176.00 .00 ACCOUNT TOTAL 176.00 .00 176.00 176.00 FUND TOTAL FUND 430 2004 TIF BOND 430-1220-431.91-10 LAND / INDUSTRIAL PARK LAND ACQ 12/19 AP 06/06/19 0000000 BLACK HAWK CO.ABSTRACT 06/13/19 100.00 N CF INDUSTRIAL P. I ADD. 2 BASE ABSTRACTS .00 100.00 100.00 ACCOUNT TOTAL 430-1220-431.97-79 TIF BOND PROJECTS / RIDGEWAY AVE RECONSTRUCT 06/06/19 12/19 AP 05/03/19 0131191 US BANK 180.00 IA DNR FEES AND PAYMENTS DNR FEES/PAYMENTS PROJECT#: 023172 .00 180.00 ACCOUNT TOTAL 180.00 430-1220-431.97-83 TIF BOND PROJECTS / TIF LEGAL FEES 06/13/19 1929 12/19 AP 05/29/19 0000000 AHLERS AND COONEY, P.C. 5,632.00 LGL:ANNEXATION REPRESENT. 4/23/19-5/17/19 12/19 AP 04/29/19 0000000 AHLERS AND COONEY, P.C. 264.00 06/13/19 1929 TIGIL: ANNEXATION REPRESENT. 4/17/19-4/19/19 .00 5,896.00 5,896.00 ACCOUNT TOTAL

# PREPARED 06/13/2019, 12:04:54 ACCOUNT ACTIVITY LISTING PAGE 42 PROGRAM GM360L ACCOUNTING PERIOD 11/2019

CITY OF CEDAR FALLS			
GROUP PO ACCTGTRANSACTION NBR NBR PER. CD DATE NUMBER DESCRIPTION	DEBITS		CURRENT BALANCE
FUND 430 2004 TIF BOND FUND TOTAL	6,176.00	400	6,176.00
TVDD 421 0014 DOVD			
FUND 431 2014 BOND FUND 432 2003 BOND			
FUND 433 2001 TIF			
FUND 434 2000 BOND FUND 435 1999 TIF			
FUND 436 2012 BOND			
436-1220-431.94-83 CAPITAL PROJECTS / WEST 1ST STREET	110.00		06/13/19
1929 12/19 AP 05/29/19 0000000 AHLERS AND COONEY, P.C. 3118-W.1ST ST. RECONST. LGL:CONDEMNATIONS	110.00		00/20/-5
PROJECT#: 023118			05/12/10
1929 12/19 AP 05/25/19 0000000 CEDAR FALLS UTILITIES 3118-W.1ST ST. RECONST. 810 W 1ST	10.20		06/13/19
PROJECT#: 023118			
1929 12/19 AP 05/25/19 0000000 CEDAR FALLS UTILITIES	72.77		06/13/19
3118-W.1ST ST. RECONST. 706 W 1ST PROJECT#: 023118			
PROJECT#: 023118 1929 12/19 AP 05/25/19 0000000 CEDAR FALLS UTILITIES	13.09		06/13/19
3118-W.1ST ST. RECONST. 714 W 1ST			
PROJECT#: 023118 1929 12/19 AP 05/15/19 0000000 CEDAR FALLS UTILITIES	22.57		06/13/19
3118-W.1ST ST. RECONST. 714 W 1ST			, .
PROJECT#: 023118	07 064 41		06/13/19
1929 12/19 AP 05/14/19 0000000 SNYDER & ASSOCIATES, INC. 3118-W.1ST ST. RECONST. SERVICES THRU 04/30/19	87,964.41		06/13/19
PROJECT#: 023118			
·	88,193.04	.00	88,193.04
ACCOUNT TOTAL	88,193.04		88,193.04
436-1220-431.98-26 CAPITAL PROJECTS / DOWNTOWN LEVEE IMPROVEMNT 1929 12/19 AP 05/31/19 0000000 SNYDER & ASSOCIATES, INC.	17,007.89		06/13/19
1975-DOWNTN.LEVEE IMPROV. SERVICES THRU 04/30/19			
PROJECT#: 021975			
ACCOUNT TOTAL	17,007.89	00	17,007.89
FUND TOTAL	105,200.93	.00	105,200.93
FUND TOTAL	100,200.93		,

FUND 437 2018 BOND FUND 438 2006 BOND FUND

## PREPARED 06/13/2019, 12:04:54 ACCOUNT ACTIVITY LISTING PAGE 43 PROGRAM GM360L ACCOUNTING PERIOD 11/2019

PROGRAM GM CITY OF CED			ACCOUNTING PERIOD 11/201			
ROUP PO NBR NBR	ACCTGTRANSACTION PER. CD DATE NUMBER			CREDITS	CURRENT BALANCE POST DT	
FUND 439 20	08 BOND FUND					
	PITAL PROJECTS	IDDWODY CUDYETT CAMEDAC				
443-1220-4 1959	31.94-55 CAPITAL PROJECTS / N 12/19 AP 05/24/19 0000000 COLLEGE HILL CAMERA SWITC	KNIGHT TECHNOLOGY GROUP	3,789.45		06/13/19	
1952	12/19 AP 04/25/19 0131191 MENARDS CEDAR FALLS IA	US BANK	122.38		06/06/19	
1952	12/19 AP 04/25/19 0131191		91.25		06/06/19	
	ACCOUNT TOTAL		4,003.08	.00	4,003.08	
443-1220-4	31.98-40 CAPITAL PROJECTS / F				0.5 / 0.0 / 0.0	
1929	12/19 AP 06/10/19 0000000 3069-PUBLIC SAFETY BLDG.	STOREY KENWORTHY KEY CABINET	106.65		06/13/19	
PROJECT#: 1929	023069 12/19 AP 06/05/19 0000000 3069-PUBLIC SAFETY BLDG.	B & H PHOTO-VIDEO-PRO AUDIO 8 HEWLETT 600	6,728.00		06/13/19	
PROJECT#: 1929	023069 12/19 AP 05/31/19 0000000 3069-PUBLIC SAFETY BLDG.	INVISION ARCHITECTURE	8,427.34		06/13/19	
PROJECT#: 1929	023069 12/19 AP 05/29/19 0000000	MILLER FENCE CO., INC. FENCE & GATE-MATERIALS	35,795.11		06/13/19	
PROJECT#:	3069-PUBLIC SAFETY BLDG. 023069 12/19 AP 05/06/19 0131191		1,862.59		06/06/19	
PROJECT#:	AMAZON.COM*MZ3FC9RP0 AMZN	HARD DRIVES, MEMORY-MINIPC	2,002.37		11, 11,	
1929	12/19 AP 04/25/19 0000000 3069-PUBLIC SAFETY BLDG.	STRICTLY TECHNOLOGY, LLC (27) MINI PC'S	3,645.00		06/13/19	
PROJECT#: 1952	023069 12/19 AP 04/25/19 0131191 WPSG	US BANK HOSE LOADING TURNTABLE	1,255.56		06/06/19	
PROJECT#:	023069					
	ACCOUNT TOTAL		57,820.25	∷∗ 0 0	57,820.25	
443-1220-4	31.98-73 CAPITAL PROJECTS / I	NCLUSIVE PARK				
1970	12/19 AP 06/06/19 0000000 PLUMBING PARTS - PLACE TO	BUILDERS SELECT LLC PLAY PARK	8.99		06/13/19	
1970	12/19 AP 06/06/19 0000000 BATHROOM TRIM - PLACE TO	BUILDERS SELECT LLC PLAY PARK	465.46		06/13/19	
1970	12/19 AP 06/06/19 0000000 PLACE TO PLAY CONTRACTORS	PETERS CONSTRUCTION CORP. APP #2 062518	31,209.28		06/13/19	
PROJECT#: 1970	12/19 AP 06/05/19 0000000	O'DONNELL ACE HARDWARE	13.45		06/13/19	
1979	ELBOWS, PIPE 12/19 AP 06/05/19 0000000 PLACE TO PLAY MATERIALS	MCDONALD SUPPLY WATERLOO	200.95		06/13/19	

#### PREPARED 06/13/2019, 12:04:54 ACCOUNT ACTIVITY LISTING PAGE 44 PROGRAM GM360L ACCOUNTING PERIOD 11/2019

CITY OF CEDAR FALLS GROUP PO ACCTG ----TRANSACTION----CREDITS DEBITS NBR NBR PER. CD DATE NUMBER DESCRIPTION POST DT ----FUND 443 CAPITAL PROJECTS continued 443-1220-431.98-73 CAPITAL PROJECTS / INCLUSIVE PARK PROJECT#: 062518 06/13/19 6.47 12/19 AP 06/03/19 0000000 MENARDS-CEDAR FALLS 1979 PLACE TO PLAY BATHROOM MATERIALS PROJECT#: 062518 06/13/19 1,040.87 12/19 AP 06/03/19 0000000 TERRACON CONSULTANTS, INC. 1929 3156-PLACE TO PLAY PARK SERVICES THRU 05/25/19 PROJECT#: 023156 06/13/19 12/19 AP 05/31/19 0000000 BENTON'S READY MIX CONCRETE, 819.00 1970 CONCRETE - ALGONQUIN PROJECT#: 023156 06/13/19 12/19 AP 05/31/19 0000000 MCDONALD SUPPLY WATERLOO 388.39 1979 PLACE TO PLAY MATERIALS PROJECT#: 062518 06/13/19 137.46 12/19 AP 05/30/19 0000000 MENARDS-CEDAR FALLS 1954 PLUMBING PARTS-PLACE TO PLAY PARK 12/19 AP 05/30/19 0000000 MENARDS-CEDAR FALLS 5.00 06/13/19 1954 CONCRETE MIX 06/13/19 12/19 AP 05/30/19 0000000 UTILITY EQUIPMENT COMPANY 262.30 1970 SEWER PARTS - PLACE TO PLAY PARK 48.10 06/13/19 UTILITY EQUIPMENT COMPANY 1970 12/19 AP 05/30/19 0000000 PLAY PARK SEWER PARTS - PLACE TO 06/13/19 228.98 BLACK HAWK RENTAL 1970 12/19 AP 05/29/19 0000000 CORE DRILL FOR SEWER TAP PROJECT#: 023156 06/13/19 87.62 MCDONALD SUPPLY WATERLOO 1970 12/19 AP 05/29/19 0000000 PLACE TO PLAY PLUMBING PARTS 169.32 06/13/19 MCDONALD SUPPLY WATERLOO 1970 12/19 AP 05/29/19 0000000 PLUMBING PARTS RETURNED PLACE TO PLAY 207.63 06/13/19 STETSON BUILDING PRODUCTS LLC 1979 12/19 AP 05/29/19 0000000 EROSION SOCK - PLACE TO PLAY PARK 1,098.83 06/13/19 1970 12/19 AP 05/28/19 0000000 MCDONALD SUPPLY WATERLOO PLUMBING PARTS PLACE TO PLAY 06/13/19 10.14 1979 12/19 AP 05/22/19 0000000 O'DONNELL ACE HARDWARE BATHROOM MATERIALS PROJECT#: 062518 06/13/19 12/19 AP 05/21/19 0000000 ECHO GROUP, INC. 6.79 1970 ELECTRICAL PARTS-PLACE TO PLAY PARK 06/13/19 458.58 1954 12/19 AP 05/15/19 0000000 PLUMB SUPPLY COMPANY, LLC TO PLAY PARK O RING, FLUSH VALVE PLACE 06/13/19 12/19 AP 05/14/19 0000000 BENTON BUILDING CENTER 594.11 1954 SOFFIT PROJECT#: 062518 06/13/19 300.08 12/19 AP 05/14/19 0000000 PLUMB SUPPLY COMPANY, LLC 1954 WATER HEATER - PLACE TO PLAY PARK 37,598.48 169.32 37,429.16 ACCOUNT TOTAL 99,421.81 169.32 99,252.49 FUND TOTAL

# PREPARED 06/13/2019, 12:04:54 ACCOUNT ACTIVITY LISTING PAGE 45 PROGRAM GM360L ACCOUNTING PERIOD 11/2019

PROGRAM CITY OF	GM360L CEDAR FALLS				ACCOONT	ING FERIOD 11/201
GROUP NBR N		ACTION NUMBER	DESCRIPTION	DEBITS		CURRENT BALANCE POST DT
FUND 473	PARKADE RENOVATION SIDEWALK ASSESSMENT ECONOMIC DEVELOPMENT					
	5-432.89-03 MISCELLANE 12/19 AP 06/01/19	0000000	S / CFU-TIF PAYMENT CEDAR FALLS UTILITIES	500,000.00		06/13/19
1959	FY19-TIF 2ND 1/2 U	0000000	CEDAR FALLS UTILITIES	56,242.08		06/13/19
1959	FY19-TIF 2ND 1/2 D 12/19 AP 06/01/19 FY19-TIF 2ND 1/2 P	0000000	CEDAR FALLS UTILITIES PINNACLE PRAIRIE	73,721.46		06/13/19
	ACC	OUNT TOTAL		629,963.54	00	629,963.54
	FUN	D TOTAL		629,963.54	.00	629,963.54
FUND 541 FUND 544 FUND 545 545-775 1929	ECONOMIC DEVELOPMENT: 2018 STORM WATER BOND: 2008 SEWER BONDS: 2006 SEWER BONDS: 5-436.96-81 SEWER BOND 12/19 AP 05/24/19 3096-DRYRUN CREEK: CT#: 023096	PROJECTS /	DRY RUN CREEK SAN SEW IMP SNYDER & ASSOCIATES, INC. SERVICES THRU 04/30/19	2,891.50		06/13/19
	ACC	OUNT TOTAL		2,891.50	o(€ 0 0	2,891.50
	FUN	D TOTAL		2,891.50	ე• 00	2,891.50
FUND 547 FUND 548 FUND 549 FUND 550 FUND 551	SEWER IMPROVEMENT FUN SEWER RESERVE FUND 1997 SEWER BOND FUND 1992 SEWER BOND FUND 2000 SEWER BOND FUND REFUSE FUND 15-436.71-01 OFFICE SUP 12/19 AP 05/06/19 PENS	PLIES / OFFI		14.80		06/13/19
	ACC	OUNT TOTAL		14.80	00	14.80
551-777 1957	75-436.72-19 OPERATING 12/19 AP 05/15/19 PRINTING - ENVELOP	0000000	PRINTING PARKADE PRINTER, INC.	63.18		06/13/19
1957	12/19 AP 05/13/19 PRINTING - LETTERH		PARKADE PRINTER, INC.	58.49		06/13/19
1957	12/19 AP 05/09/19	0000000	PARKADE PRINTER, INC.	22.17		06/13/19

#### PREPARED 06/13/2019, 12:04:54 ACCOUNT ACTIVITY LISTING PAGE 46 PROGRAM GM360L ACCOUNTING PERIOD 11/2019

CITY OF CEDAR FALLS GROUP PO ACCTG ----TRANSACTION----CREDITS DEBITS NBR NBR PER. CD DATE NUMBER DESCRIPTION POST DT ----FUND 551 REFUSE FUND continued 551-7775-436.72-19 OPERATING SUPPLIES / PRINTING PRINTING-PAYABLE TO TAGS 143.84 143.84 ACCOUNT TOTAL 551-7785-436.71-01 OFFICE SUPPLIES / OFFICE SUPPLIES 12/19 AP 05/06/19 0000000 STOREY KENWORTHY 06/13/19 57.22 1970 ROLL TAPE-CR CARD MACHINE 57,22 ACCOUNT TOTAL 57.22 . 00 551-7785-436.72-16 OPERATING SUPPLIES / TOOLS 06/13/19 1957 12/19 AP 05/20/19 0000000 SUPERIOR WELDING SUPPLY 72.26 WALKING FLOOR TRAILER SUPPLIES 72.26 72.26 .00 ACCOUNT TOTAL 551-7785-436.72-54 OPERATING SUPPLIES / BUILDING SUPPLIES 06/13/19 12/19 AP 05/31/19 0000000 CULLIGAN WATER CONDITIONING 13.00 1957 BOTTLED WATER TRANS STA 7.50 06/13/19 12/19 AP 04/30/19 0000000 CULLIGAN WATER CONDITIONING 1957 CREDIT-BOTTLE DEPOSIT 5.50 13.00 7.50 ACCOUNT TOTAL 551-7785-436.72-60 OPERATING SUPPLIES / SAFETY SUPPLIES 06/13/19 12/19 AP 06/04/19 0000000 THOMPSON SHOES 160.00 1959 SAFETY SHOES-M RAVN P.O. 56368 160.00 .00 160.00 ACCOUNT TOTAL 551-7785-436.73-01 OTHER SUPPLIES / REPAIR & MAINT. SUPPLIES 16.29 06/13/19 1989 12/19 AP 06/06/19 0000000 MENARDS-CEDAR FALLS MAILBOX REPAIR 06/13/19 12/19 AP 05/31/19 0000000 MENARDS-CEDAR FALLS 60.71 1970 CLEANING SUPPLIES-PAPER TOWEL - TRANS STA 12/19 AP 05/23/19 0000000 O'DONNELL ACE HARDWARE 15.38 06/13/19 1957 LIGHT BULBS - TRANS STA 06/13/19 12/19 AP 05/21/19 0000000 91.96 1957 MENARDS-CEDAR FALLS DUMPSTER WHEELS 12/19 AP 05/21/19 0000000 MENARDS-CEDAR FALLS 3.98 06/13/19 1957 CONCRETE MIX 06/13/19 12/19 AP 05/20/19 0000000 MENARDS-CEDAR FALLS 28.07 1957 SCREWS, FILTER BAGS, WEB CARTRIDGE .00 216.39 216.39 ACCOUNT TOTAL

PREPARED 06/13/2019, 12:04:54	ACCOUNT ACTIVITY LISTING	PAGE 47
		ACCOUNTING PERIOD 11/2019
PROGRAM GM360L		ACCOUNTING PERIOD 11/2015

	EDAR FALLS				CURRENT
GROUP PO NBR NB	R PER. CD DATE NUMBER	DESCRIPTION	DEBITS		
					FODI DI
	REFUSE FUND -436.73-05 OTHER SUPPLIES / OPER	ATING POLLIDMENT			
1979	12/19 AP 05/30/19 0000000		896.00		06/13/19
	ACCOUNT TOTAL		896.00	. 00	896.00
551-7785 1952	-436.86-36 REPAIR & MAINTENANCE 12/19 AP 05/02/19 0131191 FARM & FLT OF CEDAR FLS	US BANK	16.78		06/06/19
	ACCOUNT TOTAL		16.78	00	16.78
	-436.87-02 RENTALS / MATERIAL DI		2.254.00		06/13/19
1979	12/19 AP 06/07/19 0000000 APPLIANCE RECYCLING	WEIKERT IRON AND METAL	2,254.00		
1954	12/19 AP 05/31/19 0000000	MIDWEST ELECTRONIC RECOVERY	684.30		06/13/19
1954	ELECTRONICS RECYCLING 12/19 AP 05/25/19 0000000 TIRE RECYCLING	LIBERTY TIRE RECYCLING, LLC	268.68		06/13/19
1957	12/19 AP 05/22/19 0000000 ELECTRONICS RECYCLING	MIDWEST ELECTRONIC RECOVERY	688.35		06/13/19
	ACCOUNT TOTAL		3,895.33	: <sub>4</sub> 0 0	3,895.33
	-436.93-01 EQUIPMENT / EQUIPMENT		200.00		06/13/19
1954	12/19 AP 05/30/19 0000000 UNDERCOATING ON #301	PRO-LINER	200.00		
1957	12/19 AP 05/30/19 0000000 AUTOMATED TRUCK BODY	KILBURG EQUIPMENT LLC GOES WITH FA PW03184	109,158.00		06/13/19
	ACCOUNT TOTAL		109,358.00	. 00	109,358.00
	FUND TOTAL		114,843.62	7.50	114,836.12
	SEWER RENTAL FUND				
552-2265 1959	-436.71-01 OFFICE SUPPLIES / OFF 12/19 AP 05/15/19 0000000	STOREY KENWORTHY	3.57		06/13/19
1959	COPY PAPER 12/19 AP 05/01/19 0000000 COPY PAPER	STOREY KENWORTHY	3.57		06/13/19
	ACCOUNT TOTAL		7.14	.00	7.14

552-2265-436.72-19 OPERATING SUPPLIES / PRINTING

#### PREPARED 06/13/2019, 12:04:54 ACCOUNT ACTIVITY LISTING PAGE 48 PROGRAM GM360L ACCOUNTING PERIOD 11/2019

CITY OF CEDAR FALLS GROUP PO ACCTG ----TRANSACTION----DEBITS NBR NBR PER. CD DATE NUMBER DESCRIPTION POST DT ----FUND 552 SEWER RENTAL FUND continued 552-2265-436.72-19 OPERATING SUPPLIES / PRINTING 06/13/19 12/19 AP 06/03/19 0000000 PARKADE PRINTER, INC. 81.86 PRINTING-ENVELOPES ::\* 00 81.86 81.86 ACCOUNT TOTAL 552-2265-436.72-26 OPERATING SUPPLIES / TESTING & LAB 06/13/19 12/19 AP 05/23/19 0000000 MIDLAND SCIENTIFIC, INC. 185.88 LAB SUPPLIES 185.88 .00 185.88 ACCOUNT TOTAL 552-2265-436.72-60 OPERATING SUPPLIES / SAFETY SUPPLIES 06/13/19 144.50 12/19 AP 06/04/19 0000000 THOMPSON SHOES SAFETY SHOES-C ROBINSON P.O. 56359 06/13/19 1974 12/19 AP 06/03/19 0000000 CINTAS FIRST AID & SAFETY 131.97 FIRST AID SUPPLIES · 00 276.47 276.47 ACCOUNT TOTAL 552-2265-436.73-05 OTHER SUPPLIES / OPERATING EQUIPMENT 06/13/19 23.99 12/19 AP 06/05/19 0000000 O'DONNELL ACE HARDWARE 1974 WEEDEATER LINE 06/13/19 12/19 AP 05/31/19 0000000 JOHNSTONE SUPPLY OF WATERLOO 188.19 1974 VENT MOTOR-PRIMARY 72.35 06/13/19 CRESCENT ELECTRIC 12/19 AP 05/30/19 0000000 1974 ELECTRICAL SUPPLIES-2NDST 815,49 06/13/19 JOHNSTONE SUPPLY OF WATERLOO 1974 12/19 AP 05/29/19 0000000 VENT MOTOR ASSEMBLY-RAW 06/13/19 CAMPBELL SUPPLY WATERLOO 150.85 1974 12/19 AP 05/28/19 0000000 SQUEEGEE, BROOM, GLASSES 12/19 AP 05/28/19 0000000 JOHNSTONE SUPPLY OF WATERLOO 66.30 06/13/19 1974 VENT SCREEN 61.99 06/13/19 O'DONNELL ACE HARDWARE 1974 12/19 AP 05/28/19 0000000 EXTENSION CORD 06/13/19 12/19 AP 05/24/19 0000000 JOHNSTONE SUPPLY OF WATERLOO 142.29 1974 VENT MOTOR-PRIMARY 06/13/19 WBC MECHANICAL, INC. 48.95 1974 12/19 AP 05/24/19 0000000 STEM TEMP GAUGE-HEAT EXCH 06/13/19 57.93 1974 12/19 AP 05/14/19 0000000 CRESCENT ELECTRIC PANEL FRONT-2ND ST .00 1,628.33 1,628.33 ACCOUNT TOTAL 552-2265-436.73-36 OTHER SUPPLIES / SAN LIFT STATION SUPP. 179.99 06/13/19 1974 12/19 AP 06/06/19 0000000 MENARDS-CEDAR FALLS

#### PREPARED 06/13/2019, 12:04:54 ACCOUNT ACTIVITY LISTING PAGE 49 PROGRAM GM360L ACCOUNTING PERIOD 11/2019

CITY OF CEDAR FALLS GROUP PO ACCTG ----TRANSACTION----NBR NBR PER. CD DATE NUMBER DESCRIPTION DEBITS \_\_\_\_\_\_ POST DT ----FUND 552 SEWER RENTAL FUND continued 552-2265-436.73-36 OTHER SUPPLIES / SAN. LIFT STATION SUPP. DEHUMIDIFIER-LIFT STATION ...00 179.99 ACCOUNT TOTAL 179.99 552-2265-436.86-12 REPAIR & MAINTENANCE / TOWELS 06/13/19 12.30 12/19 AP 06/05/19 0000000 ARAMARK 1974 FLOOR MATS/MOPS-WATER REC ...00 12.30 12.30 ACCOUNT TOTAL 552-7755-436.71-01 OFFICE SUPPLIES / OFFICE SUPPLIES 06/13/19 .76 12/19 AP 05/09/19 0000000 STOREY KENWORTHY HANGING FOLDERS & TABS 12/19 AP 05/01/19 0000000 STOREY KENWORTHY 06/13/19 .86 1929 STENO PADS, PENS, POST-ITS 1.62 .00 1.62 ACCOUNT TOTAL 552-7755-436.72-16 OPERATING SUPPLIES / TOOLS 06/13/19 12/19 AP 05/23/19 0000000 GIERKE-ROBINSON COMPANY, INC. 140.58 1957 LUTE BLADE, HANDLE 140.58 . 00 140.58 ACCOUNT TOTAL 552-7755-436.73-06 OTHER SUPPLIES / BUILDING REPAIR 06/13/19 18.37 12/19 AP 06/07/19 0000000 O'DONNELL ACE HARDWARE 1989 COUPLERS. TAPE 12/19 AP 05/09/19 0000000 BENTON'S READY MIX CONCRETE, 06/13/19 1,988.25 1957 CONCRETE - 1500 BLUFF ST 12/19 AP 05/01/19 0000000 BENTON'S READY MIX CONCRETE, 06/13/19 1,192.50 1957 CONCRETE - 1500 BLUFF ST 3,199.12 3,199.12 .00 ACCOUNT TOTAL 552-7755-436.73-27 OTHER SUPPLIES / IOWA ONE CALL 06/13/19 12/19 AP 05/20/19 0000000 IOWA ONE CALL 499.50 1970 IA ONE CALLS FOR MAY 2019 499.50 .00 499.50 ACCOUNT TOTAL 552-7755-436.86-12 REPAIR & MAINTENANCE / TOWELS 06/13/19 12/19 AP 06/05/19 0000000 ARAMARK 13.28 1974 FLOOR MATS/MOPS-SEWER

#### PREPARED 06/13/2019, 12:04:54 ACCOUNT ACTIVITY LISTING PAGE 50 ACCOUNTING PERIOD 11/2019

PROGRAM GM360L

FUND TOTAL

CITY OF CEDAR FALLS GROUP PO ACCTG ----TRANSACTION----NBR NBR PER. CD DATE NUMBER DESCRIPTION DEBITS POST DT ----FUND 552 SEWER RENTAL FUND 552-7755-436.86-12 REPAIR & MAINTENANCE / TOWELS continued 13.28 .00 13.28 ACCOUNT TOTAL 6,226.07 6,226.07 . 00 FUND TOTAL FUND 553 2004 SEWER BOND FUND 555 STORM WATER UTILITY 555-2230-432.86-01 REPAIR & MAINTENANCE / REPAIR & MAINTENANCE 06/13/19 35.94 12/19 AP 06/07/19 0000000 O'DONNELL ACE HARDWARE CONCRETE FOR COLORING TILES 12/19 AP 06/06/19 0000000 BUILDERS SELECT LLC 06/13/19 28.49 1979 LUMBER FOR BOX REBUILD 47.99 06/13/19 12/19 AP 06/05/19 0000000 BUILDERS SELECT LLC 1979 LUMBER FOR BOX REBUILD 06/13/19 12/19 AP 05/31/19 0000000 O'DONNELL ACE HARDWARE 35.68 1954 CATCH BASIN SUPPLIES 317.25 06/13/19 BENTON'S READY MIX CONCRETE, 1970 12/19 AP 05/30/19 0000000 STORMWATER INTAKE CONCRETE -826 LINCOLN 06/13/19 112.56 MENARDS-CEDAR FALLS 12/19 AP 05/29/19 0000000 1954 LUMBER FOR CATCH BASINS 06/13/19 BENTON'S READY MIX CONCRETE, 162.00 12/19 AP 05/29/19 0000000 1970 STORMWATER INTAKE CONCRET 826 LINCOLN 423.00 06/13/19 BENTON'S READY MIX CONCRETE, 1970 12/19 AP 05/28/19 0000000 STORMWATER INTAKE CONCRET 3205 W 12TH 243.00 06/13/19 BENTON'S READY MIX CONCRETE, 1954 12/19 AP 05/22/19 0000000 ST CONCRETE -CB 826 LINCOLN . 00 1,405.91 1.405.91 ACCOUNT TOTAL 555-2230-432.92-01 STRUCTURE IMPROV & BLDGS / STRUCTURE IMPROV & BLDGS 12/19 AP 06/03/19 0000000 ROBINSON ENGINEERING COMPANY 06/13/19 2,483.06 3191-ACE PLACE SUBWTRSHD. ASSESSMENT-THRU 05/31/19 PROJECT#: 023191 12/19 AP 05/30/19 0000000 ROBINSON ENGINEERING COMPANY 06/13/19 842.00 3157-CSTL.HILS.SUBWTRSHD. ASSESSMENT-THRU 05/30/19 PROJECT#: 023157 3,325.06 .00 3,325.06 ACCOUNT TOTAL

4,730,97

.00

4,730.97

### PREPARED 06/13/2019, 12:04:54 ACCOUNT ACTIVITY LISTING PAGE 51 PROGRAM GM360L ACCOUNTING PERIOD 11/2019

CITY C	OF CEDAR FALLS				
GROUP NBR			DEBITS	CREDITS	CURRENT BALANCE POST DT
בוווום ב	70 SEWER ASSESSMENT				
FUND 6	06 DATA PROCESSING FUND				
606-1 1959	12, 13 11 00, 12, 13 000000	STOREY KENWORTHY	3.57		06/13/19
1952	COPY PAPER 12/19 AP 05/01/19 0131191 AMZN MKTP US*MZ7R426M2		265.05		06/06/19
1959	12/19 AP 05/01/19 0000000 COPY PAPER		3.57		06/13/19
	ACCOUNT TOTAL		272.19	. 00	272.19
606-1	.078-441.72-01 OPERATING SUPPLIES /				
1952	12/19 AP 05/17/19 0131191 STK*BIGSTOCKPHOTO.COM	US BANK ONLINE IMAGE SUBSCRIPTION	99.00		06/06/19
1952	12/19 AP 05/13/19 0131191 AMAZON.COM*MN5RS2EK1 AMZN		30,94		06/06/19
1952	12/19 AP 05/13/19 0131191 MONOTYPE GMBH	US BANK FONTS FOR HEARST CENTER	66.50		06/06/19
1952	12/19 AP 05/07/19 0131191 AMZN MKTP US*MN8Z42LR1	US BANK RECEIPT PAPER	79.16		06/06/19
	ACCOUNT TOTAL		275.60	00	275.60
606-1 1953	078-441.81-43 PROFESSIONAL SERVICE 12/19 AP 05/13/19 0131191 INTUIT *QUICKBOOKS		60.00		06/06/19
	ACCOUNT TOTAL		60.00	.00	60.00
606-1 1952	078-441.86-01 REPAIR & MAINTENANCE 12/19 AP 05/15/19 0131191 MONOPRICE		12.11		06/06/19
	ACCOUNT TOTAL		12.11	.00	12.11
606-1 1952	078-441.86-10 REPAIR & MAINTENANCE 12/19 AP 04/30/19 0131191 RISEVISION		199.00		06/06/19
	ACCOUNT TOTAL		199.00	00	199.00
	1078-441.93-01 EQUIPMENT / EQUIPMEN				06/12/22
1959	12/19 AP 06/07/19 0000000 QUARTERLY PARCEL UPDATES	AERIAL DATA	85.00		06/13/19
1959		B & H PHOTO-VIDEO-PRO AUDIO	17,661.00		06/13/19

# PREPARED 06/13/2019, 12:04:54 ACCOUNT ACTIVITY LISTING PAGE 52 PROGRAM GM360L CITY OF CEDAR FALLS PAGE 52 ACCOUNTING PERIOD 11/2019

ROUP PO NBR NBR	PER. CD DATE NUMBER	DESCRIPTION	DEBITS	CREDITS	CURRENT BALANCE
	ATA PROCESSING FUND 141.93-01 EQUIPMENT / EQUIPMENT		continued		
1959	21-WINDOWS 10 PC'S 12/19 AP 05/31/19 0000000 PHONES		19,179.14		06/13/19
1959	12/19 AP 05/30/19 0000000 COPIERS, PRINTERS, SCANNERS	ADVANCED SYSTEMS INC.	66,626.00		06/13/19
1959	12/19 AP 05/29/19 0000000 PHONES	MARCO TECHNOLOGIES LLC NW7128	48,266.29		06/13/19
1952	12/19 AP 04/25/19 0131191 AMZN MKTP US*MZ0E94QX1 AM	US BANK MINI PC-REC CTR CHECK IN	219.99		06/06/19
1952	12/19 AP 04/24/19 0131191 AMZN MKTP US*MZ0IZ5550 AM	US BANK ADAPTERS	33.95		06/06/19
	ACCOUNT TOTAL		152,071.37	at 00	152,071.37
	FUND TOTAL		152,890.27	.00	152,890.27
UND 685 VI 685-7798-4	EALTH INSURANCE - FIRE EHICLE MAINTENANCE FUND 446.71-01 OFFICE SUPPLIES / OFF 12/19 AP 05/13/19 0000000 TAPE CARTRIDGE		31.98		06/13/19
JND 685 VI 685-7798-4	EHICLE MAINTENANCE FUND 446.71-01 OFFICE SUPPLIES / OFF 12/19 AP 05/13/19 0000000		31.98	;• 00	06/13/19
JND 685 VE 685-7798-4 1970	EHICLE MAINTENANCE FUND 446.71-01 OFFICE SUPPLIES / OFF 12/19 AP 05/13/19 0000000 TAPE CARTRIDGE  ACCOUNT TOTAL 446.72-05 OPERATING SUPPLIES /	STOREY KENWORTHY  GAS & OIL		;a 00	31.98
UND 685 VE 685-7798-4	EHICLE MAINTENANCE FUND 446.71-01 OFFICE SUPPLIES / OFF 12/19 AP 05/13/19 0000000 TAPE CARTRIDGE  ACCOUNT TOTAL 446.72-05 OPERATING SUPPLIES / 12/19 AP 05/24/19 0000000	STOREY KENWORTHY  GAS & OIL	31.98	. 00	
UND 685 VE 685-7798-4	EHICLE MAINTENANCE FUND 446.71-01 OFFICE SUPPLIES / OFF 12/19 AP 05/13/19 0000000 TAPE CARTRIDGE  ACCOUNT TOTAL 446.72-05 OPERATING SUPPLIES / 12/19 AP 05/24/19 000000 DIESEL FUEL 2200 TECH.  ACCOUNT TOTAL 446.72-60 OPERATING SUPPLIES /	STOREY KENWORTHY  GAS & OIL HARTLAND FUEL PRODUCTS, LLC  SAFETY SUPPLIES	31.98 15,300.27 15,300.27		31.98 06/13/19 15,300.27
UND 685 VE 685-7798-4 1970 685-7798-4 1954 685-7798-4	EHICLE MAINTENANCE FUND 446.72-01 OFFICE SUPPLIES / OFF 12/19 AP 05/13/19 0000000 TAPE CARTRIDGE  ACCOUNT TOTAL 446.72-05 OPERATING SUPPLIES / 12/19 AP 05/24/19 0000000 DIESEL FUEL 2200 TECH.  ACCOUNT TOTAL 446.72-60 OPERATING SUPPLIES / 12/19 AP 06/04/19 0000000 SAFETY SHOES-K KRAMER	GAS & OIL HARTLAND FUEL PRODUCTS, LLC  SAFETY SUPPLIES THOMPSON SHOES P.O. 56371	31.98 15,300.27 15,300.27		31.98
UND 685 VE 685-7798-4 1970 685-7798-4 1954 685-7798-4	EHICLE MAINTENANCE FUND 446.71-01 OFFICE SUPPLIES / OFF 12/19 AP 05/13/19 0000000 TAPE CARTRIDGE  ACCOUNT TOTAL 446.72-05 OPERATING SUPPLIES / 12/19 AP 05/24/19 0000000 DIESEL FUEL 2200 TECH.  ACCOUNT TOTAL 446.72-60 OPERATING SUPPLIES / 12/19 AP 06/04/19 0000000 SAFETY SHOES-K KRAMER 12/19 AP 06/04/19 0000000	GAS & OIL HARTLAND FUEL PRODUCTS, LLC  SAFETY SUPPLIES THOMPSON SHOES P.O. 56371	31.98 15,300.27 15,300.27		31.98 06/13/19 15,300.27 06/13/19
UND 685 VE 685-7798-4	EHICLE MAINTENANCE FUND 446.71-01 OFFICE SUPPLIES / OFF 12/19 AP 05/13/19 0000000 TAPE CARTRIDGE  ACCOUNT TOTAL 446.72-05 OPERATING SUPPLIES / 12/19 AP 05/24/19 0000000 DIESEL FUEL 2200 TECH.  ACCOUNT TOTAL 446.72-60 OPERATING SUPPLIES / 12/19 AP 06/04/19 0000000 SAFETY SHOES-K KRAMER 12/19 AP 06/04/19 0000000	GAS & OIL HARTLAND FUEL PRODUCTS, LLC  SAFETY SUPPLIES THOMPSON SHOES P.O. 56371 THOMPSON SHOES	31.98 15,300.27 15,300.27		31.98 06/13/19 15,300.27 06/13/19
UND 685 VE 685-7798-4 1970 685-7798-4 685-7798-4 1959 1959	EHICLE MAINTENANCE FUND 446.71-01 OFFICE SUPPLIES / OFF 12/19 AP 05/13/19 0000000  TAPE CARTRIDGE  ACCOUNT TOTAL  446.72-05 OPERATING SUPPLIES / 12/19 AP 05/24/19 0000000 DIESEL FUEL 2200 TECH.  ACCOUNT TOTAL  446.72-60 OPERATING SUPPLIES / 12/19 AP 06/04/19 0000000 SAFETY SHOES-K KRAMER 12/19 AP 06/04/19 0000000 SAFETY SHOES-J FORTUNE	GAS & OIL HARTLAND FUEL PRODUCTS, LLC  SAFETY SUPPLIES THOMPSON SHOES P.O. 56371 THOMPSON SHOES P.O. 56379	31.98 15,300.27 15,300.27 160.00	. 00	31.98 06/13/19 15,300.27 06/13/19

#### ACCOUNT ACTIVITY LISTING PAGE 53 ACCOUNTING PERIOD 11/2019

PREPARED 06/13/2019, 12:04:54 PROGRAM GM360L CITY OF CEDAR FALLS

GROUP PO	ACCTGTRANSACTION				CURRENT
NBR NBR	PER. CD DATE NUMBER	DESCRIPTION	DEBITS	CREDITS	BALANCE POST DT
	EHICLE MAINTENANCE FUND 446.73-04 OTHER SUPPLIES / VEHI	CLE SUDDITES	continued		
685-7798-	REPLACED GLASS #289	CUE SOPPUIES	Continued		
1954	12/19 AP 05/20/19 0000000	POLK'S LOCK SERVICE, INC.	25.00		06/13/19
1954	SPARE KEY #510 12/19 AP 05/17/19 0000000 RUST RELEASING SPRAY	CONTINENTAL RESEARCH CORP.	219.92		06/13/19
1988	12/19 AP 05/17/19 0000000 HDMI CABLES-NEW PD18	WATCHGUARD VIDEO	57.00		06/13/19
1954	12/19 AP 05/16/19 0000000	LAWSON PRODUCTS, INC.	894.12		06/13/19
1999	SCREWS,DRILL BITS,WASHERS 11/19 AP 05/07/19 0131052 ACCOUNT CORRECTION	SAFETY LATCH KIT, FUSES TOYNE, INC. SHELF NUTS FD#501		80.27	06/11/19
			1,319.51	80.27	1.239.24
	ACCOUNT TOTAL		1,319.51	80.27	1,239.24
685-7798-	446.86-04 REPAIR & MAINTENANCE	/ RADIO & COMMUNICATIONS			
1954		RADIO COMMUNICATIONS CO., INC.	3,000.00		06/13/19
	ACCOUNT TOTAL		3,000.00	00	3,000.00
685-7798- 1970	446.86-12 REPAIR & MAINTENANCE 12/19 AP 06/04/19 0000000	/ TOWELS ARAMARK	33,90		06/13/19
	SHOP TOWELS				05/12/12
1954	12/19 AP 05/28/19 0000000 SHOP TOWELS	ARAMARK	37.90		06/13/19
	ACCOUNT TOTAL		71.80	⊕ 00	71.80
685-7798- 1954	446.87-08 RENTALS / WORK BY OUT 12/19 AP 05/24/19 0000000 BALER CYLINDER #3051	SIDE AGENCY C & C WELDING & SANDBLASTING	1,280.75		06/13/19
	ACCOUNT TOTAL		1,280.75	.00	1,280.75
	FUND TOTAL		21,324.31	80.27	21,244.04
פוואה בפב ס	AYROLL FUND				
FUND 687 W	ORKERS COMPENSATION FUND				
687-1902- 2012	457.51-02 INSURANCE / WORKERS C 12/19 AP 06/01/19 0000000	REDFERN, MASON, LARSEN & MOORE,	600.00		06/13/19
2012	LGL:W/C D KLATT 12/19 AP 06/01/19 0000000 LGL:W/C D DOUGLAS	05/01/19-05/30/19 REDFERN,MASON,LARSEN & MOORE, 05/01/19-05/16/19	600.00		06/13/19
		00,01,10,00,10,10			
	ACCOUNT TOTAL		1,200.00	.00	1,200.00

#### PREPARED 06/13/2019, 12:04:54 ACCOUNT ACTIVITY LISTING PAGE 54 PROGRAM GM360L ACCOUNTING PERIOD 11/2019

CITY OF CEDAR FALLS \_\_\_\_\_\_ GROUP PO ACCTG ----TRANSACTION----DEBITS CREDITS NBR NBR PER. CD DATE NUMBER DESCRIPTION POST DT ----FUND 687 WORKERS COMPENSATION FUND 1,200.00 1,200.00 .00 FUND TOTAL FUND 688 LTD INSURANCE FUND FUND 689 LIABILITY INSURANCE FUND 689-1902-457.51-05 INSURANCE / LIABILITY INSURANCE 12/19 AP 06/11/19 0000000 SWISHER & COHRT, P.L.C. 38.00 06/13/19 2012 LIAB: MALLAVARAPU 05/01/19-05/03/19 262.50 06/13/19 12/19 AP 05/17/19 0000000 FRIEDEMANN GOLDBERG LLP 1959 4/5/19-4/19/19 LGL:J BALIK 300.50 .00 300.50 ACCOUNT TOTAL 300.50 300.50 .00 FUND TOTAL FUND 724 TRUST & AGENCY 724-0000-487.50-03 TRANSFERS OUT / TRANSFERS - SSMID 12/19 AP 06/05/19 0000000 COMMUNITY MAIN STREET 40,371.42 06/13/19 1959 PROPERTY TAX PAYMENT 40,371.42 .00 40,371.42 ACCOUNT TOTAL 724-0000-487.50-06 TRANSFERS OUT / TRANSFERS-SSMID COLL HILL 06/13/19 12/19 AP 06/05/19 0000000 COLLEGE HILL PARTNERSHIP 6,726.75 1959 PROPERTY TAX PAYMENT . 00 6,726.75 6,726.75 ACCOUNT TOTAL .00 47,098.17 47,098.17 FUND TOTAL FUND 727 GREENWOOD CEMETERY P-CARE FUND 728 FAIRVIEW CEMETERY P-CARE FUND 729 HILLSIDE CEMETERY P-CARE FUND 790 FLOOD LEVY 1,977,761.04 1,616.31 1,976,144.73 GRAND TOTAL